
HIGHER EDUCATIONAL AIDS BOARD BOARD REPORT #17-09

STUDENT AID EXPENDITURES FOR 2015-16



HELPING STUDENTS ACHIEVE THEIR POST SECONDARY EDUCATIONAL GOALS

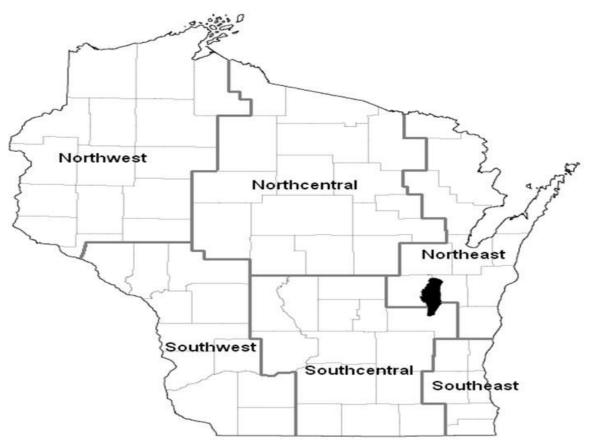
BOARD REPORT # 17-09

INFORMATION
Wednesday, November 09, 2016

State of Wisconsin Higher Educational Aids Board State of Wisconsin Higher Educational Aids Board 11/9/2016

Table of Contents

Map Illustrating Geographic Distribution	n of Financial Aid Dollars	4
Geographic Distribution of HEAB Progr	ram Spending by School	4-5
Financial Aid Programs Total Dollars		6-7
Academic Excellence Scholarship		8-9
Capitation Programs		10
Dental Contract		10
Medical College of Wisconsin		10
Hearing and Visually Handicapped Stu	dent Grant	11-12
Indian Student Assistance Grant		13-14
Minority Teacher Loan		15
Minority Undergraduate Retention Gran	nt	16-19
Nursing Student Loan		20-21
Talent Incentive Program Grant (TIP)		22-24
Teacher Education Loan		25
Teacher of the Visually Impaired Loan		26
Technical Excellence Scholarship		27
Wisconsin Covenant & Foundation Gra	ant	28-30
Wisconsin Grant Private Non-Profit		31-32
Wisconsin Grant Tribal Colleges		33
Wisconsin Grant University of Wiscons	sin System	34
Wisconsin Grant Wisconsin Technical	Colleges	35
Remission of Tuition and Fees for Vete	erans and Dependents	36
Tribal College Payment		37
MN-WI Tuition Reciprocity		37



		Need-Ba	sed Aid			All Aid		
INSTITUTION	Dollars Spent	# of Awards	Average Award	% of Total Spent	Dollars Spent	# of Awards	Average Award	% of Total Spent
Northwest	\$11,513,884	8,057	\$1,429	10.74%	\$14,526,105	11,801	\$1,231	11.14%
Chippewa Valley Technical College 1	\$1,357,044	1,649	\$823	1.27%	\$1,569,420	1,906	\$823	1.20%
Lac Courte Oreilles Ojibwa Community College	\$260,744	226	\$1,154	0.24%	\$260,744	226	\$1,154	0.20%
Northland College	\$436,710	169	\$2,584	0.41%	\$483,710	225	\$2,150	0.37%
UW Eau Claire	\$3,439,516	2,020	\$1,703	3.21%	\$4,840,943	3,801	\$1,274	3.71%
UW River Falls	\$1,492,397	874	\$1,708	1.39%	\$1,922,385	1,385	\$1,388	1.47%
UW Stout	\$2,811,364	1,666	\$1,687	2.62%	\$3,540,106	2,580	\$1,372	2.72%
UW Superior	\$920,836	544	\$1,693	0.86%	\$1,035,524	675	\$1,534	0.79%
Wisconsin Indianhead Technical College ¹	\$795,273	909	\$875	0.74%	\$873,273	1003	\$871	0.67%
Northcentral	\$7,133,853	5,668	\$1,259	6.66%	\$8,502,692	7,335	\$1,159	6.52%
College of the Menominee Nation	\$402,126	358	\$1,123	0.38%	\$405,626	361	\$1,124	0.31%
Mid-State Technical College 1	\$775,312	906	\$856	0.72%	\$855,250	1005	\$851	0.66%
Nicolet Area Technical College 1	\$308,407	353	\$874	0.29%	\$330,533	377	\$877	0.25%
Northcentral Technical College 1	\$1,112,049	1,346	\$826	1.04%	\$1,260,611	1,513	\$833	0.97%
UW Stevens Point	\$4,535,959	2,705	\$1,677	4.23%	\$5,650,672	4,079	\$1,385	4.34%
Northeast	\$15,266,235	10,663	\$1,432	14.24%	\$18,007,740	14,102	\$1,277	13.82%
Bellin College	\$180,905	82	\$2,206	0.17%	\$206,342	128	\$1,612	0.16%
Fox Valley Technical College 12	\$1,638,623	\$1,970	\$832	1.53%	\$1,805,952	2,199	\$821	1.39%
Lakeland College	\$754,891	321	\$2,352	0.70%	\$840,704	423	\$1,987	0.65%
Lakeshore Technical College 1	\$560,644	659	\$851	0.52%	\$603,333	707	\$853	0.46%
Lawrence University	\$499,599	201	\$2,486	0.47%	\$595,619	325	\$1,833	0.46%
Northeast Wisconsin Technical College 1	\$1,688,351	2,012	\$839	1.58%	\$1,883,430	2,251	\$837	1.44%
Saint Norbert College	\$1,890,615	728	\$2,597	1.76%	\$2,309,724	1,252	\$1,845	1.77%
Silver Lake College	\$271,142	118	\$2,298	0.25%	\$334,109	142	\$2,353	0.26%
UW Green Bay	\$2,988,433	1,791	\$1,669	2.79%	\$3,587,366	2,570	\$1,396	2.75%
UW Oshkosh	\$4,793,032	2,781	\$1,723	4.47%	\$5,841,161	4,105	\$1,423	4.48%

		Need-Ba	sed Aid			All	Aid	
INSTITUTION	Dollars Spent	# of Awards	Average Award	% of Total Spent	Dollars Spent	# of Awards	Average Award	% of Total Spent
Southwest	\$7,798,879	5,147	\$1,515	7.28%	\$10,373,308	8,539	\$1,215	7.96%
Southwest Wisconsin Technical College *	\$424,105	479	\$885	0.40%	\$485,607	542	\$896	0.37%
UW La Crosse	\$2,884,563	1,707	\$1,690	2.69%	\$4,267,684	3,584	\$1,191	3.27%
UW Platteville	\$2,468,213	1,467	\$1,682	2.30%	\$3,265,581	2,484	\$1,315	2.51%
Viterbo University	\$1,125,532	461	\$2,442	1.05%	\$1,312,907	699	\$1,878	1.01%
Western Technical College 1	\$896,466	1033	\$868	0.84%	\$1,041,529	1,230	\$847	0.80%
Southcentral	\$18,700,855	12,390	\$1,509	17.45%	\$24,308,148	19,366	\$1,255	18.65%
Beloit College	\$313,535	119	\$2,635	0.29%	\$355,773	172	\$2,068	0.27%
Blackhawk Technical College ¹	\$733,020	888	\$825	0.68%	\$770,454	939	\$821	0.59%
Edgewood College	\$1,709,645	699	\$2,446	1.60%	\$1,934,334	966	\$2,002	1.48%
Madison Area Technical College ¹	\$2,389,391	2,815	\$849	2.23%	\$2,615,483	3,112	\$840	2.01%
Maranatha Baptist University	\$227,131	109	\$2,084	0.21%	\$231,756	114	\$2,033	0.18%
Marian College	\$1,584,494	662	\$2,393	1.48%	\$1,725,557	843	\$2,047	1.32%
Moraine Park Technical College ¹	\$801,597	970	\$826	0.75%	\$860,598	1,027	\$838	0.66%
Ripon College	\$874,817	340	\$2,573	0.82%	\$984,693	473	\$2,082	0.76%
UW Madison	\$5,325,626	3,064	\$1,738	4.97%	\$9,091,433	7,757	\$1,172	6.98%
UW Whitewater	\$4,741,599	2,724	\$1,741	4.42%	\$5,738,067	3,963	\$1,448	4.40%
Southeast	\$40,785,209	25,116	\$1,624	38.05%	\$48,046,667	29,680	\$1,619	36.86%
Alverno College	\$2,263,042	1,046	\$2,164	2.11%	\$2,383,042	1,166	\$2,044	1.83%
Cardinal Stritch University	\$1,082,314	458	\$2,363	1.01%	\$1,129,001	509	\$2,218	0.87%
Carroll University	\$2,253,154	946	\$2,382	2.10%	\$2,644,340	1,433	\$1,845	2.03%
Carthage College	\$1,191,070	461	\$2,584	1.11%	\$1,352,071	652	\$2,074	1.04%
Columbia College of Nursing	\$202,965	85	\$2,388	0.19%	\$206,027	\$90	\$2,289	0.16%
Concordia University Wisconsin	\$1,936,953	781	\$2,480	1.81%	\$2,170,141	1,087	\$1,996	1.66%
Gateway Technical College ¹	\$1,911,149	2,289	\$835	1.78%	\$1,977,527	2,363	\$837	1.52%
Herzing University	\$1,779,544	966	\$1,842	1.66%	\$1,785,919	973	\$1,835	1.37%
Marguette University	\$2,594,089	1,061	\$2,445	2.42%	\$3,106,525	1,657	\$1,875	2.38%
Marguette University School of Dentistry	\$0	0	\$0	0.00%	\$1,672,345	193	\$8,665	1.28%
Medical College of Wisconsin ³	\$0	0	\$0	0.00%	\$1,926,600	**	N/A	1.48%
Milwaukee Area Technical College ¹	\$4,266,347	5,121	\$833	3.98%	\$4,409,102	5,299	\$832	3.38%
Milwaukee Institute of Art and Design	\$648,308	263	\$2,465	0.60%	\$675,746	294	\$2,298	0.52%
Milwaukee School of Engineering	\$2,074,621	824	\$2,518	1.94%	\$2,324,227	1113	\$2,088	1.78%
Mount Mary University	\$1,285,348	569	\$2,259	1.20%	\$1,380,973	665	\$2,077	1.06%
UW Milwaukee	\$12,788,638	7,257	\$1,762	11.93%	\$14,063,891	8,808	\$1,597	10.79%
UW Parkside	\$2,833,728	1,610	\$1,760	2.64%	\$3,034,810	1,837	\$1,652	2.33%
Waukesha County Technical College 1	\$897,433	1069	\$840	0.84%	\$952,499	1,135	\$839	0.73%
Wisconsin Lutheran College	\$776,506	310	\$2,505	0.72%	\$851,881	406	\$2,098	0.65%
Statewide (not divided by campus and or students	\$5,981,210	3,613	\$1,655	5.58%	\$6,553,868	4,306	\$1,522	5.03%
UW Colleges (statewide, not divided by campus)	\$5,981,210	3,613	\$1,655	5.58%	\$6,553,868	4,306	\$1,522	5.03%
Out-of-State and For Profit 4	\$1,800	2	\$900	0.00%	\$22,871	6	\$3,812	0.02%
Northern Illinois University	\$0	0	\$0	0.00%	\$15,630	2	\$7,815	0.01%
Rochester Institute of Technology	\$1,800	2	\$900	0.00%	\$1,800	2	\$900	0.00%
Western Michigan	\$0	0	\$0	0.00%	\$5,441	2	\$2,721	0.00%
TOTAL	\$107,181,925	70,656	\$1,517	100.00%	\$130,341,399	95,135	\$1,370	100.00%

¹ Primary campus location.

John R. Justice Loan Forgiveness Program, MN-WI Tuition Reciprocity, Tribal College Payment and Veteran Tuition Remission totals are not included.

² Includes Aviation Awards.

³ Medical College of Wisconsin Capitation program does not have award counts but only dollars spent.

⁴ Programs: Hearing and Visually Handicapped Student Grant, Indian Student Assistance Grant or Teacher of the Visually Impaired Loan.

2015-2016 FINANCIAL AID PROGRAMS ADMINISTERED BY THE HIGHER EDUCATIONAL AIDS BOARD ¹

PROGRAM	DOLLARS APPROPRIATED	CARRIED FORWARD FROM 2014-15	OTHER	FUNDS AVAILABLE
ACADEMIC EXCELLENCE SCHOLARSHIP	\$3,200,000	\$0	\$0	\$3,200,000
HEARING/VISUALLY HANDICAPPED GRANT	\$122,600	\$0	\$0	\$122,600
INDIAN STUDENT ASSISTANCE GRANT	\$779,700	\$0	\$0	\$779,700
MINORITY TEACHER LOAN 2	\$259,500	\$0	\$0	\$259,500
MINORITY UNDERGRADUATE RETENTION Independent and Tribal Colleges	\$409,500	\$0	\$0	\$409,500
MINORITY UNDERGRADUATE RETENTION Technical Colleges	\$409,500	\$0	\$0	\$409,500
NURSING STUDENT LOAN	\$445,500	\$0	\$0	\$445,500
TALENT INCENTIVE PROGRAM GRANT	\$4,458,800	\$0	\$0	\$4,458,800
TEACHER EDUCATION LOAN ²	\$272,200	\$0	\$0	\$272,200
TEACHER OF THE VISUALLY IMPAIRED	\$99,000	\$0	\$0	\$99,000
TECHNICAL EXCELLENCE SCHOLARSHIP	\$879,800	\$0	\$0	\$879,800
WISCONSIN COVENANT	\$12,720,000	\$0	\$0	\$12,720,000
WISCONSIN FOUNDATION ³	\$4,563,102	\$0	\$0	\$4,563,102
WISCONSIN GRANT Private Non-Profit	\$26,870,300	\$0	\$0	\$26,870,300
WISCONSIN GRANT Tribal Colleges	\$454,200	\$0	\$0	\$454,200
WISCONSIN GRANT UW System	\$58,345,400	\$0	\$0	\$58,345,400
WISCONSIN GRANT Wisconsin Technical Colleges	\$19,297,900	\$0	\$0	\$19,297,900
TOTAL	\$133,587,002	\$0	\$0	\$133,587,002

With the exception of Dental Capitation, John R. Justice Loan Forgiveness Program, Medical College of Wisconsin Capitation, MN-WI Reciprocity, Tribal College Payment and Wisconsin Veterans Remission.

Limited or no new loans issued during 2015-16 due to implementation of Act 55.

³ Privately funded by the non-profit organization, Wisconsin Covenant Foundation, Inc.

2015-2016 FINANCIAL AID PROGRAMS ADMINISTERED BY THE HIGHER EDUCATIONAL AIDS BOARD ¹

PROGRAM	VOUCHERED 2015-16	REFUNDED 2015-16	DOLLARS SPENT	NUMBER OF AWARDS	AVERAGE AWARD
ACADEMIC EXCELLENCE SCHOLARSHIP	\$2,904,311	\$4,783	\$2,899,528	2,572	\$1,127
HEARING/VISUALLY HANDICAPPED GRANT	\$96,055	\$1,890	\$94,165	59	\$1,596
INDIAN STUDENT ASSISTANCE GRANT	\$726,539	\$26,181	\$700,358	760	\$922
MINORITY TEACHER LOAN	\$15,000	\$0	\$15,000	7	\$2,143
MINORITY UNDERGRADUATE RETENTION Independent and Tribal Colleges	\$412,468	\$2,969	\$409,499	277	\$1,478
MINORITY UNDERGRADUATE RETENTION Technical Colleges	\$413,169	\$3,669	\$409,500	569	\$720
NURSING STUDENT LOAN	\$441,401	\$10,167	\$431,234	181	\$2,383
TALENT INCENTIVE PROGRAM GRANT ^{2, 3}	\$3,666,496	\$62,965	\$3,584,576	3,280	\$1,093
TEACHER EDUCATION LOAN	\$0	\$0	\$0	0	\$0
TEACHER OF THE VISUALLY IMPAIRED ³	\$105,601	\$10,000	\$96,601	16	\$6,038
TECHNICAL EXCELLENCE SCHOLARSHIP	\$534,161	\$21,041	\$513,120	483	\$1,062
WISCONSIN COVENANT ²	\$11,672,359	\$156,890	\$11,515,345	17,207	\$669
WISCONSIN FOUNDATION 24	\$4,594,126	\$54,467	\$4,539,721	4009	\$1,132
WISCONSIN GRANT ³ Private Non-Profit	\$26,881,662	\$439,677	\$26,463,518	10,637	\$2,488
WISCONSIN GRANT ² Tribal Colleges	\$482,178	\$47,340	\$434,986	332	\$1,310
WISCONSIN GRANT ³ UW System	\$56,574,158	\$877,014	\$55,694,673	31,751	\$1,754
WISCONSIN GRANT Wisconsin Technical Colleges	\$20,412,912	\$1,453,496	\$18,959,416	22,810	\$831
TOTAL	\$129,932,595	\$3,172,549	\$126,761,240	94,950	\$1,335

With the exception of Dental Capitation, John R. Justice Loan Forgiveness Program, Medical College of Wisconsin Capitation, MN-WI Reciprocity, Tribal College Payment and Wisconsin Veterans Remission.

Variance due to prior year refunds identified after books closed (TIP \$94; WI-COVENANT \$124; WI-FOUNDATION \$62; WG-TC \$148)

³ Variance due to journal entry errors identified after books closed (TIP \$18,861; TVI \$1,000; WG-PNP \$19,049; WG-UW \$2,471)

⁴ Privately funded by the non-profit organization, Wisconsin Covenant Foundation, Inc.

2015-2016 ACADEMIC EXCELLENCE SCHOLARSHIP

INSTITUTION	DOLLARS SPENT	NUMBER OF AWARDS	AVERAGE AWARD	% OF TOTAL DOLLARS SPENT
ALVERNO COLLEGE	\$14,625	13	\$1,125	0.50%
BELLIN COLLEGE	\$2,812	3	\$937	0.10%
BELOIT COLLEGE	\$4,500	4	\$1,125	0.16%
CARDINAL STRITCH UNIVERSITY	\$8,437	8	\$1,055	0.29%
CARROLL UNIVERSITY	\$54,562	49	\$1,114	1.88%
CARTHAGE COLLEGE	\$18,001	17	\$1,059	0.62%
CHIPPEWA VALLEY TECHINCAL COLLEGE	\$5,625	6	\$938	0.19%
CONCORDIA UNIVERSITY	\$27,563	25	\$1,103	0.95%
EDGEWOOD COLLEGE	\$14,626	14	\$1,045	0.50%
FOX VALLEY TECHNICAL COLLEGE	\$2,250	2	\$1,125	0.08%
GATEWAY TECHNICAL COLLEGE	\$1,689	3	\$563	0.06%
LAKELAND COLLEGE	\$2,813	3	\$938	0.10%
LAKESHORE TECHNICAL COLLEGE	\$1,125	1	\$1,125	0.04%
LAWRENCE UNIVERSITY	\$30,187	27	\$1,118	1.04%
MADISON AREA TECHNICAL COLLEGE	\$7,313	7	\$1,045	0.25%
MARANATHA BABTIST UNIVERSITY	\$3,375	3	\$1,125	0.12%
MARIAN UNIVERSITY	\$5,625	5	\$1,125	0.19%
MARQUETTE UNIVERSITY	\$127,686	116	\$1,101	4.40%
MILWAUKEE AREA TECHNICAL COLLEGE	\$3,375	4	\$844	0.12%
MILWAUKEE INSTITUTE OF ART AND DESIGN	\$5,063	5	\$1,013	0.17%
MILWAUKEE SCHOOL OF ENGINEERING	\$62,250	56	\$1,112	2.15%
MORAINE PARK TECHNICAL COLLEGE	\$3,375	3	\$1,125	0.12%
MT MARY UNIVERSITY	\$14,625	13	\$1,125	0.50%
NICOLET TECHNICAL COLLEGE	\$1,125	2	\$563	0.04%
NORTHCENTRAL TECHNICAL COLLEGE	\$3,937	4	\$984	0.14%
NORTHEAST WISCONSIN TECHNICAL COLLEGE	\$1,687	2	\$844	0.06%
NORTHLAND COLLEGE	\$10,125	9	\$1,125	0.35%
RIPON COLLEGE	\$27,001	25	\$1,080	0.93%
ST NORBERT COLLEGE	\$70,596	65	\$1,086	2.43%
SILVER LAKE	\$1,687	2	\$844	0.06%
UW COLLEGES	\$16,319	28	\$583	0.56%
UW EAU CLAIRE	\$149,627	136	\$1,100	5.16%
UW GREEN BAY	\$47,251	41	\$1,152	1.63%
UW LA CROSSE	\$209,254	190	\$1,101	7.22%
UW MADISON	\$1,405,601	1,194	\$1,177	48.48%
UW MILWAUKEE	\$80,438	71	\$1,133	2.77%
UW OSHKOSH	\$61,875	57	\$1,086	2.13%
UW PARKSIDE	\$12,937	12	\$1,078	0.45%
UW PLATTEVILLE	\$86,627	83	\$1,044	2.99%
UW RIVER FALLS	\$37,688	32	\$1,178	1.30%

2015-2016 ACADEMIC EXCELLENCE SCHOLARSHIP

(cont.)

UW STEVENS POINT	\$74,251	69	\$1,076	2.56%
UW STOUT	\$46,687	42	\$1,112	1.61%
UW SUPERIOR	\$16,313	15	\$1,088	0.56%
UW WHITEWATER	\$61,875	56	\$1,105	2.13%
VITERBO UNIVERSITY	\$25,875	23	\$1,125	0.89%
WAUKESHA TECHNICAL	\$1,125	1	\$1,125	0.04%
WESTERN TECHNICAL	\$2,812	3	\$937	0.10%
WISCONSIN INDIANHEAD TECHNICAL	\$2,813	3	\$938	0.10%
WISCONSIN LUTHERAN	\$22,500	20	\$1,125	0.78%
TOTAL	2,899,528	2,572	\$1,127	100%

Students Year in School by Sector

YEAR IN SCHOOL	UW SYSTEM	INDEPENDENT	WTC SYSTEM	% AWARDED
FRESHMEN	585	140	17	28.85%
SOPHOMORES	532	131	13	26.28%
JUNIORS	531	130	6	25.93%
SENIORS	378	104	5	18.93%
TOTAL	2,026	505	41	100.00%

Spent by Sector

SECTOR	DOLLARS SPENT	NUMBER OF AWARDS	AVERAGE AWARD	% OF TOTAL DOLLARS SPENT
INDEPENDENT	\$554,534	505	\$1,098	19.12%
UW SYSTEM	\$2,306,743	2,026	\$1,139	79.56%
WTC SYSTEM	\$38,251	41	\$933	1.32%
TOTAL	\$2,899,528	2,572	\$1,127	100.00%

NOTE: AES funds are matched by the participating institution.

2015-2016 CAPITATION PROGRAMS

Dental Contract

Total Spent: \$1,672,345 **Number of Students**: 193

Medical College of Wisconsin Capitation

Total Spent: \$1,926,600 Number of Students: 843

2015-2016 HEARING & VISUALLY HANDICAPPED STUDENT GRANT

INSTITUTION	DOLLARS SPENT	NUMBER OF AWARDS	AVERAGE AWARD	% OF TOTAL DOLLARS SPENT
ALVERNO COLLEGE	\$1,800	2	\$900	1.91%
CHIPPEWA VALLEY TECHINCAL COLLEGE	\$3,600	2	\$1,800	3.82%
CONCORDIA UNIVERSITY	\$1,800	1	\$1,800	1.91%
EDGEWOOD COLLEGE	\$3,600	2	\$1,800	3.82%
HERZING UNIVERSITY	\$1,800	1	\$1,800	1.91%
LAKELAND UNIVERSITY	\$1,800	1	\$1,800	1.91%
MARQUETTE UNIVERSITY	\$1,800	1	\$1,800	1.91%
MID-STATE TECHNICAL COLLEGE	\$6,300	4	\$1,575	6.69%
MADISON AREA TECHNICAL COLLEGE	\$2,700	2	\$1,350	2.87%
MORAINE PARK TECHNICAL COLLEGE	\$1,800	1	\$1,800	1.91%
NORTH CENTRAL TECHNICAL COLLEGE	\$1,800	1	\$1,800	1.91%
ROCHESTER INSTITUTE OF TECHNOLOGY	\$1,800	2	\$900	1.91%
ST NORBERT COLLEGE	\$1,800	1	\$1,800	1.91%
UW COLLEGES	\$4,396	3	\$1,465	4.67%
UW EAU CLAIRE	\$2,700	2	\$1,350	2.87%
UW GREEN BAY	\$900	1	\$900	0.96%
UW LA CROSSE	\$3,510	2	\$1,755	3.73%
UW MADISON	\$6,159	4	\$1,540	6.54%
UW MILWAUKEE	\$11,700	7	\$1,671	12.42%
UW OSHKOSH	\$3,600	2	\$1,800	3.82%
UW PARKSIDE	\$900	1	\$900	0.96%
UW PLATTEVILLE	\$1,800	1	\$1,800	1.91%
UW STOUT	\$3,600	2	\$1,800	3.82%
UW WHITEWATER	\$12,600	7	\$1,800	13.38%
WAUKESHA COUNTY TECHNICAL COLLEGE	\$4,500	3	\$1,500	4.78%
WESTERN TECHNICAL COLLEGE	\$3,600	2	\$1,800	3.82%
WISCONSIN INDIANHEAD TECHNICAL COLLEGE	\$1,800	1	\$1,800	1.91%
TOTAL	\$94,165	59	\$1,596	100.00%

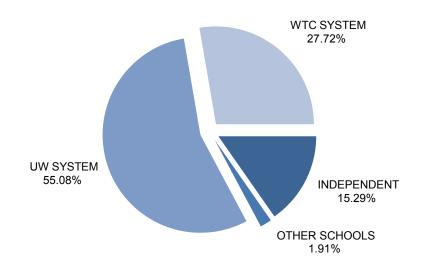
2015-2016 HEARING & VISUALLY HANDICAPPED STUDENT GRANT

(cont)

Spent by Year in School

YEAR IN SCHOOL	DOLLARS SPENT	NUMBER OF AWARDS	AVERAGE AWARD	% OF TOTAL DOLLARS SPENT
FRESHMEN	\$30,510	18	\$1,695	32.40%
SOPHOMORES	\$26,896	17	\$1,582	28.56%
JUNIORS	\$14,400	8	\$1,800	15.29%
SENIORS	\$13,359	8	\$1,670	14.19%
5TH YEAR	\$9,000	8	\$1,125	9.56%
TOTAL	\$94,165	59	\$1,596	100.00%

Spent by Sector



SECTOR	DOLLARS SPENT	NUMBER OF AWARDS	AVERAGE AWARD	% OF TOTAL DOLLARS SPENT
INDEPENDENT	\$14,400	9	\$1,600	15.29%
OTHER SCHOOLS	\$1,800	2	\$900	1.91%
UW SYSTEM	\$51,865	32	\$1,621	55.08%
WTC SYSTEM	\$26,100	16	\$1,631	27.72%
TOTAL	\$94,165	59	\$1,596	100.00%

2015-2016 INDIAN STUDENT ASSISTANCE GRANT

INSTITUTION	DOLLARS SPENT	NUMBER OF AWARDS	AVERAGE AWARD	% OF TOTAL DOLLARS SPENT
ALVERNO COLLEGE	\$5,500	5	\$1,100	0.79%
BELLIN COLLEGE	\$1,650	2	\$825	0.24%
CARROLL UNIVERSITY	\$1,100	1	\$1,100	0.16%
CHIPPEWA VALLEY TECHNICAL COLLEGE	\$19,800	20	\$990	2.83%
COLLEGE OF THE MENOMINEE NATION	\$100,950	119	\$848	14.41%
CONCORDIA UNIVERSITY	\$26,675	28	\$953	3.81%
EDGEWOOD COLLEGE	\$1,100	1	\$1,100	0.16%
FOX VALLEY TECHNICAL COLLEGE	\$17,600	17	\$1,035	2.51%
GATEWAY TECHNICAL COLLEGE	\$4,400	4	\$1,100	0.63%
LAKELAND COLLEGE	\$15,400	16	\$963	2.20%
LAKESHORE TECHNICAL COLLEGE	\$3,850	4	\$963	0.55%
LAC COURTE OREILLES	\$54,450	68	\$801	7.77%
LAWRENCE UNIVERSITY	\$1,100	1	\$1,100	0.16%
MADISON AREA TECHNICAL COLLEGE	\$26,400	30	\$880	3.77%
MARIAN UNIVERSITY	\$2,200	2	\$1,100	0.31%
MARQUETTE UNIVERSITY	\$4,950	5	\$990	0.71%
MID-STATE TECHNICAL COLLEGE	\$5,500	6	\$917	0.79%
MILWAUKEE AREA TECHNICAL COLLEGE	\$4,950	9	\$550	0.71%
MILWAUKE SCHOOL OF ENGINEERING	\$1,100	1	\$1,100	0.16%
MORAINE PARK TECHNICAL COLLEGE	\$1,100	1	\$1,100	0.16%
NICOLET TECHNICAL COLLEGE	\$21,725	24	\$905	3.10%
NORTHCENTRAL TECHNICAL COLLEGE	\$8,800	10	\$880	1.26%
NORTHEAST WISCONSIN TECHNICAL COLLEGE	\$74,817	83	\$901	10.68%
NORTHLAND COLLEGE	\$550	1	\$550	0.08%
ST NORBERT'S COLLEGE	\$3,850	4	\$963	0.55%
SOUTHWEST WISCONSIN TECHNICAL COLLEGE	\$1,100	1	\$1,100	0.16%
UW COLLEGES	\$17,457	19	\$919	2.49%
UW EAU CLAIRE	\$9,900	10	\$990	1.41%
UW GREEN BAY	\$53,448	57	\$938	7.63%
UW LA CROSSE	\$8,250	8	\$1,031	1.18%
UW MADISON	\$24,750	24	\$1,031	3.53%
UW MILWAUKEE	\$50,050	50	\$1,001	7.15%
UW OSHKOSH	\$25,154	25	\$1,006	3.59%
UW PLATTEVILLE	\$2,200	2	\$1,100	0.31%
UW RIVER FALLS	\$2,200	2	\$1,100	0.31%
UW STEVENS POINT	\$24,200	26	\$931	3.46%
UW STOUT	\$6,050	7	\$864	0.86%
UW SUPERIOR	\$16,857	17	\$992	2.41%
UW WHITEWATER	\$8,250	8	\$1,031	1.18%
VITERBO UNIVERSITY	\$4,400	4	\$1,100	0.63%

2015-2016 INDIAN STUDENT ASSISTANCE GRANT

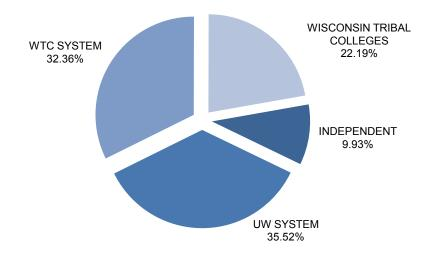
(cont.)

INSTITUTION	DOLLARS SPENT	NUMBER OF AWARDS	AVERAGE AWARD	% OF TOTAL DOLLARS SPENT
WESTERN TECHNICAL COLLEGE	\$22,000	22	\$1,000	3.14%
WISCONSIN INDIANHEAD TECHNICAL COLLEGE	\$14,575	16	\$911	2.08%
TOTAL	\$700,358	760	\$922	100.00%

Top Five

INSTITUTION	DOLLARS SPENT	NUMBER OF AWARDS	AVERAGE AWARD	% OF TOTAL DOLLARS SPENT
COLLEGE OF THE MENOMINEE NATION	\$100,950	119	\$848	14.41%
NORTHEAST WISCONSIN TECHNICAL COLLEGE	\$74,817	83	\$901	10.68%
LAC COURTE OREILLES	\$54,450	68	\$801	7.77%
UW GREEN BAY	\$53,448	57	\$938	7.63%
UW MILWAUKEE	\$50,050	50	\$1,001	7.15%

Spent by Sector



SECTOR	DOLLARS SPENT	NUMBER OF AWARDS	AVERAGE AWARD	% OF TOTAL DOLLARS SPENT
INDEPENDENT	\$69,575	71	\$980	9.93%
UW SYSTEM	\$248,766	255	\$976	35.52%
WTC SYSTEM	\$226,617	247	\$917	32.36%
WISCONSIN TRIBAL COLLEGES	\$155,400	187	\$831	22.19%
TOTAL	\$700,358	760	\$922	100.00%

2015-2016 MINORITY TEACHER LOAN

Note: Small number of loans issued during 2015-16 due to implementation of Act 55.

INSTITUTION	DOLLARS SPENT	NUMBER OF AWARDS	AVERAGE AWARD	% OF TOTAL DOLLARS SPENT
ALVERNO COLLEGE	\$5,000	3	\$1,667	33.33%
MARQUETTE UNIVERSITY	\$5,000	2	\$2,500	33.33%
UW OSHKOSH	\$5,000	2	\$2,500	33.33%
TOTAL	\$15,000	7	\$2,143	100.00%

Spent by Sector

SECTOR	DOLLARS SPENT	NUMBER OF AWARDS	AVERAGE AWARD	% OF TOTAL DOLLARS SPENT
INDEPENDENT COLLEGES/UNIVERSITIES	\$10,000	5	\$2,000	66.67%
UW SYSTEM	\$5,000	2	\$2,500	33.33%
TOTAL	\$15,000	7	\$2,143	100.00%

Status of Recipients

SUMMARY	Number of Recipients	Percentage of Recipients
Open Accounts	331	89.95%
Closed Accounts	37	10.05%
TOTAL ACCOUNTS:	368	100%

ENROLLMENT	Number of Recipients	Percentage of Recipients
1st Loan in 2015-16	5	71.43%
Additional Loan in 2015-16	2	28.57%
TOTAL ENROLLED:	7	100.00%

OPEN ACCOUNTS	Number of Recipients	Percentage of Recipients
Enrolled	59	17.82%
Forgiveness Grace Period	53	16.01%
Repayment	126	38.07%
Deferment	12	3.63%
Bankruptcy	2	0.60%
At DOR for Collection	79	23.87%
TOTAL OPEN ACCOUNTS:	331	100%

CLOSED ACCOUNTS	Number of Recipients	Percentage of Recipients
Forgiven in Full	17	45.95%
Paid in Full	6	16.22%
Part Forgiven and Part Paid	4	10.81%
DOR Reported Debt as Satisfied	8	21.62%
Written Off	2	5.41%
TOTAL CLOSED ACCOUNTS:	37	100%

 ${\bf INDEPENDENT\ COLLEGES\ /\ UNIVERSITIES\ AND\ TRIBAL\ COLLEGES}$

INSTITUTION	DOLLARS SPENT	NUMBER OF AWARDS	AVERAGE AWARD	% OF TOTAL DOLLARS SPENT
ALVERNO COLLEGE	\$47,600	31	\$1,535	11.62%
BELOIT COLLEGE	\$3,200	2	\$1,600	0.78%
CARDINAL STRITCH UNIVERSITY	\$62,160	35	\$1,776	15.18%
CARROLL UNIVERSITY	\$15,180	17	\$893	3.71%
CARTHAGE COLLEGE	\$2,685	2	\$1,343	0.66%
COLLEGE OF THE MENOMINEE NATION	\$9,600	13	\$738	2.34%
COLUMBIA COLLEGE OF NURSING	\$1,340	3	\$447	0.33%
CONCORDIA UNIVERSITY	\$41,715	20	\$2,086	10.19%
EDGEWOOD COLLEGE	\$17,860	8	\$2,233	4.36%
HERZING UNIVERSITY	\$10,945	5	\$2,189	2.67%
LAC COURTE OREILLES	\$20,134	15	\$1,342	4.92%
LAKELAND COLLEGE	\$15,590	9	\$1,732	3.81%
LAWRENCE UNIVERSITY	\$2,790	3	\$930	0.68%
MARANATHA BAPTIST UNIVERSITY	\$1,035	2	\$518	0.25%
MARIAN UNIVERSITY	\$20,240	14	\$1,446	4.94%
MARQUETTE UNIVERSITY	\$50,180	30	\$1,673	12.25%
MILWAUKEE INSTITUTE OF ART AND DESIGN	\$11,460	11	\$1,042	2.80%
MILWAUKEE SCHOOL OF ENGINEERING	\$14,455	10	\$1,446	3.53%
MT MARY UNIVERSITY	\$31,905	22	\$1,450	7.79%
NORTHLAND COLLEGE	\$1,650	1	\$1,650	0.40%
RIPON COLLEGE	\$1,755	2	\$878	0.43%
ST NORBERT COLLEGE	\$11,255	5	\$2,251	2.75%
SILVER LAKE COLLEGE	\$3,305	4	\$826	0.81%
VITERBO UNIVERSITY	\$5,160	3	\$1,720	1.26%
WISCONSIN LUTHERAN COLLEGE	\$6,300	10	\$630	1.54%
TOTAL	\$409,499	277	\$1,478	100.00%

Spent by Sector

SECTOR	DOLLARS SPENT	NUMBER OF AWARDS	AVERAGE AWARD	% OF TOTAL DOLLARS SPENT
INDEPENDENT COLLEGES AND UNIVERSITIES	\$379,765	249	\$1,525	92.74%
TRIBAL COLLEGES	\$29,734	28	\$1,062	7.26%
TOTAL	\$409,499	277	\$1,478	100.00%

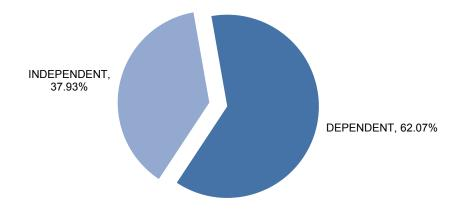
Spent by Year in School

YEAR IN SCHOOL	DOLLARS SPENT	NUMBER OF AWARDS	AVERAGE AWARD	% OF TOTAL DOLLARS SPENT
SOPHOMORES	\$154,519	110	\$1,405	37.73%
JUNIORS	\$110,972	74	\$1,500	27.10%
SENIORS	\$122,058	77	\$1,585	29.81%
5TH YEAR STUDENTS	\$21,950	16	\$1,372	5.36%
TOTAL	\$409,499	277	\$1,478	100.00%

 $\begin{tabular}{ll} \textbf{INDEPENDENT COLLEGES} & / \textbf{UNIVERSITIES AND TRIBAL COLLEGES} \\ & (\texttt{cont.}) \end{tabular}$

Spent by Ethnicity

ETHNICITY	DOLLARS SPENT	NUMBER OF AWARDS	AVERAGE AWARD	% OF TOTAL DOLLARS SPENT
AFRICAN-AMERICAN	\$208,124	134	\$1,553	50.82%
AMERICAN INDIAN	\$41,894	39	\$1,074	10.23%
ASIAN-AMERICAN	\$17,700	13	\$1,362	4.32%
HISPANIC	\$141,781	91	\$1,558	34.62%
TOTAL	\$409,499	277	\$1,478	100.00%



WISCONSIN TECHNICAL COLLEGE SYSTEM

INSTITUTION	DOLLARS SPENT	NUMBER OF AWARDS	AVERAGE AWARD	% OF TOTAL DOLLARS SPENT
BLACKHAWK TECHNICAL COLLEGE	\$7,160	28	\$255.71	1.75%
CHIPPEWA VALLEY TECHNICAL COLLEGE	\$19,230	22	\$874	4.70%
FOX VALLEY TECHNICAL COLLEGE	\$20,035	25	\$801	4.89%
GATEWAY TECHNICAL COLLEGE	\$31,135	74	\$421	7.60%
LAKSHORE TECHNICAL COLLEGE	\$5,470	11	\$497	1.34%
MADISON AREA TECHNICAL COLLEGE	\$22,205	35	\$634	5.42%
MID-STATE TECHNICAL COLLEGE	\$2,895	5	\$579	0.71%
MILWAUKEE AREA TECHNICAL COLLEGE	\$229,290	267	\$859	55.99%
MORAINE PARK TECHNICAL COLLEGE	\$2,895	6	\$483	0.71%
NICOLET AREA TECHNICAL COLLEGE	\$2,655	5	\$531	0.65%
NORTHCENTRAL TECHNICAL COLLEGE	\$6,760	17	\$398	1.65%
NORTHEAST TECHNICAL COLLEGE	\$19,950	20	\$998	4.87%
SOUTHWEST WISCONSIN TECHNICAL COLLEGE	\$1,450	1	\$1,450	0.35%
WAUKESHA COUNTY TECHNICAL COLLEGE	\$25,340	40	\$634	6.19%
WESTERN TECHNICAL COLLEGE	\$11,100	11	\$1,009	2.71%
WISCONSIN INDIANHEAD TECHNICAL COLLEGE	\$1,930	2	\$965	0.47%
TOTAL	\$409,500	569	\$720	100.00%

Spent by Year in School

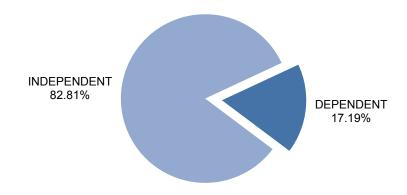
YEAR IN SCHOOL	DOLLARS SPENT	NUMBER OF AWARDS	AVERAGE AWARD	% OF TOTAL DOLLARS SPENT
SOPHOMORES	\$346,166	457	\$757	84.53%
JUNIORS	\$40,479	70	\$578	9.88%
SENIORS	\$19,355	35	\$553	4.73%
5TH YEAR STUDENTS	\$3,500	7	\$500	0.85%
TOTAL	\$409,500	569	\$720	100.00%

WISCONSIN TECHNICAL COLLEGE SYSTEM

(cont.)

Spent by Ethnicity

YEAR IN SCHOOL	DOLLARS SPENT	NUMBER OF AWARDS	AVERAGE AWARD	% OF TOTAL DOLLARS SPENT
AFRICAN-AMERICAN	\$217,561	301	\$723	53.13%
AMERICAN INDIAN	\$26,002	38	\$684	6.35%
ASIAN-AMERICAN	\$77,978	97	\$804	19.04%
HISPANIC	\$87,959	133	\$661	21.48%
TOTAL	\$409,500	569	\$720	100.00%



STATUS	DOLLARS SPENT	NUMBER OF AWARDS	AVERAGE AWARD	% OF TOTAL DOLLARS SPENT
DEPENDENT	\$70,374	90	\$782	17.19%
INDEPENDENT	\$339,126	479	\$708	82.81%
TOTAL	\$409,500	569	\$720	100.00%

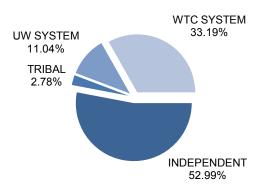
2015-2016 NURSING STUDENT LOAN

INSTITUTION	DOLLARS SPENT	NUMBER OF AWARDS	AVERAGE AWARD	% OF TOTAL DOLLARS SPENT
ALVERNO COLLEGE	\$12,500	6	\$2,083	2.90%
BELLIN COLLEGE	\$18,000	7	\$2,571	4.17%
BLACKHAWK TECHNICAL COLLEGE	\$6,000	6	\$1,000	1.39%
CARDINAL STRITCH UNIVERSITY	\$9,000	4	\$2,250	2.09%
CARROLL UNIVERSITY	\$12,000	4	\$3,000	2.78%
CHIPPEWA VALLEY TECHNICAL COLLEGE	\$6,000	2	\$3,000	1.39%
COLLEGE OF MENOMINEE NATION	\$12,000	4	\$3,000	2.78%
COLUMBIA COLLEGE OF NURSING	\$39,000	15	\$2,600	9.04%
CONCORDIA UNIVERSITY	\$12,000	4	\$3,000	2.78%
EDGEWOOD COLLEGE	\$12,000	4	\$3,000	2.78%
FOX VALLEY TECHNICAL COLLEGE	\$12,000	6	\$2,000	2.78%
HERZING UNIVERSITY	\$12,000	4	\$3,000	2.78%
LAKESHORE TECHNICAL COLLEGE	\$6,000	3	\$2,000	1.39%
MADISON AREA TECHNICAL COLLEGE	\$11,000	5	\$2,200	2.55%
MARANATHA BAPTIST UNIVERSITY	\$3,000	1	\$3,000	0.70%
MARIAN UNIVERSITY	\$36,000	12	\$3,000	8.35%
MARQUETTE UNIVERSITY	\$15,000	10	\$1,500	3.48%
MID-STATE TECHNICAL COLLEGE	\$12,000	6	\$2,000	2.78%
MILWAUKEE AREA TECHNICAL COLLEGE	\$5,884	2	\$2,942	1.36%
MILWAUKEE SCHOOL OF ENGINEERING	\$21,000	8	\$2,625	4.87%
MORAINE PARK TECHNICAL COLLEGE	\$5,000	2	\$2,500	1.16%
NICOLET TECHNICAL COLLEGE	\$9,000	5	\$1,800	2.09%
NORTHCENTRAL TECHNICAL COLLEGE	\$9,000	4	\$2,250	2.09%
NORTHEAST WISCONSIN TECHNICAL COLLEGE	\$13,250	5	\$2,650	3.07%
ST NORBERT COLLEGE	\$9,000	4	\$2,250	2.09%
SOUTHWEST WISCONSIN TECHNICAL COLLEGE	\$15,000	5	\$3,000	3.48%
UW GREEN BAY	\$6,000	3	\$2,000	1.39%
UW MILWAUKEE	\$7,100	3	\$2,367	1.65%
UW OSHKOSH	\$19,500	7	\$2,786	4.52%
UW PARKSIDE	\$15,000	5	\$3,000	3.48%
VITERBO UNIVERSITY	\$12,000	4	\$3,000	2.78%
WAUKESHA COUNTY TECHNICAL COLLEGE	\$12,000	10	\$1,200	2.78%
WESTERN TECHNICAL COLLEGE	\$12,000	6	\$2,000	2.78%
WISCONSIN LUTERNAN COLLEGE	\$6,000	2	\$3,000	1.39%
WISCONSIN INDIANHEAD TECHNICAL COLLEGE	\$9,000	3	\$3,000	2.09%
TOTAL	\$431,234	181	\$2,383	100.00%

2015-2016 NURSING STUDENT LOAN

(cont.)

Spent by Sector



SECTOR	DOLLARS SPENT	NUMBER OF AWARDS	AVERAGE AWARD	% OF TOTAL DOLLARS SPENT
INDEPENDENT	\$228,500	89	\$2,567	52.99%
TRIBAL	\$12,000	4	\$3,000	2.78%
UW SYSTEM	\$47,600	18	\$2,644	11.04%
WTC SYSTEM	\$143,134	70	\$2,045	33.19%
TOTAL	\$431,234	181	\$2,383	100.00%

Status of Recipients

SUMMARY	Number of Recipients	Percentage of Recipients
Open Accounts	758	79.87%
Closed Accounts	191	20.13%
TOTAL ACCOUNTS:	949	100.00%

OPEN ACCOUNTS	Number of Recipients	Percentage of Recipients
Enrolled	178	23.48%
Forgiveness Grace Period	135	17.81%
Repayment	313	41.29%
Deferment	8	1.06%
Bankruptcy	13	1.72%
At DOR for Collection	111	14.64%
TOTAL OPEN ACCOUNTS:	758	100.00%

CLOSED ACCOUNTS	Number of Recipients	Percentage of Recipients
Paid in Full	122	63.87%
Closed at DOR	60	31.41%
DOR Write Off	9	4.71%
TOTAL CLOSED ACCOUNTS:	191	100.00%

2015-2016 TALENT INCENTIVE PROGRAM (TIP)

INSTITUTION	DOLLARS SPENT	NUMBER OF AWARDS	AVERAGE AWARD	% OF TOTAL DOLLARS SPENT
ALVERNO COLLEGE	\$86,406	79	\$1,094	2.41%
BELLIN COLLEGE	\$2,500	2	\$1,250	0.07%
BELOIT COLLEGE	\$6,475	6	\$1,079	0.18%
BLACKHAWK TECHNICAL COLLEGE	\$15,775	19	\$830	0.44%
CARDINAL STRITCH UNIVERSITY	\$8,100	7	\$1,157	0.23%
CARROLL UNIVERSITY	\$81,125	77	\$1,054	2.26%
CARTHAGE COLLEGE	\$11,350	10	\$1,135	0.32%
CHIPPEWA VALLEY TECHNICAL COLLEGE	\$73,875	66	\$1,119	2.06%
COLLEGE OF MENOMINEE NATION	\$8,125	9	\$903	0.23%
COLUMBIA COLLEGE OF NURSING	\$1,250	1	\$1,250	0.03%
CONCORDIA UNIVERSITY	\$19,750	19	\$1,039	0.55%
EDGEWOOD COLLEGE	\$33,654	32	\$1,052	0.94%
FOX VALLEY TECHNICAL COLLEGE	\$54,413	55	\$989	1.52%
GATEWAY TECHNICAL COLLEGE	\$58,700	55	\$1,067	1.64%
HERZING UNIVERSITY	\$7,425	6	\$1,238	0.21%
LAC COURTE OREILLES	\$22,625	24	\$943	0.63%
LAKELAND COLLEGE	\$18,950	18	\$1,053	0.53%
LAKESHORE TECHNICAL COLLEGE	\$17,375	15	\$1,158	0.48%
LAWRENCE UNIVERSITY	\$29,942	26	\$1,152	0.84%
MADISON AREA TECHNICAL COLLEGE	\$61,225	63	\$972	1.71%
MARANATHA BAPTIST UNIVERSITY	\$7,187	6	\$1,198	0.20%
MARIAN UNIVERSITY	\$54,975	52	\$1,057	1.53%
MARQUETTE UNIVERSITY	\$145,700	123	\$1,185	4.06%
MID-STATE TECHNICAL COLLEGE	\$36,600	38	\$963	1.02%
MILWAUKEE AREA TECHNICAL COLLEGE	\$164,345	155	\$1,060	4.58%
MILWAUKEE INSTITUTE OF ART AND DESIGN	\$21,050	18	\$1,169	0.59%
MILWAUKEE SCHOOL OF ENGINEERING	\$42,053	38	\$1,107	1.17%
MORAINE PARK TECHNICAL COLLEGE	\$20,650	20	\$1,033	0.58%
MT MARY UNIVERSITY	\$96,263	88	\$1,094	2.69%
NICOLET TECHNICAL COLLEGE	\$17,500	16	\$1,094	0.49%
NORTHCENTRAL TECHNICAL COLLEGE	\$40,125	38	\$1,056	1.12%
NORTHEAST WISCONSIN TECHNICAL COLLEGE	\$60,400	60	\$1,007	1.68%
NORTHLAND COLLEGE	\$7,775	7	\$1,111	0.22%
RIPON COLLEGE	\$35,125	30	\$1,171	0.98%
ST NORBERT COLLEGE	\$40,578	36	\$1,127	1.13%
SILVER LAKE COLLEGE	\$13,450	12	\$1,121	0.38%
SOUTHWEST TECHNICAL COLLEGE	\$20,650	23	\$898	0.58%
UW COLLEGES	\$78,213	78	\$1,003	2.18%
UW EAU CLAIRE	\$140,250	120	\$1,169	3.91%
UW GREEN BAY	\$86,650	75	\$1,155	2.42%

2015-2016 TALENT INCENTIVE PROGRAM (TIP)

(cont.)

INSTITUTION	DOLLARS SPENT	NUMBER OF AWARDS	AVERAGE AWARD	% OF TOTAL DOLLARS SPENT
UW LA CROSSE	\$155,425	131	\$1,186	4.34%
UW MADISON	\$207,046	179	\$1,157	5.78%
UW MILWAUKEE	\$384,198	347	\$1,107	10.72%
UW OSHKOSH	\$132,383	119	\$1,112	3.69%
UW PARKSIDE	\$148,750	145	\$1,026	4.15%
UW PLATTEVILLE	\$66,475	63	\$1,055	1.85%
UW RIVER FALLS	\$56,725	49	\$1,158	1.58%
UW STEVENS POINT	\$203,170	191	\$1,064	5.67%
UW STOUT	\$115,093	97	\$1,187	3.21%
UW SUPERIOR	\$33,000	33	\$1,000	0.92%
UW WHITEWATER	\$154,832	140	\$1,106	4.32%
VITERBO COLLEGE	\$31,875	25	\$1,275	0.89%
WAUKESHA COUNTY TECHNICAL COLLEGE	\$2,875	3	\$958	0.08%
WESTERN TECHNICAL COLLEGE	\$42,750	38	\$1,125	1.19%
WISCONSIN INDIANHEAD TECHNICAL COLLEGE	\$84,400	84	\$1,005	2.35%
WISCONSIN LUTHERAN COLLEGE	\$17,000	14	\$1,214	0.47%
TOTAL	3,584,576	3,280	\$1,093	100.00%

Spent by Year in School

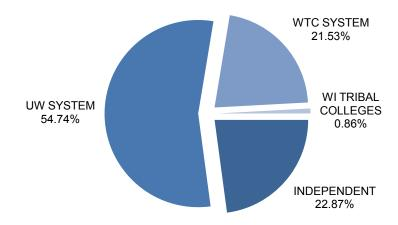
INSTITUTION	DOLLARS SPENT	NUMBER OF AWARDS	AVERAGE AWARD	% OF TOTAL DOLLARS SPENT
FRESHMAN	\$1,126,053	1,135	\$992	31.41%
SOPHOMORES	\$1,181,409	1,029	\$1,148	32.96%
JUNIORS	\$770,310	658	\$1,171	21.49%
SENIORS	\$407,266	353	\$1,154	11.36%
5TH YEAR STUDENTS	\$99,538	105	\$948	2.78%
TOTAL	\$3,584,576	3,280	\$1,093	100.00%

STATUS	DOLLARS SPENT	NUMBER OF AWARDS	AVERAGE AWARD	% OF TOTAL DOLLARS SPENT
DEPENDENT	\$2,907,155	2,625	\$1,107	81.10%
INDEPENDENT	\$677,421	655	\$1,034	18.90%
TOTAL	3,584,576	3,280	\$1,093	100.00%

2015-2016 TALENT INCENTIVE PROGRAM (TIP)

(cont.)

Spent by Sector



SECTOR	DOLLARS SPENT	NUMBER OF AWARDS	AVERAGE AWARD	% OF TOTAL DOLLARS SPENT
INDEPENDENT	\$819,958	732	\$1,120	22.87%
UW SYSTEM	\$1,962,210	1,767	\$1,110	54.74%
WTC SYSTEM	\$771,658	748	\$1,032	21.53%
WI TRIBAL COLLEGES	\$30,750	33	\$932	0.86%
TOTAL	\$3,584,576	3,280	\$1,093	100.00%

2015-2016 TEACHER EDUCATION LOAN

Note: No new loans issued during 2015-16 due to implementation of Act 55.

Status of Recipients

SUMMARY	Number of Recipients	Percentage of Recipients
Open Accounts	161	77.02%
Closed Accounts	54	22.98%
TOTAL ACCOUNTS:	215	100.00%

OPEN ACCOUNTS	Number of Recipients	Percentage of Recipients
In School and Forgiveness Grace Period	87	54.04%
Repayment	31	19.25%
Deferment	1	0.62%
Bankruptcy	3	1.86%
At DOR for Collection	39	24.22%
TOTAL OPEN ACCOUNTS:	161	100.00%

CLOSED ACCOUNTS	Number of Recipients	Percentage of Recipients	
Paid in Full	12	22.22%	
Forgiven in Full	27	50.00%	
Cancelled	1	1.85%	
Closed at DOR	12	22.22%	
Permanently Disabled	1	1.85%	
Write Off	1	1.85%	
TOTAL CLOSED ACCOUNTS:	54	100.00%	

2015-2016 TEACHER OF THE VISUALLY IMPAIRED LOAN

INSTITUTION	DOLLARS SPENT	NUMBER OF AWARDS	AVERAGE AWARD	% OF TOTAL DOLLARS SPENT
NORTHERN ILLINOIS UINIVERSITY	\$15,630	2	\$7,815	16.18%
SILVER LAKE COLLEGE	\$52,530	7	\$7,504	54.38%
WESTERN MICHIGAN UNIVERSITY	\$5,441	2	\$2,721	5.63%
UW PLATTEVILLE	\$23,000	5	\$4,600	23.81%
TOTAL	\$96,601.00	16	\$6,038	100.00%

Status of Recipients

SUMMARY	Number of Recipients	Percentage of Recipients
Open Accounts	24	77.02%
Closed Accounts	4	22.98%
TOTAL ACCOUNTS:	28	100.00%

OPEN ACCOUNTS	Number of Recipients	Percentage of Recipients
In School and Forgiveness Grace Period	22	91.67%
Repayment	1	4.17%
At DOR for Collection	1	4.17%
TOTAL OPEN ACCOUNTS:	24	100.00%

CLOSED ACCOUNTS	Number of Recipients	Percentage of Recipients
Paid in Full	1	25.00%
Forgiven in Full	2	50.00%
Cancelled	1	25.00%
TOTAL CLOSED ACCOUNTS:	4	100.00%

2015-2016 TECHNICAL EXCELLENCE SCHOLARSHIP

INSTITUTION	DOLLARS SPENT	NUMBER OF AWARDS	AVERAGE AWARD	% OF TOTAL DOLLARS SPENT
BLACKHAWK TECHNICAL COLLEGE	\$16,870	16	\$1,054	3.29%
CHIPPEWA VALLEY TECHNICAL COLLEGE	\$44,325	41	\$1,081	8.64%
FOX VALLEY TECHNICAL COLLEGE	\$77,063	77	\$1,001	15.02%
GATEWAY TECHNICAL COLLEGE	\$16,314	16	\$1,020	3.18%
LAKESHORE TECHNICAL COLLEGE	\$18,001	18	\$1,000	3.51%
MADISON AREA TECHNICAL COLLEGE	\$74,520	72	\$1,035	14.52%
MILWAUKEE AREA TECHNICAL COLLEGE	\$25,314	24	\$0	4.93%
MID-STATE TECHNICAL COLLEGE	\$13,500	13	\$1,038	2.63%
MORAINE PARK TECHNICAL COLLEGE	\$26,439	14	\$1,889	5.15%
NICOLET TECHNICAL COLLEGE	\$5,626	5	\$1,125	1.10%
NORTHCENTRAL TECHNICAL COLLEGE	\$33,750	32	\$1,055	6.58%
NORTHEAST WISCONSIN TECHNICAL COLLEGE	\$42,140	39	\$1,081	8.21%
SOUTHWEST TECHNICAL COLLEGE	\$23,627	23	\$1,027	4.60%
WAUKESHA COUNTY TECHNICAL COLLEGE	\$36,004	37	\$973	7.02%
WESTERN TECHNICAL COLLEGE	\$29,251	28	\$1,045	5.70%
WISCONSIN INDIANHEAD TECHNICAL COLLEGE	\$30,376	28	\$1,085	5.92%
TOTAL	513,120	483	\$1,062	100%

NOTE: TES funds are matched by the participating institution.

2015-2016 WISCONSIN COVENANT & FOUNDATION GRANT

l	COVE	NANT	FOUNDATION		TOTAL	
INSTITUTION	DOLLARS SPENT	NUMBER OF AWARDS	DOLLARS SPENT	NUMBER OF AWARDS	DOLLARS SPENT	NUMBER OI AWARDS*
ALVERNO COLLEGE	\$59,500	71	\$40,875	33	\$100,375	71
BELLIN COLLEGE	\$18,625	38	\$4,000	5	\$22,625	38
BELOIT COLLEGE	\$29,010	40	\$8,728	9	\$37,738	40
BLACKHAWK TECHNICAL COLLEGE	\$12,439	27	\$8,125	8	\$20,564	27
CARDINAL STRITCH UNIVERSITY	\$27,250	34	\$11,000	9	\$38,250	34
CARROLL UNIVERSITY	\$244,124	357	\$92,500	81	\$336.624	357
CARTHAGE COLLEGE	\$100,250	136	\$42,750	38	\$143,000	136
CHIPPEWA VALLEY TECHNICAL COLLEGE	\$103,426	163	\$59,000	47	\$162,426	163
COLLEGE OF THE MENOMINEE NATION	\$2,000	2	\$1,500	1	\$3,500	2
COLUMBIA COLLEGE OF NURSING	\$2,062	4	\$1,000	1	\$3,062	4
CONCORDIA UNIVERSITY	\$158,375	239	\$47,250	42	\$205,625	239
EDGEWOOD COLLEGE	\$146,563	198	\$63,500	55	\$210,063	198
FOX VALLEY TECHNICAL COLLEGE	\$75,302	129	\$31,500	29	\$106,802	129
GATEWAY TECHNICAL COLLEGE	\$32,375	41	\$16,000	14	\$48,375	41
HERZING UNIVERSITY	\$3,375	5	\$3,000	2	\$6,375	5
LAKELAND COLLEGE	\$54,500	75	\$28,500	24	\$83,000	75
LAKESHORE TECHNICAL COLLEGE	\$15,563	22	\$8,000	7	\$23,563	22
LAWRENCE UNIVERSITY	\$47,333	81	\$18,500	16	\$65,833	81
MADISON AREA TECHNICAL COLLEGE	\$98,259	176	\$46,000	42	\$144,259	176
MARANTHA BAPTIST UNIVERSITY	\$1,250	2	0	0	\$1,250	2
MARIAN COLLEGE	\$98,188	143	\$37,250	33	\$135,438	143
MARQUETTE UNIVERSITY	\$242,500	365	\$137,250	113	\$379,750	365
MID-STATE TECHNICAL COLLEGE	\$40,938	62	\$25,500	24	\$66,438	62
MILWAUKEE AREA TECHNICAL COLLEGE	\$65,566	104	\$48,500	46	\$114,066	104
MILWAUKEE INSTITUTE OF ART & DESIGN	\$13,875	19	\$8,500	7	\$22,375	19
MILWAUKEE SCHOOL OF ENGINEERING	\$139,356	192	\$48,000	41	\$187,356	192
MORAINE PARK TECHNICAL COLLEGE	\$17,937	30	\$11,250	10	\$29,187	30
MT MARY UNIVERSITY	\$46,500	55	\$34,500	28	\$81,000	55
NICOLET AREA TECHNICAL COLLEGE	\$10,875	13	\$4,500	4	\$15,375	13
NORTHCENTRAL TECHNICAL COLLEGE	\$72,125	95	\$38,750	36	\$110,875	95
NORTHEAST WISCONSIN TECHNICAL COLLEGE	\$92,502	147	\$58,750	51	\$151,252	147
NORTHLAND COLLEGE	\$27,375	39	\$9,500	8	\$36,875	39
RIPON COLLEGE	\$61,875	89	\$21,000	19	\$82,875	89
ST NORBERT COLLEGE	\$263,075	380	\$85,438	79	\$348,513	380
SILVER LAKE COLLEGE	\$5,750	13	\$3,000	2	\$8,750	13
SOUTHWEST WISCONSIN TECHNICAL COLLEGE	\$24,375	29	\$13,500	11	\$37,875	29
UW COLLEGES	\$376,775	509	\$179,564	156	\$556,339	509

NOTE: Foundation Number of Awards is not added to Total Number of Awards as a Foundation award recipient also receives a Covenant award.

2015-2016 WISCONSIN COVENANT & FOUNDATION GRANT

(cont.)

	COVE	NANT	FOUND	ATION	TOTAL	
INSTITUTION	DOLLARS	NUMBER	DOLLARS	NUMBER OF	DOLLARS	NUMBER OF
	SPENT	OF AWARDS	SPENT	AWARDS	SPENT	AWARDS*
UW EAU CLAIRE	\$923,304	1,349	\$328,496	296	\$1,251,800	1,349
UW GREEN BAY	\$401,027	603	\$150,655	135	\$551,682	603
UW LA CROSSE	\$915,112	1,448	\$258,755	239	\$1,173,867	1,448
UW MADISON	\$1,744,897	2,967	\$615,309	532	\$2,360,206	2,967
UW MILWAUKEE	\$789,815	1,136	\$405,000	344	\$1,194,815	1,136
UW OSHKOSH	\$711,771	1,030	\$269,483	235	\$981,254	1,030
UW PARKSIDE	\$119,145	159	\$69,000	56	\$188,145	159
UW PLATTEVILLE	\$520,502	775	\$167,239	154	\$687,741	775
UW RIVER FALLS	\$285,063	379	\$107,237	100	\$392,300	379
UW STEVENS POINT	\$755,861	1,045	\$284,601	260	\$1,040,462	1,045
UW STOUT	\$499,334	706	\$182,721	166	\$682,055	706
UW SUPERIOR	\$64,125	86	\$34,250	30	\$98,375	86
UW WHITEWATER	\$662,473	946	\$272,120	237	\$934,593	946
VITERBO UNIVERSITY	\$127,250	185	\$34,250	30	\$161,500	185
WAUKESHA COUNTY TECHNICAL COLLEGE	\$12,187	23	\$5,750	5	\$17,937	23
WESTERN WISCONSIN TECHNICAL COLLEGE	\$80,625	130	\$32,375	36	\$113,000	130
WISCONSIN INDIANHEAD TECHNICAL COLLEGE	\$28,811	49	\$16,000	14	\$44,811	49
WISCONSIN LUTHERAN COLLEGE	\$42,875	67	\$10,000	9	\$52,875	67
TOTAL	\$11,515,345	17,207	\$4,539,721	4,009	\$16,055,066	17,207

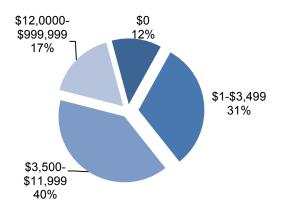
NOTE: Foundation Number of Awards is not added to Total Number of Awards as a Foundation award recipient also receives a Covenant award.

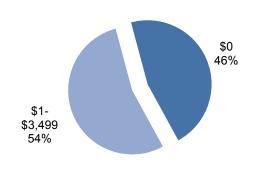
Spent by Sector

COVENANT				FOUNDATION			
SECTOR	DOLLARS SPENT	NUMBER OF AWARDS	% OF TOTAL DOLLARS SPENT	DOLLARS SPENT	NUMBER OF AWARDS	% OF TOTAL DOLLARS SPENT	
INDEPENDENT COLLEGES	\$1,960,836	2,827	17.03%	\$790,291	684	17.41%	
TECHNICAL COLLEGES	\$783,305	1,240	6.80%	\$423,500	384	9.33%	
TRIBAL COLLEGES	\$2,000	2	0.02%	\$1,500	1	0.03%	
UW SYSTEM	\$8,769,204	13,138	76.15%	\$3,324,430	2,940	73.23%	
TOTAL	\$11,515,345	17,207	100.00%	\$4,539,721	4,009	100.00%	

2015-2016 WISCONSIN COVENANT & FOUNDATION GRANT

(cont.)





Convenant Award Spent by EFC

	DOLLARS	NUMBER OF
EFC RANGE	SPENT	AWARDS
\$0	\$1,407,181	1,528
\$1-\$3,499	\$3,601,319	2,560
\$3,500-\$11,999	\$4,566,445	4,938
\$12,0000-\$999,999	\$1,940,400	8,181
TOTAL	\$11.515.345	17.207

Foundation Award Spent by EFC

	DOLLARS	NUMBER OF
EFC RANGE	SPENT	AWARDS
\$0	\$2,097,166	1,484
\$1-\$3,499	\$2,442,555	2,525
Total	\$4,539,721	4,009

Covenant and Foundation Student Awards by Year Started

Covenant	2011-12	2012-13	2013-14	2014-15	2015-16
2011-12	5,093	4,317 (85%)	3,948 (78%)	3,630 (71%)	331 (6%)
2012-13		4,774	4,121 (86%)	3,726 (78%)	3,355 (70%)
2013-14			4,500	3,857 (86%)	3,507 (78%)
2014-15				5,042	4,237 (84%
2015-16					5,777

NOTE: Amounts with percentage indicates the continued participation of original recipients.

PRIVATE NON-PROFIT

INSTITUTION	DOLLARS SPENT	NUMBER OF AWARDS	AVERAGE AWARD	% OF TOTAL DOLLARS SPENT
ALVERNO COLLEGE	\$2,109,236	923	\$2,285	7.97%
BELLIN COLLEGE	\$158,755	71	\$2,236	0.60%
BELOIT COLLEGE	\$303,860	111	\$2,737	1.15%
CARDINAL STRITCH UNIVERSITY	\$1,003,054	412	\$2,435	3.79%
CARROLL UNIVERSITY	\$2,143,749	847	\$2,531	8.10%
CARTHAGE COLLEGE	\$1,177,035	449	\$2,621	4.45%
COLUMBIA COLLEGE OF NURSING	\$161,375	66	\$2,445	0.61%
CONCORDIA UNIVERSITY	\$1,835,013	709	\$2,588	6.93%
EDGEWOOD COLLEGE	\$1,641,431	652	\$2,518	6.20%
FOX VALLEY - AVIATION	\$18,786	8	\$2,348	0.07%
HERZING UNIVERSITY	\$1,747,374	950	\$1,839	6.60%
LAKELAND COLLEGE	\$703,151	277	\$2,538	2.66%
LAWRENCE UNIVERSITY	\$465,767	171	\$2,724	1.76%
MARANATHA BAPTIST UNIVERSITY	\$215,909	100	\$2,159	0.82%
MARIAN UNIVERSITY	\$1,471,079	582	\$2,528	5.56%
MARQUETTE UNIVERSITY	\$2,376,459	892	\$2,664	8.98%
MILWAUKEE INSTITUTE OF ART AND DESIGN	\$615,798	234	\$2,632	2.33%
MILWAUKEE SCHOOL OF ENGINEERING	\$1,996,013	767	\$2,602	7.54%
MT MARY UNIVERSITY	\$1,157,180	459	\$2,521	4.37%
NORTHLAND COLLEGE	\$426,735	160	\$2,667	1.61%
RIPON COLLEGE	\$837,937	308	\$2,721	3.17%
ST NORBERT COLLEGE	\$1,824,132	678	\$2,690	6.89%
SILVER LAKE COLLEGE	\$254,387	102	\$2,494	0.96%
VITERBO UNIVERSITY	\$1,072,097	425	\$2,523	4.05%
WISCONSIN LUTHERAN COLLEGE	\$747,206	284	\$2,631	2.82%
TOTAL	\$26,463,518	10,637	\$2,488	100.00%

Spent by Year in School

YEAR IN SCHOOL	DOLLARS SPENT	NUMBER OF AWARDS	AVERAGE AWARD	% OF TOTAL DOLLARS SPENT
FRESHMEN	\$7,748,137	3,118	\$2,485	29.28%
SOPHOMORES	\$6,144,910	2,409	\$2,551	23.22%
JUNIORS	\$6,348,243	2,489	\$2,551	23.99%
SENIORS	\$4,940,973	1,989	\$2,484	18.67%
5TH YEAR STUDENTS	\$1,281,255	632	\$2,027	4.84%
TOTAL	\$26,463,518	10,637	\$2,488	100.00%

PRIVATE NON-PROFIT

(cont.)



STATUS	DOLLARS SPENT	NUMBER OF AWARDS	AVERAGE AWARD	% OF TOTAL DOLLARS SPENT
DEPENDENT	\$20,139,528	7,666	\$2,627	76.10%
INDEPENDENT	\$6,323,990	2,971	\$2,129	23.90%
TOTAL	\$26,463,518	10,637	\$2,488	100.00%

TRIBAL COLLEGES

INSTITUTION	DOLLARS SPENT	NUMBER OF AWARDS	AVERAGE AWARD	% OF TOTAL DOLLARS SPENT
COLLEGE OF THE MENOMINEE NATION	\$271,451	213	\$1,274	62.40%
LAC COURTE OREILLES OJIBWA	\$163,535	119	\$1,374	37.60%
TOTAL	\$434,986	332	\$1,310	100.00%

Spent by Year in School

YEAR IN SCHOOL	DOLLARS SPENT	NUMBER OF AWARDS	AVERAGE AWARD	% OF TOTAL DOLLARS SPENT
FRESHMAN	\$195,201	148	\$1,319	44.88%
SOPHOMORES	\$161,847	121	\$1,338	37.21%
JUNIORS	\$56,727	46	\$1,233	13.04%
SENIORS	\$18,511	15	\$1,234	4.26%
5TH YEAR STUDENTS	\$2,700	2	\$1,350	0.62%
TOTAL	\$434,986	332	\$1,310	100.00%



STATUS	DOLLARS SPENT	NUMBER OF AWARDS	AVERAGE AWARD	% OF TOTAL DOLLARS SPENT
DEPENDENT	\$77,247	54	\$1,431	17.76%
INDEPENDENT	\$357,739	278	\$1,287	82.24%
TOTAL	\$434,986	332	\$1,310	100.00%

UNIVERSITY OF WISCONSIN SYSTEM

INSTITUTION	DOLLARS SPENT	NUMBER OF AWARDS	AVERAGE AWARD	% OF TOTAL DOLLARS SPENT
UW COLLEGES	\$5,881,144	3,513	\$1,674	10.56%
UW EAU CLAIRE	\$3,286,666	1,888	\$1,741	5.90%
UW GREEN BAY	\$2,841,435	1,655	\$1,717	5.10%
UW LA CROSSE	\$2,717,378	1,566	\$1,735	4.88%
UW MADISON	\$5,087,671	2,857	\$1,781	9.13%
UW MILWAUKEE	\$12,335,590	6,850	\$1,801	22.15%
UW OSHKOSH	\$4,612,395	2,628	\$1,755	8.28%
UW PARKSIDE	\$2,669,078	1,459	\$1,829	4.79%
UW PLATTEVILLE	\$2,397,738	1,401	\$1,711	4.31%
UW RIVER FALLS	\$1,433,472	823	\$1,742	2.57%
UW STEVENS POINT	\$4,308,589	2,488	\$1,732	7.74%
UW STOUT	\$2,686,621	1,560	\$1,722	4.82%
UW SUPERIOR	\$870,979	494	\$1,763	1.56%
UW WHITEWATER	\$4,565,917	2,569	\$1,777	8.20%
TOTAL	\$55,694,673	31,751	\$1,754	100%

Spent by Year in School

YEAR IN SCHOOL	DOLLARS SPENT	NUMBER OF AWARDS	AVERAGE AWARD	% OF TOTAL DOLLARS SPENT	
FRESHMAN	\$13,655,866	7,792	\$1,753	24.52%	
SOPHOMORES	\$11,960,920	6,775	\$1,765	21.48%	
JUNIORS	\$14,161,202	7,834	\$1,808	25.43%	
SENIORS	\$9,955,107	5,627	\$1,769	17.87%	
5TH YEAR STUDENTS	\$5,961,578	3,723	\$1,601	10.70%	
TOTAL	\$55,694,673	31,751	\$1,754	100.00%	



STATUS	DOLLARS SPENT	NUMBER OF AWARDS AVERAGE AWARD		% OF TOTAL DOLLARS SPENT
DEPENDENT	\$36,033,537	20,606	\$1,753	63.28%
INDEPENDENT	\$19,661,136	11,145	\$1,810	36.72%
TOTAL	\$55,694,673	31,751	\$1,773	100.00%

WISCONSIN TECHNICAL COLLEGE SYSTEM

INSTITUTION	DOLLARS SPENT	NUMBER OF AWARDS	AVERAGE AWARD	% OF TOTAL DOLLARS SPENT
BLACKHAWK TECHNICAL COLLEGE	\$704,085	835	\$843	3.71%
CHIPPEWA VALLEY TECHNICAL COLLEGE	\$1,234,539	1,537	\$803	6.51%
FOX VALLEY TECHNICAL COLLEGE	\$1,515,789	1,859	\$815	7.99%
GATEWAY TECHNICAL COLLEGE	\$1,816,914	2,156	\$843	9.58%
LAKESHORE TECHNICAL COLLEGE	\$527,949	626	\$843	2.78%
MADISON AREA TECHNICAL COLLEGE	\$2,265,861	2,680	\$845	11.95%
MID-STATE TECHNICAL COLLEGE	\$712,017	847	\$841	3.76%
MILWAUKEE AREA TECHNICAL COLLEGE	\$3,861,878	4,688	\$824	20.37%
MORAINE PARK TECHNICAL COLLEGE	\$770,152	940	\$819	4.06%
NICOLET TECHNICAL COLLEGE	\$257,527	303	\$850	1.36%
NORTHCENTRAL TECHNICAL COLLEGE	\$1,045,564	1,276	\$819	5.51%
NORTHEAST WISCONSIN TECHNICAL	\$1,519,934	1,844	\$824	8.02%
SOUTHWEST TECHNICAL COLLEGE	\$385,905	449	\$859	2.04%
WAUKESHA COUNTY TECHNICAL COLLEGE	\$852,718	1,013	\$842	4.50%
WESTERN TECHNICAL COLLEGE	\$805,016	954	\$844	4.25%
WISCONSIN INDIANHEAD TECHNICAL COLLEGE	\$683,568	803	\$851	3.61%
TOTAL	\$18,959,416	22,810	\$831	100.00%

Spent by Year in School

YEAR IN SCHOOL	DOLLARS SPENT	NUMBER OF AWARDS	AVERAGE AWARD	% OF TOTAL DOLLARS SPENT
FRESHMAN	\$9,519,254	14,418	\$660	50.21%
SOPHOMORES	\$6,414,357	7,592	\$845	33.83%
JUNIORS	\$2,097,593	2,564	\$818	11.06%
SENIORS	\$644,181	864	\$746	3.40%
5TH YEAR STUDENTS	\$284,031	372	\$764	1.50%
TOTAL	\$18,959,416	25,810	\$735	100.00%



STATUS	DOLLARS SPENT	NUMBER OF AWARDS	AVERAGE AWARD	% OF TOTAL DOLLARS SPENT	
DEPENDENT	\$5,602,832	6,933	\$808	29.55%	
INDEPENDENT	\$13,356,584	15,877	\$841	70.45%	
TOTAL	\$18,959,416	22,810	\$831	100.00%	

2015-2016 TUITION REMISSION FOR VETERANS AND DEPENDENTS

UW SYSTEM AND WISCONSIN TECHNICAL COLLEGES

SECTOR	DOLLARS SPENT	% OF TOTAL DOLLARS SPENT
UW SYSTEM	\$4,866,297	74.90%
WISCONSIN TECHNICAL COLLEGES	\$1,630,403	25.10%
TOTAL	\$6,496,700	100.00%

Spent by UW SYSTEM

INSTITUTION	DOLLARS SPENT	% OF TOTAL DOLLARS SPENT
UW COLLEGES	\$336,727	6.92%
UW EAU CLAIRE	\$353,575	7.27%
UW GREEN BAY	\$336,662	6.92%
UW LA CROSSE	\$302,054	6.21%
UW MADISON	\$414,227	8.51%
UW MILWAUKEE	\$772,636	15.88%
UW OSHKOSH	\$510,679	10.49%
UW PARKSIDE	\$181,409	3.73%
UW PLATTEVILLE	\$299,700	6.16%
UW RIVER FALLS	\$114,068	2.34%
UW STEVENS POINT	\$596,403	12.26%
UW STOUT	\$306,287	6.29%
UW SUPERIOR	\$42,223	0.87%
UW WHITEWATER	\$299,646	6.16%
TOTAL	\$4,866,297	100.00%

Spent by WISCONSIN TECHNICAL COLLEGES

COLLEGE	DOLLARS SPENT	% OF TOTAL DOLLARS SPENT
BLACKHAWK TECHNICAL COLLEGE	\$61,859	3.79%
CHIPPEWA VALLEY TECHNICAL COLLEGE	\$60,388	3.70%
FOX VALLEY TECHNICAL COLLEGE	\$163,656	10.04%
GATEWAY TECHNICAL COLLEGE	\$96,997	5.95%
LAKESHORE TECHNICAL COLLEGE	\$113,994	6.99%
MADISON AREA TECHNICAL COLLEGE	\$128,306	7.87%
MID-STATE TECHNICAL COLLEGE	\$111,475	6.84%
MILWAUKEE AREA TECHNICAL COLLEGE	\$85,181	5.22%
MORAINE PARK TECHNICAL COLLEGE	\$39,181	2.40%
NICOLET TECHNICAL COLLEGE	\$28,211	1.73%
NORTHCENTRAL TECHNICAL COLLEGE	\$89,159	5.47%
NORTHEAST WISCONSIN TECHNICAL	\$168,613	10.34%
SOUTHWEST TECHNICAL COLLEGE	\$26,848	1.65%
WAUKESHA COUNTY TECHNICAL COLLEGE	\$41,992	2.58%
WESTERN TECHNICAL COLLEGE	\$338,551	20.76%
WISCONSON INDIANHEAD TECHNICAL COLLEGE	\$75,992	4.66%
TOTAL	\$1,630,403	100.00%

2015-2016 **Tribal College Payment**

INSTITUTION	DOLLARS SPENT
COLLEGE OF THE MENOMINEE NATION	\$271,315
LAC COURTE OREILLES OJIBWA	\$133,685
TOTAL	\$405,000

2015-2016 **MN-WI Tuition Reciprocity**

ACADEMIC	MN S	STUDENTS	WI S	TUDENTS	DECIDENCITY	TOTAL
ACADEMIC YEAR	ENRO	LLED IN WI	ENRO	LLED IN MN	RECIPROCITY PAYMENT	SUPPLEMENT
ILAK	ATTENDEES	NET COST	ATTENDEES	NET COST	FAIMENT	PAYMENT
2005-06	13,595	\$2,540,213	11,418	\$10,310,750	\$7,770,537	-
2006-07	13,686	\$1,092,658	11,646	\$11,109,809	\$10,017,151	-
2007-08	13,726	\$1,884,647	11,308	\$12,414,600	\$10,529,953	-
2008-09 ¹	14,034	\$2,041,904	10,690	\$11,260,345	\$9,218,441	\$2,030,834
2009-10 ²	15,070	-\$4,065,870	10,619	\$4,989,433	\$9,056,252	\$3,934,725
2010-11 ³	15,283	-\$8,237,249	10,393	-\$1,470,876	\$6,767,373	\$5,467,479
2011-12	14,590	-\$22,914,157	9,848	-\$16,784,291	\$6,129,866	\$5,132,875
2012-13 ⁴	14,523	-\$24,485,969	9,282	-\$17,705,741	\$6,780,239	\$3,027,470
2013-14 ⁵	14,186	-\$22,360,549	8,794	-\$15,914,761	\$6,407,461	\$1,854,164
2014-15	14,104	-\$21,543,685	8,473	\$16,401,666	\$5,142,019	\$874,486

Notes:

¹ First year of supplement program. ² Includeds adjustment to 2003-04.

³ Overpayment to be adjusted in 2015-16 payment.

⁴ Payment includes adjustment from 2011-12.

⁴ Payment includes adjustment from 2008-09 and 2012-13.