INFORMATION February 14, 2014

HIGHER EDUCATIONAL AIDS BOARD

BOARD REPORT #14-14

WISCONSIN STATE STUDENT FINANCIAL AID DATA FOR 2012-13

WISCONSIN STUDENT SUPPORT INFORMATION SYSTEM

	EXHIBIT
ALL SECTORS NEED-BASED FINANCIAL AID	Α
Breakdown for All Sectors	В
Average Cost of Education	С
EFC for 2012-13 Applicants	D
Percentage of Cost Not Covered by EFC	Е
Dependency Status of Aid Recipients	F
Number of WI Residents Who Applied and Received Need-Based Aid	G
Type of Need-Based Aid	н
10 Year History of Need-Based Aid	I
10 Year Average Cost of Education and Unmet Need	J
10 Year Percentage of State Aid Compared to Other Aid Sources	к
INDEPENDENT COLLEGES AND UNIVERSITIES NEED-BASED AID	L-P
TRIBAL COLLEGES NEED-BASED AID	Q-U
UNIVERSITY OF WISCONSIN SYSTEM NEED-BASED AID	V-Z
WISCONSIN TECHNICAL COLLEGES NEED-BASED AID	AA-EE
ALL SECTORS- NON-NEED-BASED FINANCIAL AID SPENT	FF-JJ
Breakdown by Aid Source for All Sectors	
Independent Colleges and Universities	
Tribal Colleges	
University of Wisconsin System	
Wisconsin Technical Colleges	
10-YEAR COMPARISON OF ALTERNATIVE LOAN USE IN WISCONSIN	КК
ALL SECTORS - NEED-BASED AND NON-NEED-BASED FINANCIAL ASSISTANCE	LL
Number of Students and Percentage of Aid Sources and Types	
How the Total Cost of Education is Financed Chart	
Source of Financial Assistance Chart	
Type of Financial Assistance Chart	

AVERAGE COST OF EDUCATION / ALL FINANCIAL ASSISTANCE

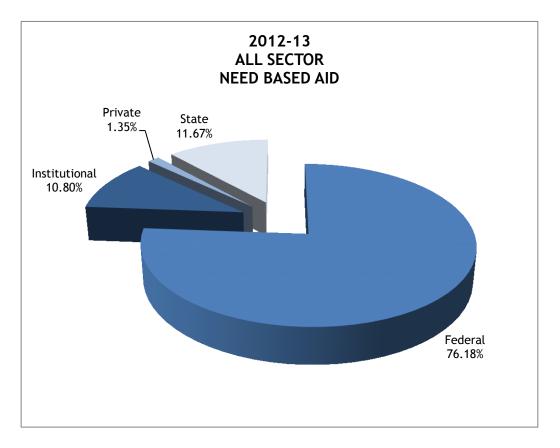
MM

ALL SECTORS

Independent Colleges & Universities, Tribal Colleges, UW System, WTC System Need-Based Financial Assistance

Number of Students Receiving Need-Based Financial Assistance	154,984
Total Cost of Education	\$2,996,156,520
- Expected Family Contribution (EFC)	- \$759,913,107
= Total Need	\$2,236,243,413
Total Need	\$2,236,243,413
- Total Need-Based Assistance	- \$1,140,991,776
= Total Unmet Need	\$1,095,251,637

	Number of Awards	Total Dollars	Average Award	% of Total Aid Spent
Total Federal Assistance	282,560	\$869,277,933	\$3,076	76.18%
Total Institutional Assistance	28,232	\$123,187,262	\$4,363	10.80%
Total Private Assistance	7,526	\$15,391,312	\$2,045	1.35%
Total State Assistance	90,798	133,135,269	\$1,466	11.67%
Total Need-Based Assistance	409,116	\$1,140,991,776	\$2,789	100.00%



ALL SECTORS Independent Colleges & Universities, Tribal Colleges, UW System, WTC System Breakdown of Need-Based Financial Assistance Spent

Federal Assistance	Number of Awards	Total Dollars	Average Award	% of Total Aid Spent
Employment	13,578	\$22,721,764	\$1,673	1.99%
Federal Work Study	13,578	\$22,721,764	\$1,673	1.99%
Grants	130,224	\$372,565,642	\$2,861	32.65%
Bureau of Indian Affairs Grants	1,229	\$5,800,364	\$4,720	0.51%
Other Federal Grants	1,800	\$3,785,539	\$2,103	0.33%
Pell Grant	102,840	\$348,818,047	\$3,392	30.57%
Supplemental Educational Opportunity Grant	24,355	\$14,161,692	\$581	1.24%
Loans	138,758	\$473,990,527	\$3,416	41.54%
Other Federal Loans	348	\$1,099,005	\$3,158	0.10%
Perkins Loan	14,032	\$26,901,531	\$1,917	2.36%
Stafford Loan	124,378	\$445,989,991	\$3,586	39.09%
Total Federal Assistance	282,560	\$869,277,933	\$3,076	76.18%

Institutional Assistance	Number of Awards	Total Dollars	Average Award	% of Total Aid Spent
Employment	777	1,398,651	\$1,800	0.12%
Grants	27,406	121,609,697	\$4,437	10.66%
Loans	49	178,914	\$3,651	0.02%
Total Institutional Assistance	28,232	\$123,187,262	\$4,363	10.80%

Private Assistance	Number of Awards	Total Dollars	Average Award	% of Total Aid Spent
Fund for Wisconsin Scholars	3,393	\$7,935,544	\$2,339	0.70%
Privately Funded Grants or Scholarships	4,133	\$7,455,768	\$1,804	0.65%
Total Private Assistance	7,526	\$15,391,312	\$2,045	1.35%

ALL SECTORS Independent Colleges & Universities, Tribal Colleges, UW System, WTC System Breakdown of Need-Based Financial Assistance Spent

State Assistance Administered by Other Agencies	Number of Awards	Total Dollars	Average Award	% of Total Aid Spent
Lawton Grant	3,400	\$6,579,255	\$1,935	0.58%
Other Grants	2,110	\$4,166,514	\$1,975	0.37%
UW Tuition Increase Grant	12,320	\$7,695,764	\$625	0.67%
Total State Assistance from Other Agencies	17,830	\$18,441,533	\$1,034	1.62%
State Assistance Administered by HEAB	Number of Awards	Total Dollars	Average Award	% of Total Aid Spent
Grants	72,758	\$114,256,648	\$1,570	10.01%
Hearing & Visually Handicapped Student Grant	67	\$108,194	\$1,615	0.01%
Indian Student Assistance Grant	786	\$721,021	\$917	0.06%
Minority Undergraduate Retention Grant	868	\$818,423	\$943	0.07%
Talent Incentive Program Grant	3,278	\$4,825,995	\$1,472	0.42%
Wisconsin Covenant - Foundation Grant	2,393	\$2,704,910	\$1,130	0.24%
Wisconsin Higher Education Grant	54,588	\$77,983,414	\$1,429	6.83%
Wisconsin Tuition Grant	10,778	\$27,094,691	\$2,514	2.37%
Loans	210	\$437,088	\$2,081	0.04%
Nursing Student Loan	210	\$437,088	\$2,081	0.04%
Total HEAB State Assistance	72,968	\$114,693,736	\$1,572	10.05%
TOTAL STATE ASSISTANCE (HEAB AND OTHER)	90,798	\$133,135,269	\$1,466	11.67%
TOTAL NEED-BASED ASSISTANCE	409,116	\$1,140,991,776	\$2,789	100.00%

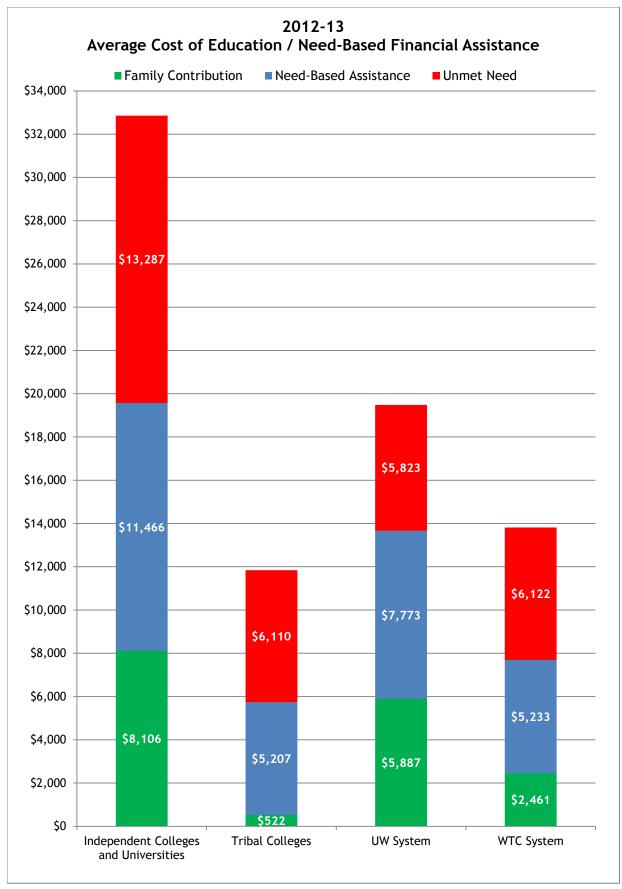
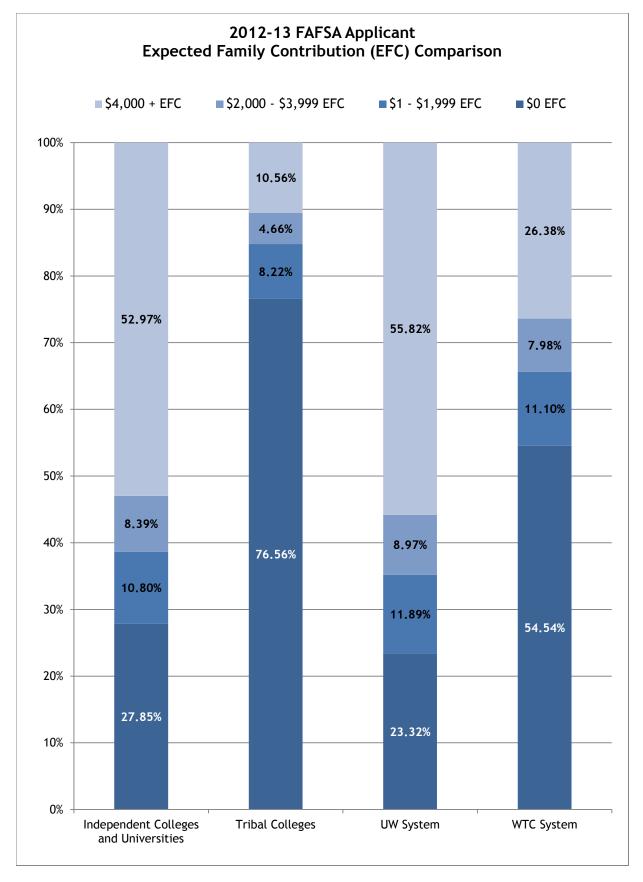
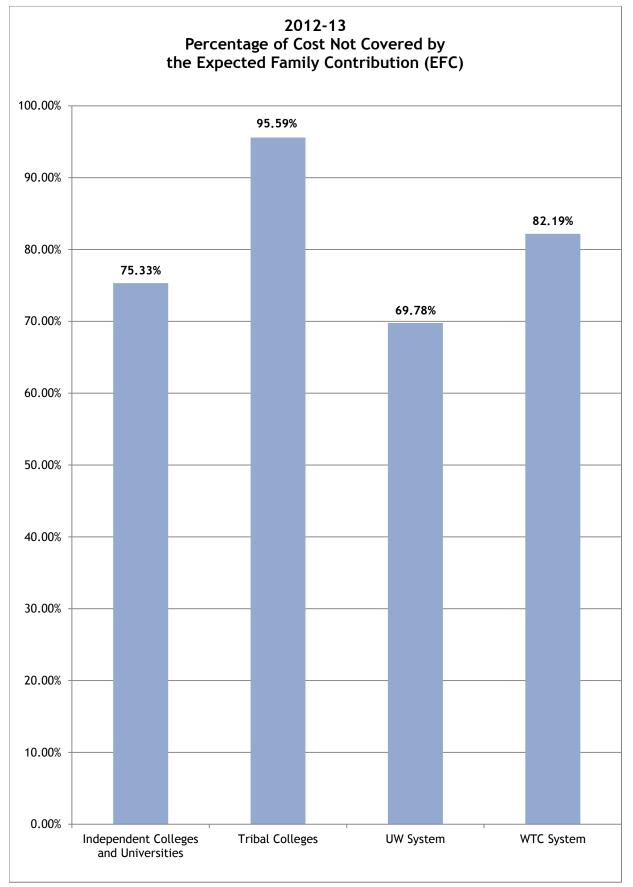


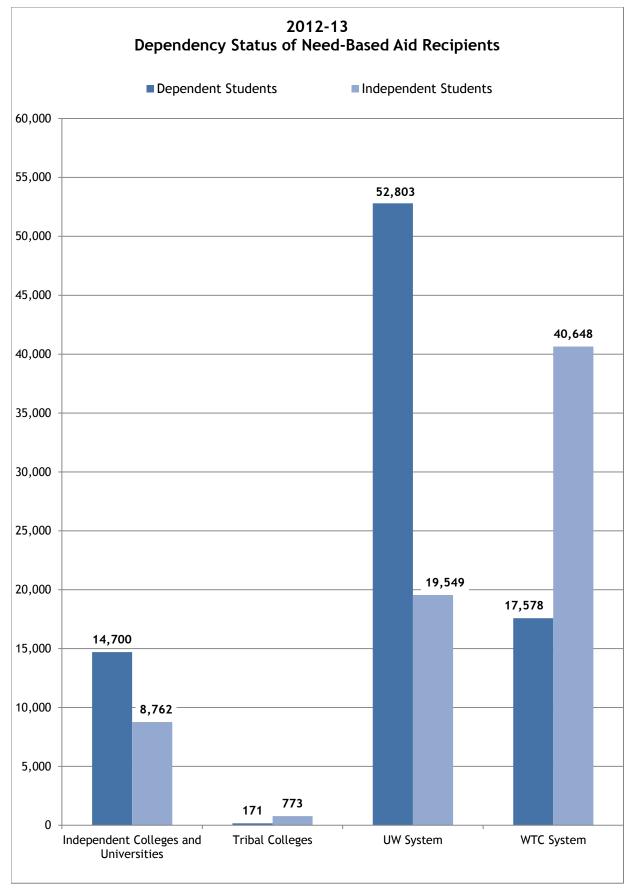
EXHIBIT D

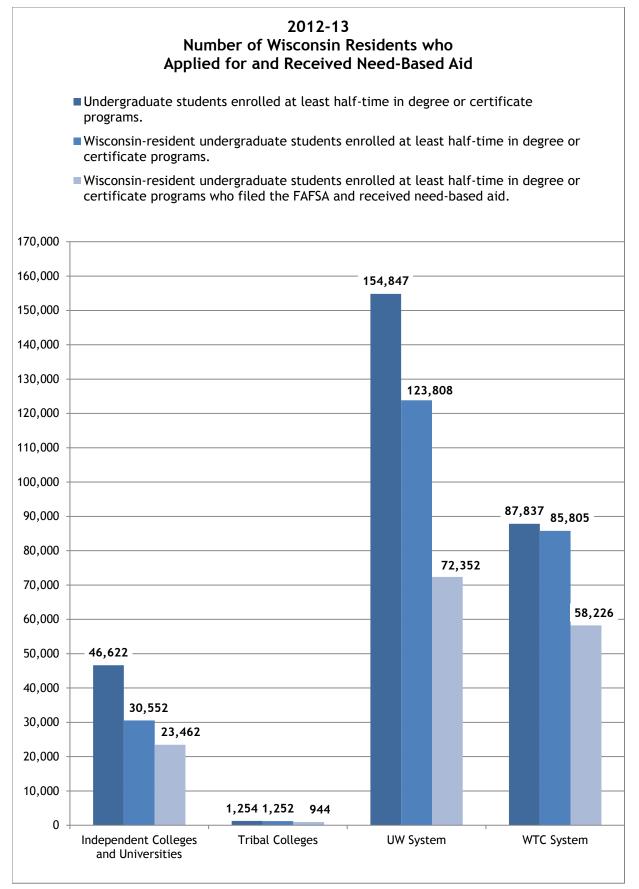


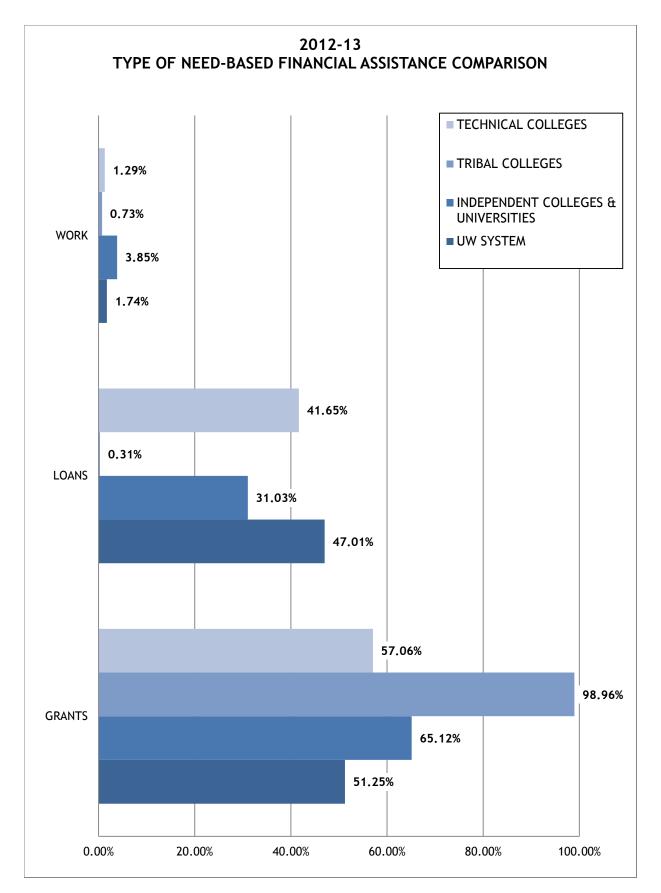
Year-end data above includes Wisconsin resident undergraduates, awarded and unawarded, for the FAFSA filer's first school only.

EXHIBIT E









Data provided by the UW System Administration, each Independent College or University, each Tribal College, and the WTC System Office.

Prepared by the State of Wisconsin Higher Educational Aids Board - 2/10/2014

ALL SECTORS

Independent Colleges & Universities, Tribal Colleges, UW System, WTC System 10 Year History of Need-Based Financial Assistance

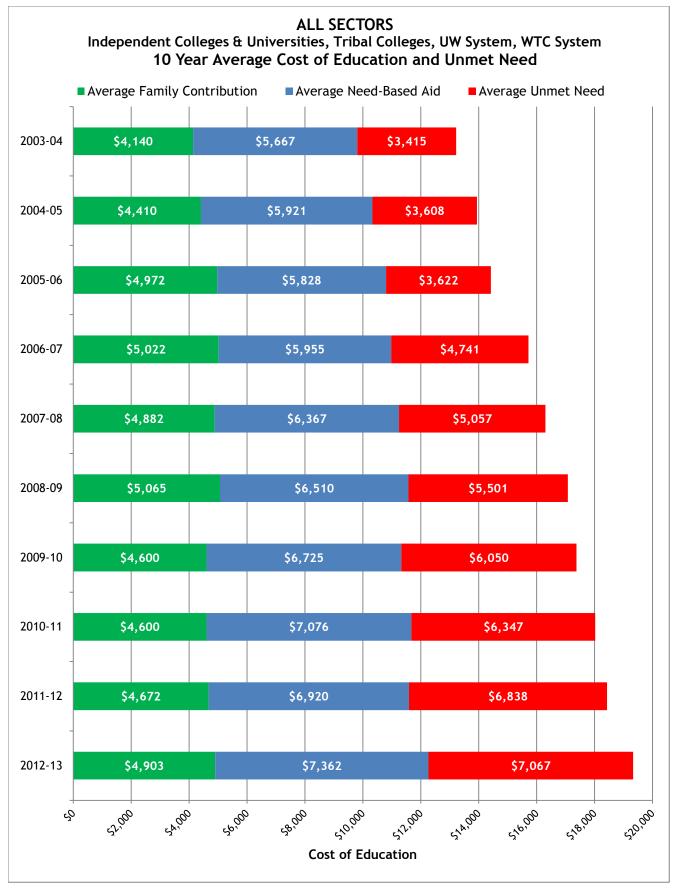
ACADEMIC YEAR	Number of Recipients	Average Cost	Average Family Contribution	Average Need	Average Need-Based Aid	Average Unmet Need
2003-04	105,721	\$13,222	\$4,140	\$9,082	\$5,667	\$3,415
2004-05	110,093	\$13,939	\$4,410	\$9,529	\$5,921	\$3,608
2005-06	110,908	\$14,422	\$4,972	\$9,450	\$5,828	\$3,622
2006-07	112,877	\$15,718	\$5,022	\$10,696	\$5,955	\$4,741
2007-08	115,766	\$16,307	\$4,882	\$11,424	\$6,367	\$5,057
2008-09	122,742	\$17,076	\$5,065	\$12,011	\$6,510	\$5,501
2009-10	144,684	\$17,374	\$4,600	\$12,775	\$6,725	\$6,050
2010-11	152,938	\$17,374	\$4,600	\$13,423	\$7,076	\$6,347
2011-12	158,625	\$18,431	\$4,672	\$13,758	\$6,920	\$6,838
2012-13	154,984	\$19,332	\$4,903	\$14,429	\$7,362	\$7,067

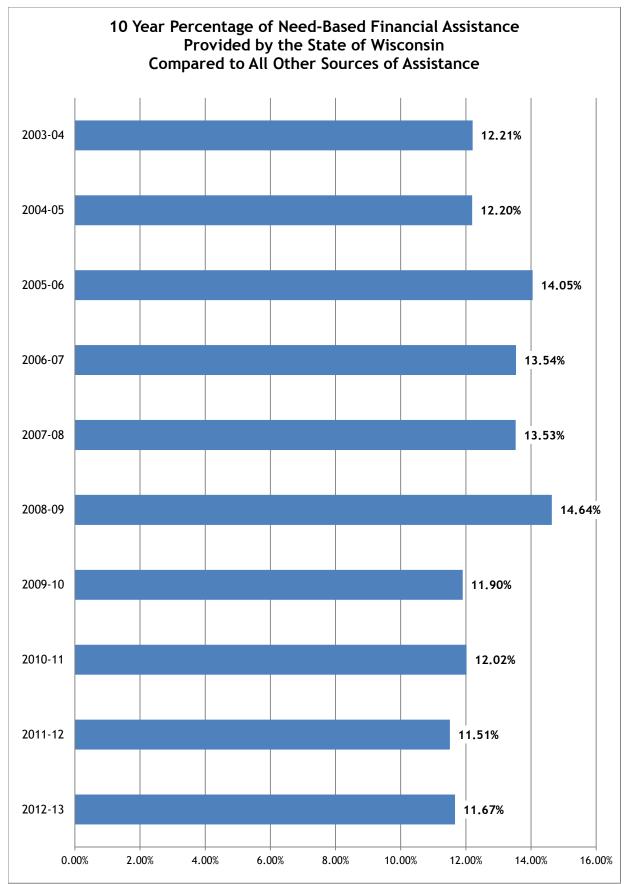
PERCENTAGES OF FINANCIAL AID SPENT

ACADEMIC		SOURCE (1)			TYPE ⁽²⁾	
YEAR	Federal	State	Institutional	Grants	Loans	Work-Study
2003-04	72.86%	12.21%	12.24%	51.42%	43.96%	2.96%
2004-05	72.77%	12.20%	12.33%	50.26%	44.97%	3.05%
2005-06	72.64%	14.05%	10.84%	49.40%	46.04%	3.02%
2006-07	73.75%	13.54%	10.29%	48.72%	46.53%	3.02%
2007-08	74.30%	13.53%	9.95%	48.36%	47.67%	2.50%
2008-09	74.52%	14.64%	9.40%	51.87%	45.57%	2.57%
2009-10	78.36%	11.90%	8.61%	55.07%	42.46%	2.47%
2010-11	78.60%	12.02%	8.40%	56.21%	41.46%	2.18%
2011-12	78.33%	11.51%	9.07%	54.89%	42.97%	2.13%
2012-13	76.18%	11.67%	10.80%	56.28%	41.61%	2.11%

(1) Does not include private assistance and unspecified "other" sources of aid.

(2) Does not include unspecified "other" types of aid.





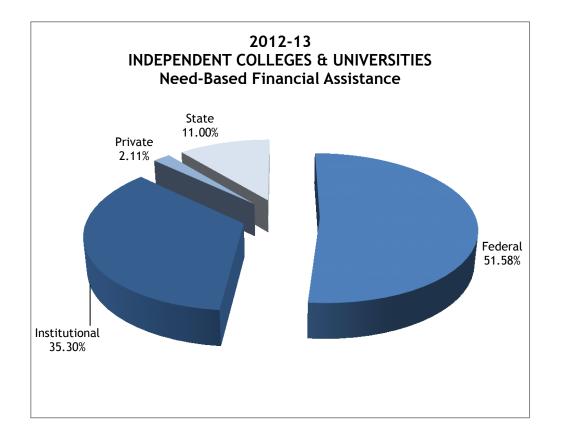
Data provided by the UW System Administration, each Independent College or University, each Tribal College, and the WTC System Office.

Prepared by the State of Wisconsin Higher Educational Aids Board - 2/10/2014

2012-13 INDEPENDENT COLLEGES & UNIVERSITIES Need-Based Financial Assistance

Number of Students Receiving Need-Based Financial Assistance	23,462
Total Cost of Education	\$770,914,899
- Expected Family Contribution (EFC)	- \$190,174,725
= Total Need	\$580,740,174
Total Need	\$580,740,174
- Total Need-Based Assistance	- \$269,009,334
= Total Unmet Need	\$311,730,840

	Number of Awards	Total Dollars	Average Award	% of Total Aid Spent
Total Federal Assistance	43,404	\$138,770,544	\$3,197	51.58%
Total Institutional Assistance	16,233	\$94,959,912	\$5,850	35.30%
Total Private Assistance	1,465	\$5,667,579	\$3,869	2.11%
Total State Assistance	12,393	\$29,611,299	\$2,389	11.00%
Total Need-Based Assistance	73,495	\$269,009,334	\$3,660	100.00%



2012-13 INDEPENDENT COLLEGES & UNIVERSITIES Breakdown of Need-Based Financial Assistance Spent

Federal Assistance	Number of Awards	Total Dollars	Average Award	% of Total Aid Spent
Employment	5,095	\$8,965,201	\$1,760	3.33%
Federal Work Study *	5,095	\$8,965,201	\$1,760	3.33%
Grants	16,274	\$46,760,591	\$2,873	17.38%
Bureau of Indian Affairs Grants	93	\$958,470	\$10,306	0.36%
Pell Grants	11,741	\$42,028,247	\$3,580	15.62%
Other Federal Grants	215	\$586,530	\$2,728	0.22%
Supplemental Educational Opportunity Grant	4,225	\$3,187,344	\$754	1.18%
Loans	22,035	\$83,044,752	\$3,769	30.87%
Perkins Loan	2,242	\$4,198,008	\$1,872	1.56%
Stafford Loan	19,793	\$78,846,744	\$3,984	29.31%
Total Federal Assistance	43,404	\$138,770,544	\$3,197	51.59%
Institutional Assistance	Number of Awards	Total Dollars	Average Award	% of Total Aid Spent
Employment	777	\$1,398,651	\$1,800	0.52%
Grants	15,407	\$93,382,347	\$6,061	34.71%
Loans	49	\$178,914	\$3,651	0.07%
Total Institutional Assistance	16,233	\$94,959,912	\$5,850	35.30%
	Number	Total	Average	% of Total

Private Assistance	Number of Awards	Total Dollars	Average Award	% of Total Aid Spent
Privately Funded Grants or Scholarships	1,465	\$5,667,579	\$3,869	2.11%
Total Private Assistance	1,465	\$5,667,579	\$3,869	2.11%

* Federal Work Study includes over awards.

2012-13 INDEPENDENT COLLEGES & UNIVERSITIES Breakdown of Need-Based Financial Assistance Spent

State Assistance Administered by Other Agencies	Number of Awards	Total Dollars	Average Award	% of Total Aid Spent
Other State Grants	129	\$388,712	\$3,013	0.14%
Total State Assistance from Other Agencies	129	\$388,712	\$3,013	0.14%
State of Assistance Administered by HEAB	Number of Awards	Total Dollars	Average Award	% of Total Aid Spent
Grants	12,185	\$29,047,088	\$2,384	10.80%
Hearing & Visually Handicapped Student Grant	10	\$17,100	\$1,710	0.01%
Indian Student Assistance Grant	47	\$47,300	\$1,006	0.02%
Minority Undergraduate Retention Grant	270	\$370,860	\$1,374	0.14%
Talent Incentive Program Grant	692	\$1,070,272	\$1,547	0.40%
Wisconsin Covenant - Foundation Grant	388	\$446,865	\$1,152	0.17%
Wisconsin Tuition Grant	10,778	\$27,094,691	\$2,514	10.07%
Loans	79	\$175,499	\$2,222	0.07%
Nursing Student Loan	79	\$175,499	\$2,222	0.07%
Total State Assistance through HEAB	12,264	\$29,222,587	\$2,383	10.86%
TOTAL STATE ASSISTANCE (HEAB AND OTHER)	12,393	\$29,611,299	\$2,389	11.00%
TOTAL NEED-BASED ASSISTANCE	73,495	\$269,009,334	\$3,660	100%

INDEPENDENT COLLEGES & UNIVERSITIES 10 Year History of Need-Based Financial Assistance

ACADEMIC YEAR	Number of Recipients	Average Cost	Average Family Contribution	Average Need	Average Need-Based Aid	Average Unmet Need
2003-04	21,187	\$22,361	\$7,653	\$14,707	\$9,291	\$5,416
2004-05	21,419	\$23,348	\$8,125	\$15,223	\$9,662	\$5,560
2005-06	21,812	\$23,232	\$9,710	\$13,522	\$8,941	\$4,581
2006-07	22,545	\$26,209	\$9,119	\$17,090	\$8,791	\$8,299
2007-08	21,416	\$27,438	\$8,429	\$19,009	\$9,875	\$9,134
2008-09	22,382	\$28,802	\$8,581	\$20,221	\$9,943	\$10,277
2009-10	23,238	\$29,896	\$8,310	\$21,586	\$10,362	\$11,224
2010-11	24,741	\$30,848	\$7,873	\$22,974	\$10,513	\$12,461
2011-12	24,289	\$31,903	\$7,948	\$23,955	\$10,549	\$13,405
2012-13	23,462	\$32,858	\$8,106	\$24,752	\$11,466	\$13,287

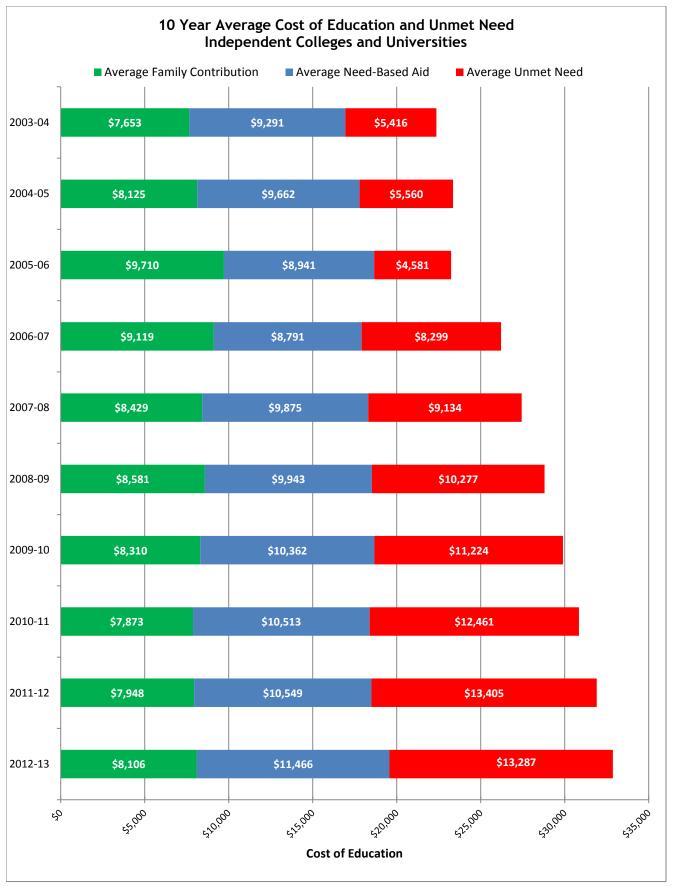
PERCENTAGES OF FINANCIAL AID SPENT

ACADEMIC		SOURCE ⁽¹⁾			TYPE ⁽²⁾	
YEAR	Federal	State	Institutional	Grants	Loans	Work-Study
2003-04	47.50%	11.96%	37.07%	63.46%	33.47%	2.53%
2004-05	46.17%	11.78%	38.79%	64.28%	32.43%	2.93%
2005-06	49.15%	14.03%	33.82%	61.68%	34.84%	3.25%
2006-07	52.45%	12.38%	32.38%	59.15%	36.54%	3.82%
2007-08	52.80%	12.64%	32.34%	58.94%	37.54%	3.24%
2008-09	53.94%	12.87%	31.49%	59.32%	36.98%	3.70%
2009-10	57.05%	11.45%	30.32%	60.69%	34.85%	4.46%
2010-11	57.87%	11.52%	29.31%	61.78%	33.92%	4.30%
2011-12	57.12%	10.90%	30.41%	60.69%	35.23%	4.08%
2012-13	51.59%	11.00%	35.30%	65.12%	31.03%	3.85%

(1) Does not include private assistance and unspecified "other" sources of aid.

(2) Does not include unspecified "other" types of aid.





Data provided by each Independent College or University.

INDEPENDENT COLLEGES & UNIVERSITIES

Expected Family Contribution (EFC) Ranges and Dependency Status of FAFSA Applicants

	% EFC	% EFC	%EFC	%EFC	%EFC	ST	ATUS	Number of
	\$0	\$1-1,999	\$2000- \$2,999	\$3,000- \$3,999	\$4,000+	Dependent	Independent	Applicants
Alverno College	51.45%	11.19%	4.23%	3.63%	29.50%	42.29%	57.71%	2,698
Bellin College of Nursing	28.85%	11.54%	3.85%	2.69%	53.08%	64.23%	35.77%	260
Beloit College	17.67%	6.33%	4.67%	4.67%	66.67%	85.67%	14.33%	300
Cardinal Stritch University	41.01%	11.37%	4.19%	3.87%	39.55%	22.42%	77.58%	3,077
Carroll College	14.67%	9.36%	5.19%	3.51%	67.27%	83.00%	17.00%	2,447
Carthage College	26.06%	10.48%	5.53%	3.59%	54.34%	65.83%	34.17%	1,393
Columbia College of Nursing	43.24%	12.16%	6.76%	5.41%	32.43%	32.43%	67.57%	74
Concordia University	33.74%	10.46%	3.71%	3.63%	48.46%	43.00%	57.00%	3,663
Edgewood College	24.07%	12.11%	4.60%	4.55%	54.68%	64.74%	35.26%	1,957
Lakeland College	32.96%	12.06%	5.01%	4.91%	45.07%	32.23%	67.77%	2,057
Lawrence University	10.66%	8.65%	4.43%	2.62%	73.64%	94.16%	5.84%	497
Maranatha Baptist Bible College	19.46%	27.15%	8.14%	9.05%	36.20%	79.64%	20.36%	221
Marian College	30.43%	11.28%	5.04%	4.62%	48.62%	57.08%	42.92%	1,666
Marquette University	19.04%	8.43%	3.13%	3.41%	66.00%	85.72%	14.28%	3,488
Milwaukee Institute of Art & Design	28.17%	14.17%	6.59%	3.95%	47.12%	78.58%	21.42%	607
Milwaukee School of Engineering	17.27%	9.07%	4.16%	3.98%	65.53%	77.14%	22.86%	1,610
Mount Mary College	45.09%	11.86%	4.28%	4.08%	34.69%	49.95%	50.05%	1,029
Northland College	27.81%	15.68%	2.96%	5.03%	48.52%	79.59%	20.41%	338
Northland International College	32.63%	26.32%	7.37%	3.16%	30.53%	68.42%	31.58%	95
Ripon College	11.03%	12.61%	5.44%	4.58%	66.33%	94.84%	5.16%	698
Saint Norbert College	8.11%	9.28%	3.76%	3.37%	75.47%	95.91%	4.09%	1,541
Silver Lake College	32.89%	10.63%	6.98%	2.33%	47.18%	41.20%	58.80%	301
Viterbo University	24.37%	11.80%	4.47%	4.95%	54.41%	55.07%	44.93%	1,678
Wisconsin Lutheran College	14.55%	9.79%	4.39%	4.77%	66.50%	82.69%	17.31%	797
Total Applicants	9,048	3,509	1,433	1,292	17,210	19,731	12,761	32,492
Average	27.85%	10.80%	4.41%	3.98%	52.97%	60.73%	39.27%	1,354

Year-end data includes Wisconsin resident undergraduates, awarded and unawarded, for the FAFSA filer's first school only.

TRIBAL COLLEGES

Need-Based Financial Assistance

Number of Students Receiving Nee	d-Based Financia	al Assistance		944
Total Cost of Education				\$11,175,707
- Expected Family Contribution (EFC)			\$492,751
= Total Need				\$10,682,956
Total Need				\$10,682,956
- Total Need-Based Assistance			-	\$4,915,156
= Total Unmet Need				\$5,767,800
	Number of Awards	Total Dollars	Average Award	% of Total Aid Spent
Total Federal Assistance	1,403	\$3,726,190	\$2,656	75.81%
Total Institutional Assistance	0	\$0	\$0	0.00%
Total Private Assistance	402	\$379,108	\$943	7.71%
Total State Assistance	723	809,858	\$1,120	16.48%
Total Need-Based Assistance	2,528	\$4,915,156	\$1,944	100.00%
State				
16.48%				
Private 7.71% Institutional 0.00%			Eade	
			- i cuc	eral

Data provided by each Tribal College.

Prepared by the State of Wisconsin Higher Educational Aids Board - 2/10/2014

TRIBAL COLLEGES

Breakdown of Need-Based Financial Assistance Spent

Federal Assistance	Number of Awards	Total Dollars	Average Award	% of Total Aid Spent
Employment	30	\$36,041	\$1,201	0.73%
Federal Work Study	30	\$36,041	\$1,201	0.73%
Grants	1,373	\$3,690,149	\$2,688	75.08%
Bureau of Indian Affairs Grants	379	\$962,333	\$2,539	19.58%
Pell Grant	884	\$2,681,533	\$3,033	54.56%
Supplemental Educational Opportunity Grant	110	\$46,283	\$421	0.94%
Total Federal Assistance	1,403	3,726,190	\$2,656	75.81%
Institutional Assistance	Number of Awards	Total Dollars	Average Award	% of Total Aid Spent
Grants	0	\$0	\$0	0.00%
Total Institutional Assistance	0	\$0	\$0	0.00%
Private Assistance	Number of Awards	Total Dollars	Average Award	% of Total Aid Spent
Private Grants and Scholarships	402	\$379,108	\$943	7.71%
Total Private Assistance	402	\$379,108	\$943	7.71%
State Assistance Administered by Other Agencies	Number of Awards	Total Dollars	Average Award	% of Total Aid Spent
DVR - Department of Vocational Rehab	4	\$7,720	\$1,930	0.16%
Total State Assistance from Other Agencies	4	\$7,720	\$1,930	0.16%
State Assistance Administered by HEAB	Number of Awards	Total Dollars	Average Award	% of Total Aid Spent
Grants	713	\$787,138	\$1,104	16.01%
Indian Student Assistance Grant	282	\$228,423	\$810	4.65%
Minority Undergraduate Retention Grant	42	\$38,063	\$906	0.77%
Talent Incentive Program Grant	38	\$52,200	\$1,374	1.06%
Wisconsin Covenant - Foundation Grant	2	\$2,500	\$1,250	0.05%
Wisconsin Higher Education Grant	349	\$465,952	\$1,335	9.48%
Loans	6	\$15,000	\$2,500	0.31%
Nursing Student Loan	6	\$15,000	\$2,500	0.31%
Total HEAB State Assistance	719	\$802,138	\$1,116	16.32%
TOTAL STATE ASSISTANCE (HEAB AND OTHER)	723	\$809,858	\$1,120	16.48%
TOTAL NEED-BASED ASSISTANCE	2,528	\$4,915,156	\$1,944	100.00%

Data provided by each Tribal College.

TRIBAL COLLEGES

ACADEMIC YEAR	Number of Recipients	Average Cost	Average Family Contribution	Average Need	Average Need-Based Aid	Average Unmet Need
2003-04	714	\$11,745	\$828	\$10,917	\$5,214	\$5,703
2004-05	681	\$10,861	\$1,462	\$9,399	\$5,886	\$3,513
2005-06	924	\$10,587	\$1,648	\$8,939	\$3,537	\$5,402
2006-07	863	\$10,821	\$1,018	\$9,803	\$5,350	\$4,453
2007-08	728	\$12,369	\$622	\$11,747	\$6,422	\$5,325
2008-09	709	\$12,274	\$935	\$11,339	\$7,435	\$3,905
2009-10	1148	\$12,320	\$638	\$11,682	\$5,337	\$6,345
2010-11	960	\$10,859	\$693	\$10,166	\$6,141	\$4,026
2011-12	991	\$11,002	\$506	\$10,496	\$5,859	\$4,636
2012-13	944	\$11,839	\$522	\$11,317	\$5,207	\$6,110

10 Year History of Need-Based Financial Assistance

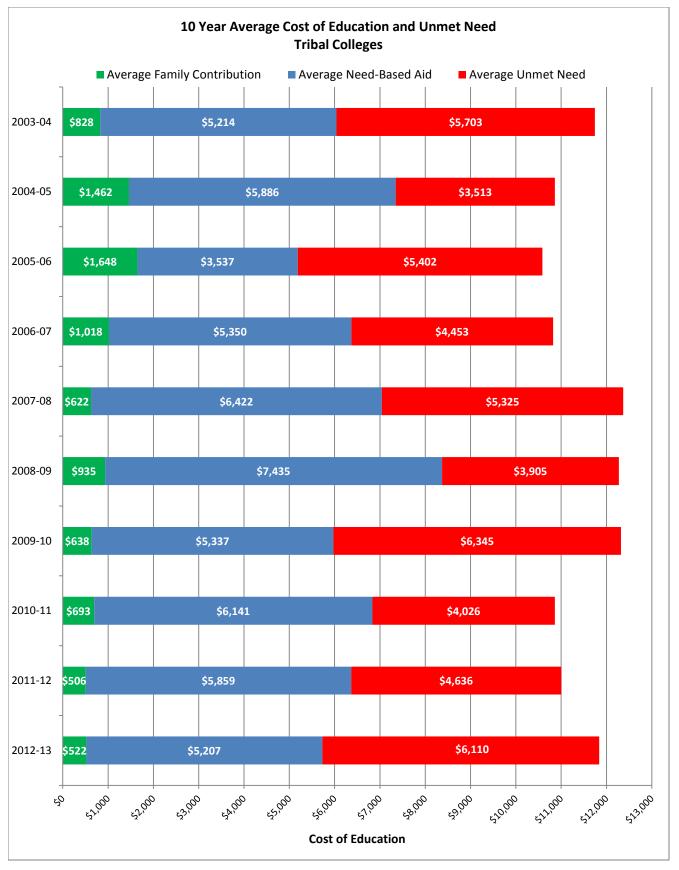
PERCENTAGES OF FINANCIAL AID SPENT

ACADEMIC		SOURCE ⁽¹⁾			TYPE (2)	
YEAR	Federal	State	Institutional	Grants	Loans	Work-Study
2003-04	65.29%	25.24%	0.00%	92.58%	0.00%	0.99%
2004-05	70.67%	22.49%	0.00%	96.21%	0.00%	0.89%
2005-06	65.25%	27.46%	0.00%	92.30%	0.00%	0.95%
2006-07	73.35%	20.06%	0.00%	95.65%	0.00%	0.80%
2007-08	73.02%	19.46%	0.00%	93.78%	0.00%	0.93%
2008-09	67.75%	17.13%	2.53%	99.18%	0.00%	0.82%
2009-10	78.99%	13.84%	0.00%	98.97%	0.00%	1.03%
2010-11	78.12%	15.71%	88.00%	99.28%	0.20%	0.72%
2011-12	71.47%	13.90%	10.34%	99.06%	0.20%	0.74%
2012-13	75.81%	16.48%	0.00%	98.96%	0.31%	0.73%

(1) Does not include private assistance and unspecified "other" sources of aid.

(2) Does not include unspecified "other" types of aid.

EXHIBIT T



Data provided by each Tribal College.

TRIBAL COLLEGES

Expected Family Contribution (EFC) Ranges and Dependency Status of FAFSA Applicants

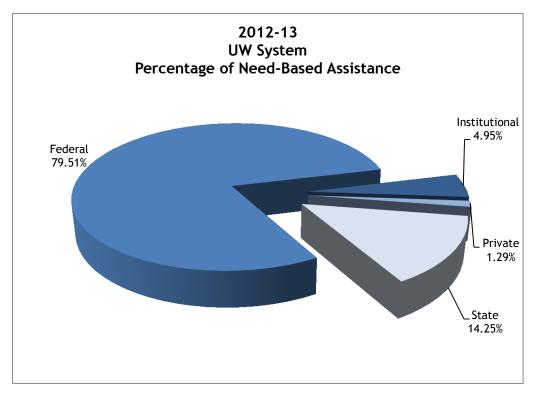
	% EFC \$0	% EFC \$1-1,999	%EFC \$2000-	- /	%EFC \$4,000+	-	ATUS Independent	Number of Applicants
			\$2,999	\$3,999				
College of the Menominee Nation	74.25%	9.32%	2.66%	1.89%	11.88%	16.65%	83.35%	901
Lac Courte Oreilles Ojibwa Community College	80.29%	6.45%	3.23%	1.61%	8.42%	14.16%	85.84%	558
Total Applicants	1,117	120	42	26	154	229	1,230	1,459
Average	76.56%	8.22%	2.88%	1.78%	10.56%	15.70%	84.30%	730

Year-end data includes Wisconsin resident undergraduates, awarded and unawarded, for the FAFSA filer's first school only.

2012-13 UNIVERSITY OF WISCONSIN SYSTEM Need-Based Financial Assistance

Number of Students Receiving Need-Based Financial Assistance	72,352		
Total Cost of Education	\$1,409,618,058		
- Expected Family Contribution (EFC)	- \$425,952,052		
= Total Need	\$983,666,006		
Total Need	\$983,666,006		
- Total Need-Based Assistance	- \$562,364,341		
= Total Unmet Need	\$421,301,665		

	Number of Awards	Total Dollars	Average Award	% of Total Aid Spent
Total Federal Assistance	134,919	\$447,154,778	\$3,314	79.51%
Total Institutional Assistance	11,539	\$27,864,781	\$2,415	4.95%
Total Private Assistance	2,839	\$7,230,290	\$2,547	1.29%
Total State Assistance	52,518	80,114,492	\$1,525	14.25%
Total Need-Based Assistance	201,815	\$562,364,341	\$2,787	100.00%



2012-13 UNIVERSITY OF WISCONSIN SYSTEM Breakdown of Need-Based Financial Assistance Spent

of Awards Dollars Award Aid Spent Employment 6,434 \$9,794,871 \$1,522 1.74% Federal Work Study 6,434 \$9,794,871 \$1,522 1.74% Grants 56,006 \$173,130,170 \$3,091 30,77% Bureau of Indian Affairs Grants 343 \$2,224,343 \$6,485 0.40% Pell Grants 41,952 \$160,873,372 \$3,835 2.8.61% Other Federal Crants 72,27 \$1,785,026 \$2,472 0.32% Supplemental Educational Opportunity Grants 72,89 \$263,733 \$1,926 4.04% Stafford Loans 72,479 \$264,229,737 \$3,646 46.99% 227,035,233 \$1,926 4.04% Stafford Loans 60,341 \$240,427,209 \$3,984 42,75% Total Award Aid Spent Institutional Assistance 115,39 \$27,864,781 \$2,415 4.95% Total Grants 11,539 \$27,864,781 \$2,415 4.95% Total Frivate	Federal Assistance	Number	Total	Average	% of Total
Federal Work Study 6,434 \$9,794,871 \$1,522 1.74% Grants 56,006 \$173,130,170 \$3,091 30.79% Bureau of Indian Affairs Grants 343 \$2,224,384 \$6,485 0.40% Pell Grants 41,952 \$160,873,372 \$3,835 28.61% Other Federal Grants 72,2 \$1,785,026 \$2,472 0.32% Supplemental Educational Opportunity Grants 12,999 \$8,247,388 \$635 1.47% Loans 72,479 \$264,229,737 \$3,646 46.99% Other Federal Loans 348 1,099,005 \$3,158 0.20% Prekins Loans 60,341 \$240,427,209 \$3,984 42.75% Total Federal Assistance 14,919 \$447,154,778 \$3,314 79.51% Institutional Assistance 11,539 \$27,864,781 \$2,415 4.95% Total Institutional Assistance 11,539 \$27,864,781 \$2,415 4.95% Total Institutional Assistance 2,839 \$7,230,290 \$2,547 1.29% <th></th> <th>of Awards</th> <th>Dollars</th> <th></th> <th>Aid Spent</th>		of Awards	Dollars		Aid Spent
Grants 56,006 \$173,130,170 \$3,091 30.79% Bureau of Indian Alfairs Grants 343 \$2,224,384 \$6,485 0.40% Pell Grants 12,999 \$8,247,388 \$6,485 0.40% Supplemental Educational Opportunity Grants 12,999 \$8,247,388 \$635 1.47% Supplemental Educational Opportunity Grants 12,999 \$8,247,388 \$635 1.47% Leans 72,479 \$246,4229,737 \$3,646 46,99% Other Federal Loans 348 1,099,005 \$3,158 0.20% Stafford Loans 60,341 \$240,427,209 \$3,984 42,75% Total Federal Assistance 13,519 \$27,864,781 \$2,415 4,95% Institutional Assistance 11,539 \$27,864,781 \$2,415 4,95% Private Assistance 2,839 \$7,230,290 \$2,547 1.29% State Assistance Number Total Average % of Total Administered by Other Agencies 16,888 \$16,774,919 \$299 \$2,547	Employment	•			
Bureau of Indian Affairs Grants 343 \$2,224,384 \$6,485 0.40% Pell Grants 41,952 \$160,873,372 \$3,835 28,61% Supplemental Educational Opportunity Grants 12,989 \$8,247,388 \$635 1.47% Supplemental Educational Opportunity Grants 12,989 \$8,247,388 \$635 1.47% Loans 72,479 \$264,229,737 \$3,646 46.99% Other Federal Loans 348 1.099,005 \$3,158 0.20% Perkins Loans 11,790 \$22,703,523 \$1,926 4.04% Stafford Loans 60,341 \$240,427,209 \$3,184 79,51% Institutional Assistance 134,919 \$447,154,778 \$3,314 79,51% Institutional Assistance 11,539 \$27,864,781 \$2,415 4,95% Total Average % of Total Average % of Total Area Assistance 2,839 \$7,230,290 \$2,457 1.29% Total for Wisconsin Scholars 2,839 \$7,230,290 \$2,547 1.29%	Federal Work Study	,			
Pell Grants 41,952 \$160,873,372 \$3,835 28.61% Other Federal Grants 722 \$1,785,026 \$2,472 0.32% Supplemental Educational Opportunity Grants 12,989 \$8,247,388 \$635 1.47% Loans 72,479 \$264,229,737 \$3,646 46,99% Other Federal Loans 0.341 \$240,427,09 \$3,884 42.75% Stafford Loans 60,341 \$240,427,09 \$3,884 42.75% Total Federal Assistance 134,919 \$447,154,778 \$3,314 79.51% Institutional Assistance 11,539 \$27,864,781 \$2,415 4.95% Total Institutional Assistance 11,539 \$27,864,781 \$2,415 4.95% Private Assistance 2,839 \$7,230,290 \$2,547 1.29% State Assistance 2,839 \$7,230,290 \$2,547 1.29% Catal Private Assistance 2,839 \$7,230,290 \$2,547 1.29% State Assistance Aumade Addid Spent Audid Spent L	Grants				
Other Federal Grants 722 \$1,785,026 \$2,472 0.32% Supplemental Educational Opportunity Grants 12,989 \$8,247,388 \$635 1.47% Other Federal Loans 348 1,099,005 \$3,158 0.20% Perkins Loans 11,790 \$224,229,737 \$3,646 46.99% Other Federal Loans 348 1,099,005 \$3,158 0.20% Stafford Loans 60,341 \$240,427,209 \$3,984 42.75% Total Federal Assistance 134,919 \$447,154,778 \$3,314 79,51% Institutional Assistance 11,539 \$27,864,781 \$2,415 4.95% Total Institutional Assistance 11,539 \$27,864,781 \$2,415 4.95% Private Assistance 0 Owards Dollars Award Aid Spent Fund for Wisconsin Scholars 2,839 \$7,230,290 \$2,547 1.29% State Assistance Number Total Average % of Total Administered by Other Agencies 16,888 \$16,779,255 \$1,93	Bureau of Indian Affairs Grants	343			
Supplemental Educational Opportunity Grants 12,989 \$8,247,388 \$635 1.47% Loans 72,479 \$264,229,737 \$3,646 46,99% Other Federal Loans 348 1,099,005 \$3,158 0.20% Perkins Loans 11,790 \$522,703,523 \$1,926 4.04% Stafford Loans 60,341 \$240,427,209 \$3,984 42.75% Total Federal Assistance 134,919 \$447,154,778 \$3,314 79.51% Institutional Assistance 11,539 \$27,864,781 \$2,415 4.95% Total Institutional Assistance 11,539 \$27,864,781 \$2,415 4.95% Private Assistance 0.839 \$7,230,290 \$2,547 1.29% State Assistance 2,839 \$7,230,290 \$2,547 1.29% <t< td=""><td>Pell Grants</td><td></td><td></td><td></td><td>28.61%</td></t<>	Pell Grants				28.61%
Loans 72,479 \$264,229,737 \$3,646 46,99% Other Federal Loans 348 1,099,005 \$3,158 0.20% Perkins Loans 60,341 \$2240,427,209 \$3,984 42.75% Stafford Loans 03,415 \$240,427,209 \$3,984 42.75% Total Federal Assistance 134,919 \$447,154,778 \$3,314 79.51% Institutional Assistance 0f Awards Dollars Award Aid Spent Grants 11,539 \$27,864,781 \$2,415 4.95% Total Institutional Assistance 11,539 \$27,864,781 \$2,415 4.95% Find for Wisconsin Scholars 2,839 \$7,230,290 \$2,547 1.29% State Assistance 2,839 \$7,230,290 \$2,547 1.29% State Assistance 0 Awards Dollars Award Aid Spent Lawron Grant 3,400 \$6,579,255 \$1,935 1.17% 1.29% State Assistance Number Total Average % of Total	Other Federal Grants	722			0.32%
Other Federal Loans 348 1,099,005 \$3,158 0.20% Perkins Loans 11,790 \$22,703,523 \$1,926 4.04% Stafford Loans 60,341 \$22,03,523 \$1,926 4.04% Cital Federal Assistance 60,341 \$22,03,523 \$3,984 42.75% Total Federal Assistance 13,4919 \$447,154,778 \$3,314 79.51% Institutional Assistance 11,539 \$27,864,781 \$2,415 4.95% Total Institutional Assistance 11,539 \$27,864,781 \$2,415 4.95% Private Assistance 11,539 \$27,864,781 \$2,415 4.95% Private Assistance 2,839 \$7,230,290 \$2,547 1.29% Total Private Assistance 2,839 \$7,230,290 \$2,547 1.29% State Assistance Number Total Average % of Total Administered by Other Agencies 1,68 \$2,469,900 \$2,115 0.44% Other Grants 1,68 \$1,697,97,255 \$1,935 1.17% <tr< td=""><td>Supplemental Educational Opportunity Grants</td><td></td><td></td><td></td><td>1.47%</td></tr<>	Supplemental Educational Opportunity Grants				1.47%
Perkins Loans 11,790 \$22,703,523 \$1,926 4.04% Stafford Loans 60,341 \$240,427,209 \$3,984 42.75% Total Federal Assistance 134,919 \$447,154,778 \$3,314 79.51% Institutional Assistance Number Total Average % of Total Grants 11,539 \$27,864,781 \$2,415 4.95% Total Institutional Assistance 11,539 \$27,864,781 \$2,415 4.95% Private Assistance 11,539 \$27,864,781 \$2,415 4.95% Private Assistance 11,539 \$27,864,781 \$2,415 4.95% Private Assistance 2,839 \$7,202,90 \$2,547 1.29% State Assistance 2,839 \$7,230,290 \$2,547 1.29% State Assistance Number Total Average % of Total Administered by Other Agencies 66 Awards Dollars Award Aid Spent Lawton Grant 3,400 \$6,579,255 \$1,935 1.17% Tot	Loans	72,479	\$264,229,737	\$3,646	46.99%
Stafford Loans 60,341 \$240,427,209 \$3,984 42.75% Total Federal Assistance 134,919 \$447,154,778 \$3,314 79.51% Institutional Assistance 0 Average of Awards Dollars Award Aid Spent Grants 11,539 \$27,864,781 \$2,415 4.95% Total Institutional Assistance 11,539 \$27,864,781 \$2,415 4.95% Private Assistance Number Total Average % of Total of Awards Dollars Award Aid Spent Fund for Wisconsin Scholars 2,839 \$7,230,290 \$2,547 1.29% State Assistance Number Total Average % of Total Administered by Other Agencies 0 Awards Dollars Award Aid Spent UW Tuition Increase Grant 1,168 \$2,469,900 \$2,151 0.44% UW Tuition Increase Grant 12,320 \$7,695,764 \$625 1.37% Total State Assistance from Other Agencies 16,888 \$16,744,919 \$992 2.98%	Other Federal Loans	348	1,099,005	\$3,158	0.20%
Total Federal Assistance 134,919 \$447,154,778 \$3,314 79,51% Institutional Assistance of Awards Dollars Award Aid Spent Grants 11,539 \$27,864,781 \$2,415 4.95% Total Institutional Assistance 11,539 \$27,864,781 \$2,415 4.95% Total Institutional Assistance 11,539 \$27,864,781 \$2,415 4.95% Private Assistance Number Total Average % of Total Fund for Wisconsin Scholars 2,839 \$7,230,290 \$2,547 1.29% State Assistance 2,839 \$7,230,290 \$2,547 1.29% State Assistance 0flars Award Aid Spent Administered by Other Agencies of Awards Dollars Award Aid Spent Lawton Grant 1,168 \$2,469,900 \$2,115 0.44% UW Tuition Increase Grant 12,320 \$7,695,764 \$625 1.37% Total State Assistance from Other Agencies 16,888 \$16,744,919 \$992 2.98%	Perkins Loans	11,790	\$22,703,523	\$1,926	4.04%
Institutional AssistanceNumber of AwardsTotal DollarsAverage Award% of Total Aid SpentGrants11,539\$27,864,781\$2,4154.95%Total Institutional Assistance11,539\$27,864,781\$2,4154.95%Private Assistance11,539\$27,864,781\$2,4154.95%Private Assistance0AwardsDollarsAwardAid SpentFund for Wisconsin Scholars2,839\$7,230,290\$2,5471.29%Total Private Assistance2,839\$7,230,290\$2,5471.29%State Assistance0,839\$7,230,290\$2,5471.29%State Assistance3,400\$6,579,255\$1,9351.17%Other Grant3,400\$6,579,255\$1,9351.17%Other Grants1,168\$2,469,900\$2,1150.44%UW Tutiton Increase Grant12,320\$7,695,764\$6251.37%Total State AssistanceNumber of AwardsTotal DollarsAverage 	Stafford Loans	60,341	\$240,427,209	\$3,984	42.75%
Institutional Assistanceof AwardsDollarsAwardAid SpentGrants11,539\$27,864,781\$2,4154.95%Total Institutional Assistance11,539\$27,864,781\$2,4154.95%Private Assistance11,539\$27,864,781\$2,4154.95%Private Assistance0f AwardsDollarsAwardAid SpentFund for Wisconsin Scholars2,839\$7,230,290\$2,5471.29%Total Private Assistance2,839\$7,230,290\$2,5471.29%State AssistanceNumberTotalAverage% of TotalAdministered by Other Agenciesof AwardsDollarsAwardAid SpentLawton Grant3,400\$6,579,255\$1,9351.17%Other Grants1,168\$2,469,900\$2,1150.44%UW Tuition Increase Grant12,320\$7,695,764\$6251.37%Total State AssistanceNumberTotalAverage% of TotalAdministered by HEABof AwardsDollarsAwardAid SpentGrants35,609\$63,316,973\$1,77811.26%Hearing & Visually Handicapped Student Grant36\$59,400\$1,6500.01%Indian Student Assistance Grant1,7481,964,920\$1,1240.35%Wisconsin Covenant - Foundation Grant1,7481,964,920\$1,1240.35%Wisconsin Higher Education Grant1,7481,964,920\$1,240.35%Wisconsin Higher Education Grant31,769\$5	Total Federal Assistance	134,919	\$447,154,778	\$3,314	79.51%
of AwardsDollarsAwardAid SpentGrants11,539\$27,864,781\$2,4154.95%Total Institutional Assistance11,539\$27,864,781\$2,4154.95%Private AssistanceNumberTotalAverage% of TotalPrivate Assistance2,839\$7,230,290\$2,5471.29%Total Private Assistance2,839\$7,230,290\$2,5471.29%Total Private Assistance2,839\$7,230,290\$2,5471.29%State AssistanceNumberTotalAverage% of TotalAdministered by Other Agenciesof AwardsDollarsAwardAid SpentLawton Grant3,400\$6,579,255\$1,9351.17%Other Grants1,168\$2,469,900\$2,1150.44%UW Tuition Increase Grant12,320\$7,695,764\$6251.37%Total State Assistance from Other Agencies16,888\$16,7744,919\$9922.98%State AssistanceNumberTotalAverage% of TotalAdministered by HEABof AwardsDollarsAwardAid SpentGrants35,609\$63,316,973\$1,77811.26%Hearing & Visually Handicapped Student Grant31,769\$52,200\$2,5050.01%Indian Student Assistance Grant223\$224,257\$1,0060.04%Talent Incentive Program Grant1,7481,964,920\$1,1240.35%Wisconsin Higher Education Grant1,7481,964,920\$1,240.35%		Number	Total	Average	% of Total
Total Institutional Assistance11,539\$27,864,781\$2,4154.95%Private AssistanceNumber of AwardsTotal DollarsAverage Award% of Total Aid SpentFund for Wisconsin Scholars2,839\$7,230,290\$2,5471.29%Total Private Assistance2,839\$7,230,290\$2,5471.29%Total Private Assistance2,839\$7,230,290\$2,5471.29%State Assistance0 f AwardsDollarsAwardAid SpentAdministered by Other Agenciesof AwardsDollarsAwardAid SpentLawton Grant3,400\$6,579,255\$1,9351.17%Other Grants1,168\$2,469,900\$2,1150.44%UW Tuition Increase Grant12,320\$7,695,764\$6251.37%Total State Assistance from Other Agencies16,888\$16,744,919\$9922.98%State Assistance Grant35,609\$63,316,973\$1,77811.26%Hearing & Visually Handicapped Student Grant36\$59,400\$1,6500.01%Indian Student Assistance Grant1,833\$2,772,061\$1,5120.49%Wisconsin Greant1,7481,964,920\$1,15120.49%Wisconsin Higher Education Grant1,7481,964,920\$1,1240.35%Usionsin Higher Education Grant21\$52,600\$2,5050.01%Nursing Student Loan21\$52,600\$2,5050.01%Total HEAB State Assistance35,630\$63,369,573\$1,77911	Institutional Assistance	of Awards	Dollars	Award	Aid Spent
Private AssistanceNumber of AwardsTotal DollarsAverage Award% of Total Aid SpentFund for Wisconsin Scholars2,839\$7,230,290\$2,5471.29%Total Private Assistance2,839\$7,230,290\$2,5471.29%State Assistance2,839\$7,230,290\$2,5471.29%State Assistance0Number Mariant State AssistanceAverage Award% of Total Average AwardAdministered by Other Agencies0Awards DollarsDollarsAward Aid SpentLawton Grant3,400\$6,579,255\$1,9351.17% 0.44%UW Tuition Increase Grant12,320\$7,695,764\$6251.37% 0.44%UW Tuition Increase Grant12,320\$7,695,764\$6251.37% 0.44%State AssistanceNumber of AwardsTotal DollarsAverage Award% of Total Aid SpentAdministered by HEABOf AwardsDollarsAward Aid SpentAid SpentGrants16,888\$16,744,919\$9922.98%State AssistanceNumber of AwardsDollarsAward Aid SpentAdministered by HEABOf AwardsDollarsAward Aid SpentGrants16,888\$16,744,919\$9922.98%State Assistance Grant223\$22,22,257\$1,0060.01%Indian Student Assistance Grant23\$22,72,061\$1,5120.49%Ilearing & Visually Handicapped Student Grant1,7481,964,920\$1,1240.35%	Grants	11,539	\$27,864,781	\$2,415	4.95%
Private Assistanceof AwardsDollarsAwardAid SpentFund for Wisconsin Scholars2,839\$7,230,290\$2,5471.29%Total Private Assistance2,839\$7,230,290\$2,5471.29%State Assistance2,839\$7,230,290\$2,5471.29%State AssistanceNumberTotalAverage% of TotalAdministered by Other Agenciesof AwardsDollarsAwardAid SpentLawton Grant3,400\$6,579,255\$1,9351.17%Other Grants1,168\$2,469,900\$2,1150.44%UW Tuition Increase Grant12,320\$7,695,764\$6251.37%Total State Assistance from Other Agencies16,888\$16,744,919\$9922.98%State AssistanceNumberTotalAverage% of TotalAdministered by HEABof AwardsDollarsAwardAid SpentGrants35,609\$63,316,973\$1,77811.26%Hearing & Visually Handicapped Student Grant36\$59,400\$1,6500.01%Indian Student Assistance Grant1,7481,964,920\$1,1240.35%Wisconsin Covenant - Foundation Grant1,7481,964,920\$1,1240.35%Wisconsin Higher Education Grant21\$52,600\$2,5050.01%Nursing Student Loan21\$52,600\$2,5050.01%Total HEAB State Assistance35,630\$63,369,573\$1,77911.27%TOTAL STATE ASSISTANCE (HEAB AND OTHER)52,518	Total Institutional Assistance	11,539	\$27,864,781	\$2,415	4.95%
Private Assistanceof AwardsDollarsAwardAid SpentFund for Wisconsin Scholars2,839\$7,230,290\$2,5471.29%Total Private Assistance2,839\$7,230,290\$2,5471.29%State Assistance2,839\$7,230,290\$2,5471.29%State AssistanceNumberTotalAverage% of TotalAdministered by Other Agenciesof AwardsDollarsAwardAid SpentLawton Grant3,400\$6,579,255\$1,9351.17%Other Grants1,168\$2,469,900\$2,1150.44%UW Tuition Increase Grant12,320\$7,695,764\$6251.37%Total State Assistance from Other Agencies16,888\$16,744,919\$9922.98%State AssistanceNumberTotalAverage% of TotalAdministered by HEABof AwardsDollarsAwardAid SpentGrants35,609\$63,316,973\$1,77811.26%Hearing & Visually Handicapped Student Grant36\$59,400\$1,6500.01%Indian Student Assistance Grant1,7481,964,920\$1,1240.35%Wisconsin Covenant - Foundation Grant1,7481,964,920\$1,1240.35%Wisconsin Higher Education Grant21\$52,600\$2,5050.01%Nursing Student Loan21\$52,600\$2,5050.01%Total HEAB State Assistance35,630\$63,369,573\$1,77911.27%TOTAL STATE ASSISTANCE (HEAB AND OTHER)52,518	N · · · · ·	Number	Total	Average	% of Total
Total Private Assistance 2,839 \$7,230,290 \$2,547 1.29% State Assistance Number Total Average % of Total Administered by Other Agencies 0f Awards Dollars Award Aid Spent Lawton Grant 3,400 \$6,579,255 \$1,935 1.17% Other Grants 1,168 \$2,469,900 \$2,115 0.44% UW Tuition Increase Grant 12,320 \$7,695,764 \$625 1.37% Total State Assistance from Other Agencies 16,888 \$16,744,919 \$992 2.98% State Assistance Number Total Average % of Total Administered by HEAB of Awards Dollars Award Aid Spent Grants 35,609 \$63,316,973 \$1,778 11.26% Hearing & Visually Handicapped Student Grant 36 \$59,400 \$1,650 0.01% Idiain Student Assistance Grant 223 \$224,257 \$1,006 0.04% Talent Incentive Program Grant 1,833 \$2,772,061 \$1,512 <t< td=""><td>Private Assistance</td><td>of Awards</td><td>Dollars</td><td>-</td><td>Aid Spent</td></t<>	Private Assistance	of Awards	Dollars	-	Aid Spent
State Assistance Administered by Other AgenciesNumber of AwardsTotal DollarsAverage Award% of Total Aid SpentLawton Grant Uther Grants3,400\$6,579,255\$1,9351.17% 0.44%UW Tuition Increase Grant12,320\$7,695,764\$6251.37%Total State Assistance from Other Agencies16,888\$16,744,919\$9922.98%State Assistance Administered by HEABNumber of AwardsTotal DollarsAverage Award% of Total Aid SpentGrants Hearing & Visually Handicapped Student Grant Indian Student Assistance Grant35,609\$63,316,973\$1,77811.26% Hearing & S2,42757\$1,0060.04% 0.01%Talent Incentive Program Grant1,7481,964,920\$1,1240.35% 0.35%0.01% 0.01%Wisconsin Covenant - Foundation Grant31,769\$58,296,335\$1,83510.37% 0.01%Loans21\$52,600\$2,5050.01% 0.01%Nursing Student Loan21\$52,600\$2,5050.01% 0.01%Total HEAB State Assistance35,630\$63,369,573\$1,77911.27%TOTAL STATE ASSISTANCE (HEAB AND OTHER)52,518\$80,114,492\$1,52514.25%	Fund for Wisconsin Scholars	2,839	\$7,230,290	\$2,547	1.29%
Administered by Other Agencies of Awards Dollars Award Aid Spent Lawton Grant 3,400 \$6,579,255 \$1,935 1.17% Other Grants 1,168 \$2,469,900 \$2,115 0.44% UW Tuition Increase Grant 12,320 \$7,695,764 \$625 1.37% Total State Assistance from Other Agencies 16,888 \$16,744,919 \$992 2.98% State Assistance Number Total Average % of Total Administered by HEAB of Awards Dollars Award Aid Spent Grants 35,609 \$63,316,973 \$1,778 11.26% Hearing & Visually Handicapped Student Grant 36 \$59,400 \$1,650 0.01% Indian Student Assistance Grant 223 \$224,257 \$1,006 0.04% Visconsin Covenant - Foundation Grant 1,748 1,964,920 \$1,124 0.35% Wisconsin Higher Education Grant 31,769 \$58,260,335 \$1,835 10.37% Nursing Student Loan 21 \$52,600 \$2,505 <td>Total Private Assistance</td> <td>2,839</td> <td>\$7,230,290</td> <td>\$2,547</td> <td>1.29%</td>	Total Private Assistance	2,839	\$7,230,290	\$2,547	1.29%
Lawton Grant 3,400 \$6,579,255 \$1,935 1.17% Other Grants 1,168 \$2,469,900 \$2,115 0.44% UW Tuition Increase Grant 12,320 \$7,695,764 \$625 1.37% Total State Assistance from Other Agencies 16,888 \$16,744,919 \$992 2.98% State Assistance Number Total Average % of Total Administered by HEAB 0f Awards Dollars Award Aid Spent Grants 35,609 \$63,316,973 \$1,778 11.26% Hearing & Visually Handicapped Student Grant 36 \$59,400 \$1,650 0.01% Indian Student Assistance Grant 223 \$224,257 \$1,006 0.04% Talent Incentive Program Grant 1,833 \$2,772,061 \$1,512 0.49% Wisconsin Covenant - Foundation Grant 1,748 1,964,920 \$1,124 0.35% Wisconsin Higher Education Grant 31,769 \$58,296,335 \$1,835 10.37% Loans 21 \$52,600 \$2,505 0.01% Nursing Student Loan 21 \$52,600 \$2,505<	State Assistance	Number	Total	Average	% of Total
Other Grants 1,168 \$2,469,900 \$2,115 0.44% UW Tuition Increase Grant 12,320 \$7,695,764 \$625 1.37% Total State Assistance from Other Agencies 16,888 \$16,744,919 \$992 2.98% State Assistance Number Total Average % of Total Administered by HEAB of Awards Dollars Award Aid Spent Grants 35,609 \$63,316,973 \$1,778 11.26% Hearing & Visually Handicapped Student Grant 36 \$59,400 \$1,650 0.01% Indian Student Assistance Grant 223 \$224,257 \$1,006 0.04% Talent Incentive Program Grant 1,833 \$2,772,061 \$1,512 0.49% Wisconsin Covenant - Foundation Grant 1,748 1,964,920 \$1,124 0.35% Nursing Student Loan 21 \$52,600 \$2,505 0.01% Nursing Student Loan 21 \$52,600 \$2,505 0.01% Total HEAB State Assistance 35,630 \$63,369,573 \$1,779	Administered by Other Agencies	of Awards	Dollars	Award	Aid Spent
UW Tuition Increase Grant 12,320 \$7,695,764 \$625 1.37% Total State Assistance from Other Agencies 16,888 \$16,744,919 \$992 2.98% State Assistance Number Total Average % of Total Administered by HEAB of Awards Dollars Award Aid Spent Grants 35,609 \$63,316,973 \$1,778 11.26% Hearing & Visually Handicapped Student Grant 36 \$59,400 \$1,650 0.01% Indian Student Assistance Grant 223 \$224,257 \$1,006 0.04% Talent Incentive Program Grant 1,833 \$2,772,061 \$1,512 0.49% Wisconsin Covenant - Foundation Grant 1,748 1,964,920 \$1,124 0.35% Wisconsin Higher Education Grant 21 \$52,600 \$2,505 0.01% Nursing Student Loan 21 \$52,600 \$2,505 0.01% Total HEAB State Assistance 35,630 \$63,369,573 \$1,779 11.27% TOTAL STATE ASSISTANCE (HEAB AND OTHER) 52,518 \$80,	Lawton Grant	3,400	\$6,579,255	\$1,935	1.17%
Total State Assistance from Other Agencies 16,888 \$16,744,919 \$992 2.98% State Assistance Administered by HEAB Number of Awards Total Dollars Average Award % of Total Aid Spent Grants 35,609 \$63,316,973 \$1,778 11.26% Hearing & Visually Handicapped Student Grant 36 \$59,400 \$1,650 0.01% Indian Student Assistance Grant 223 \$224,257 \$1,006 0.04% Talent Incentive Program Grant 1,833 \$2,772,061 \$1,512 0.49% Wisconsin Covenant - Foundation Grant 31,769 \$58,296,335 \$1,835 10.37% Loans 21 \$52,600 \$2,505 0.01% Nursing Student Loan 21 \$52,600 \$2,505 0.01% Total HEAB State Assistance 35,630 \$63,369,573 \$1,779 11.27% TOTAL STATE ASSISTANCE (HEAB AND OTHER) 52,518 \$80,114,492 \$1,525 14.25%	Other Grants	1,168	\$2,469,900	\$2,115	0.44%
State Assistance Administered by HEABNumber of AwardsTotal DollarsAverage Award% of Total Aid SpentGrants35,609\$63,316,973\$1,77811.26%Hearing & Visually Handicapped Student Grant36\$59,400\$1,6500.01%Indian Student Assistance Grant223\$224,257\$1,0060.04%Talent Incentive Program Grant1,833\$2,772,061\$1,5120.49%Wisconsin Covenant - Foundation Grant1,7481,964,920\$1,1240.35%Wisconsin Higher Education Grant31,769\$58,296,335\$1,83510.37%Loans21\$52,600\$2,5050.01%Nursing Student Loan21\$52,600\$2,5050.01%TOTAL STATE ASSISTANCE (HEAB AND OTHER)52,518\$80,114,492\$1,52514.25%	UW Tuition Increase Grant	12,320	\$7,695,764	\$625	1.37%
Administered by HEABof AwardsDollarsAwardAid SpentGrants35,609\$63,316,973\$1,77811.26%Hearing & Visually Handicapped Student Grant36\$59,400\$1,6500.01%Indian Student Assistance Grant223\$224,257\$1,0060.04%Talent Incentive Program Grant1,833\$2,772,061\$1,5120.49%Wisconsin Covenant - Foundation Grant1,7481,964,920\$1,1240.35%Wisconsin Higher Education Grant31,769\$58,296,335\$1,83510.37%Loans21\$52,600\$2,5050.01%Nursing Student Loan21\$52,600\$2,5050.01%TOTAL STATE ASSISTANCE (HEAB AND OTHER)52,518\$80,114,492\$1,52514.25%	Total State Assistance from Other Agencies	16,888	\$16,744,919	\$992	2.98%
Grants35,609\$63,316,973\$1,77811.26%Hearing & Visually Handicapped Student Grant36\$59,400\$1,6500.01%Indian Student Assistance Grant223\$224,257\$1,0060.04%Talent Incentive Program Grant1,833\$2,772,061\$1,5120.49%Wisconsin Covenant - Foundation Grant1,7481,964,920\$1,1240.35%Wisconsin Higher Education Grant31,769\$58,296,335\$1,83510.37%Loans21\$52,600\$2,5050.01%Nursing Student Loan21\$52,600\$2,5050.01%TOTAL STATE ASSISTANCE (HEAB AND OTHER)52,518\$80,114,492\$1,52514.25%	State Assistance	Number	Total	Average	% of Total
Hearing & Visually Handicapped Student Grant 36 \$59,400 \$1,650 0.01% Indian Student Assistance Grant 223 \$224,257 \$1,006 0.04% Talent Incentive Program Grant 1,833 \$2,772,061 \$1,512 0.49% Wisconsin Covenant - Foundation Grant 1,748 1,964,920 \$1,124 0.35% Wisconsin Higher Education Grant 31,769 \$58,296,335 \$1,835 10.37% Loans 21 \$52,600 \$2,505 0.01% Nursing Student Loan 21 \$52,600 \$2,505 0.01% Total HEAB State Assistance 35,630 \$63,369,573 \$1,779 11.27% TOTAL STATE ASSISTANCE (HEAB AND OTHER) 52,518 \$80,114,492 \$1,525 14.25%	Administered by HEAB	of Awards	Dollars	Award	Aid Spent
Hearing & Visually Handicapped Student Grant 36 \$59,400 \$1,650 0.01% Indian Student Assistance Grant 223 \$224,257 \$1,006 0.04% Talent Incentive Program Grant 1,833 \$2,772,061 \$1,512 0.49% Wisconsin Covenant - Foundation Grant 1,748 1,964,920 \$1,124 0.35% Wisconsin Higher Education Grant 31,769 \$58,296,335 \$1,835 10.37% Loans 21 \$52,600 \$2,505 0.01% Nursing Student Loan 21 \$52,600 \$2,505 0.01% Total HEAB State Assistance 35,630 \$63,369,573 \$1,779 11.27% TOTAL STATE ASSISTANCE (HEAB AND OTHER) 52,518 \$80,114,492 \$1,525 14.25%	Grants	35,609	\$63,316,973	\$1,778	11.26%
Indian Student Assistance Grant 223 \$224,257 \$1,006 0.04% Talent Incentive Program Grant 1,833 \$2,772,061 \$1,512 0.49% Wisconsin Covenant - Foundation Grant 1,748 1,964,920 \$1,124 0.35% Wisconsin Higher Education Grant 31,769 \$58,296,335 \$1,835 10.37% Loans 21 \$52,600 \$2,505 0.01% Nursing Student Loan 21 \$52,600 \$2,505 0.01% Total HEAB State Assistance 35,630 \$63,369,573 \$1,779 11.27% TOTAL STATE ASSISTANCE (HEAB AND OTHER) 52,518 \$80,114,492 \$1,525 14.25%	Hearing & Visually Handicapped Student Grant	•			0.01%
Wisconsin Covenant - Foundation Grant 1,748 1,964,920 \$1,124 0.35% Wisconsin Higher Education Grant 31,769 \$58,296,335 \$1,835 10.37% Loans 21 \$52,600 \$2,505 0.01% Nursing Student Loan 21 \$52,600 \$2,505 0.01% Total HEAB State Assistance 35,630 \$63,369,573 \$1,779 11.27% TOTAL STATE ASSISTANCE (HEAB AND OTHER) 52,518 \$80,114,492 \$1,525 14.25%	Indian Student Assistance Grant	223	\$224,257		0.04%
Wisconsin Covenant - Foundation Grant 1,748 1,964,920 \$1,124 0.35% Wisconsin Higher Education Grant 31,769 \$58,296,335 \$1,835 10.37% Loans 21 \$52,600 \$2,505 0.01% Nursing Student Loan 21 \$52,600 \$2,505 0.01% Total HEAB State Assistance 35,630 \$63,369,573 \$1,779 11.27% TOTAL STATE ASSISTANCE (HEAB AND OTHER) 52,518 \$80,114,492 \$1,525 14.25%	Talent Incentive Program Grant	1,833	\$2,772,061	\$1,512	0.49%
Wisconsin Higher Education Grant 31,769 \$58,296,335 \$1,835 10.37% Loans 21 \$52,600 \$2,505 0.01% Nursing Student Loan 21 \$52,600 \$2,505 0.01% Total HEAB State Assistance 35,630 \$63,369,573 \$1,779 11.27% TOTAL STATE ASSISTANCE (HEAB AND OTHER) 52,518 \$80,114,492 \$1,525 14.25%	Wisconsin Covenant - Foundation Grant				0.35%
Loans 21 \$52,600 \$2,505 0.01% Nursing Student Loan 21 \$52,600 \$2,505 0.01% Total HEAB State Assistance 35,630 \$63,369,573 \$1,779 11.27% TOTAL STATE ASSISTANCE (HEAB AND OTHER) 52,518 \$80,114,492 \$1,525 14.25%		,			
Nursing Student Loan 21 \$52,600 \$2,505 0.01% Total HEAB State Assistance 35,630 \$63,369,573 \$1,779 11.27% TOTAL STATE ASSISTANCE (HEAB AND OTHER) 52,518 \$80,114,492 \$1,525 14.25%	Loans				
Total HEAB State Assistance 35,630 \$63,369,573 \$1,779 11.27% TOTAL STATE ASSISTANCE (HEAB AND OTHER) 52,518 \$80,114,492 \$1,525 14.25%	Nursing Student Loan	21			
TOTAL STATE ASSISTANCE (HEAB AND OTHER) 52,518 \$80,114,492 \$1,525 14.25%	Total HEAB State Assistance				
	TOTAL STATE ASSISTANCE (HEAB AND OTHER)	52,518			14.25%
	TOTAL NEED-BASED ASSISTANCE				

UNIVERSITY OF WISCONSIN SYSTEM 10 Year History of Need-Based Financial Assistance

ACADEMIC YEAR	Number of Recipients	Average Cost	Average Family Contribution	Average Need	Average Need-Based Aid	Average Unmet Need
2003-04	49,630	\$11,594	\$3,809	\$7,785	\$5,610	\$2,175
2004-05	52,449	\$12,724	\$4,137	\$8,588	\$6,026	\$2,561
2005-06	52,182	\$13,544	\$4,460	\$9,084	\$6,170	\$2,914
2006-07	53,501	\$14,451	\$4,688	\$9,762	\$6,423	\$3,339
2007-08	55,730	\$15,090	\$4,798	\$10,291	\$6,576	\$3,716
2008-09	57,465	\$15,806	\$5,016	\$10,790	\$6,628	\$4,162
2009-10	64,453	\$16,553	\$4,849	\$11,705	\$7,041	\$4,664
2010-11	71,710	\$17,225	\$4,686	\$12,538	\$7,303	\$5,236
2011-12	74,195	\$18,125	\$5,338	\$12,787	\$7,126	\$5,661
2012-13	72,352	\$19,483	\$5,887	\$13,596	\$7,773	\$5,823

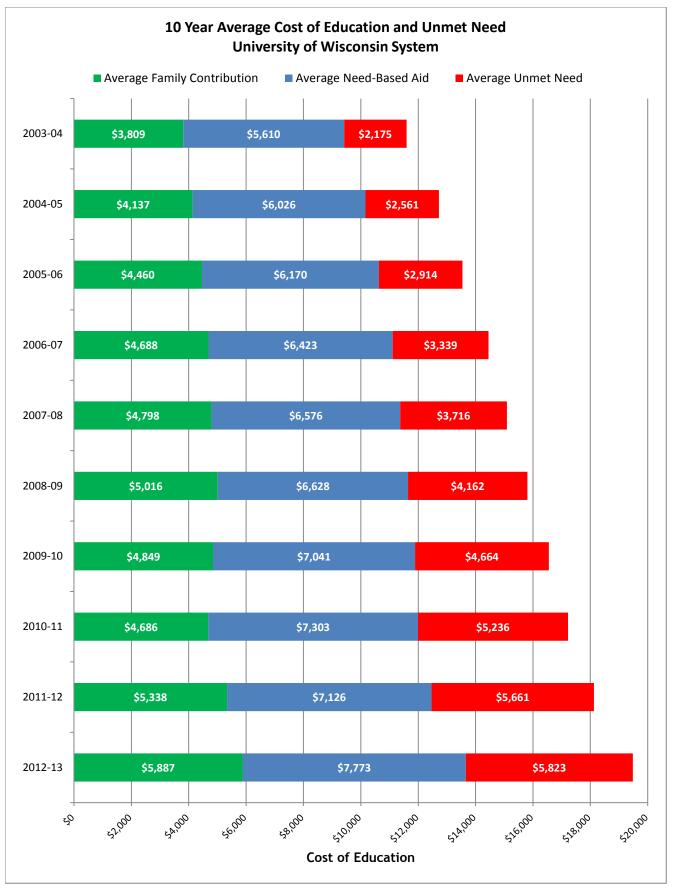
PERCENTAGES OF FINANCIAL AID SPENT

ACADEMIC		SOURCE ⁽¹⁾			TYPE ⁽²⁾	
YEAR	Federal	State	Institutional	Grants	Loans	Work-Study
2003-04	85.82%	11.30%	0.00%	38.42%	55.10%	3.60%
2004-05	85.05%	11.70%	0.00%	36.69%	56.61%	3.45%
2005-06	82.14%	13.73%	1.23%	38.05%	55.84%	3.21%
2006-07	82.18%	13.53%	1.29%	39.11%	54.91%	2.98%
2007-08	81.46%	14.47%	1.35%	40.38%	54.40%	2.50%
2008-09	80.29%	17.52%	1.29%	45.98%	51.60%	2.41%
2009-10	81.54%	15.18%	2.38%	49.84%	48.05%	2.11%
2010-11	81.69%	14.60%	2.77%	51.58%	46.61%	1.80%
2011-12	80.44%	14.51%	3.97%	50.66%	47.59%	1.75%
2012-13	79.51%	14.25%	4.95%	51.25%	47.01%	1.74%

(1) Does not include private assistance and unspecified "other" sources of aid.

(2) Does not include unspecified "other" types of aid.

EXHIBIT Y



Data provided by the University of Wisconsin System Administration.

Prepared by the State of Wisconsin Higher Educational Aids Board - 2/10/2014

UNIVERSITY OF WISCONSIN SYSTEM

Expected Family Contribution (EFC) Ranges and Dependency Status of FAFSA Applicants

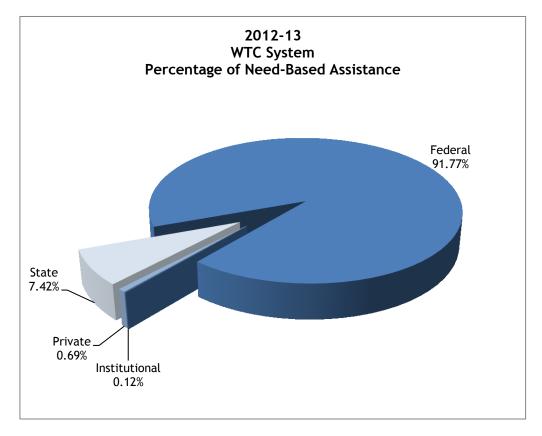
	% EFC	% EFC	%EFC	%EFC	%EFC	ST	ATUS	Number of
	\$O	\$1-1,999	\$2000- \$2,999	\$3,000- \$3,999	\$4,000+	Dependent	Independent	Applicants
UW Colleges	35.00%	13.06%	5.27%	4.44%	42.23%	62.26%	37.74%	11,610
UW Eau Claire	17.21%	11.09%	4.43%	4.19%	63.08%	84.20%	15.80%	6,891
UW Green Bay	23.86%	12.90%	4.94%	4.86%	53.44%	65.72%	34.28%	5,202
UW La Crosse	13.31%	10.93%	4.49%	4.02%	67.25%	88.25%	11.75%	6,461
UW Madison	12.88%	9.57%	3.60%	3.38%	70.57%	88.24%	11.76%	14,340
UW Milwaukee	29.76%	12.96%	5.05%	4.14%	48.10%	67.20%	32.80%	20,688
UW Oshkosh	21.31%	11.28%	4.96%	4.15%	58.31%	75.42%	24.58%	9,283
UW Parkside	37.31%	12.52%	5.03%	4.32%	40.81%	60.16%	39.84%	3,913
UW Platteville	20.40%	11.71%	4.86%	4.86%	58.16%	80.44%	19.56%	5,328
UW River Falls	22.04%	13.52%	5.58%	4.37%	54.48%	76.97%	23.03%	2,722
UW Stevens Point	20.08%	11.88%	5.00%	4.89%	58.15%	81.30%	18.70%	7,381
UW Stout	21.56%	12.86%	4.93%	4.03%	56.63%	73.90%	26.10%	4,893
UW Superior	39.24%	14.80%	5.63%	4.41%	35.91%	51.12%	48.88%	1,473
UW Whitewater	20.49%	11.29%	4.81%	3.98%	59.43%	81.80%	18.20%	8,237
Total Applicants	25,281	12,894	5,181	4,541	60,525	81,552	26,870	108,422
Average	23.32%	11.89%	4.78%	4.19%	55.82%	75.22%	24.78%	7,744

Year-end data includes Wisconsin resident undergraduates, awarded and unawarded, for the FAFSA filer's first school only.

2012-13 WISCONSIN TECHNICAL COLLEGE SYSTEM Need-Based Financial Assistance

Number of Students Receiving Need-Based Financial Assistance	58,226
Total Cost of Education	\$804,447,856
- Expected Family Contribution (EFC)	- \$143,293,579
= Total Need	\$661,154,277
Total Need	\$661,154,277
- Total Need-Based Assistance	- \$304,702,945
= Total Unmet Need	\$356,451,332

	Number of Awards	Total Dollars	Average Award	% of Total Aid Spent
Total Federal Assistance	102,834	\$279,626,421	\$2,719	91.77%
Total Institutional Assistance	460	\$362,569	\$788	0.12%
Total Private Assistance	2,820	\$2,114,335	\$750	0.69%
Total State Assistance	25,164	\$22,599,620	\$898	7.42%
Total Need-Based Assistance	131,278	\$304,702,945	\$2,321	100.00%



Data provided by the Wisconsin Technical College System Office.

2012-13 WISCONSIN TECHNICAL COLLEGE SYSTEM Breakdown of Need-Based Financial Assistance Spent

Federal Assistance	Number of Awards	Total Dollars	Average Award	% of Tota
Employment			\$1,944	Aid Spen
Employment	2,019 2,019	\$3,925,651		1.29% 1.29%
Federal WorK Study Grants	56,571	\$3,925,651 \$148,984,732	\$1,944 \$2,634	48.90%
	•			
Bureau of Indian Affairs Grants	414	\$1,655,177	\$3,998	0.54%
Pell Grant	48,263	\$143,234,895	\$2,968	47.01%
Other Federal Grants	863	\$1,413,983	\$1,638	0.46%
Supplemental Educational Opportunity Grant	7,031	\$2,680,677	\$381	0.88%
Loans	44,244	\$126,716,038	\$2,864	41.59%
Stafford Loan	44,244	\$126,716,038	\$2,864	41.59%
Total Federal Assistance	102,834	\$279,626,421	\$2,719	91.77%
Institutional Assistance	Number	Total	Average	% of Tota
Institutional Assistance	of Awards	Dollars	Award	Aid Sper
Grants	460	\$362,569	\$788	0.12%
Total Institutional Assistance	460	\$362,569	\$788	0.12%
	Number	Total	Average	% of Tota
Private Assistance	of Awards	Dollars	Award	Aid Sper
Fund for Wisconsin Scholars	554	\$705,254	\$1,273	0.23%
Privately Funded Grants or Scholarships	2,266	\$1,409,081	\$622	0.46%
Total Private Assistance	2,820	\$2,114,335	\$750	0.69%
	,	<i>+,</i> ,	*	
State Assistance	Number	Total	Average	% of Tota
Administered by Other Agencies	of Awards	Dollars	Award	Aid Sper
Other State Grants	809		\$1,607	0.43%
	809	\$1,300,182		0.43%
Total State Assistance from Other Agencies	809	\$1,300,182	\$1,607	0.43%
State Assistance	Number	Total	Average	% of Tota
Administered by HEAB	of Awards	Dollars	Award	Aid Sper
Grants	24,251	\$21,105,449	\$870	6.93%
Hearing & Visually Handicapped Student Grant	21	\$31,694	\$1,509	0.01%
Indian Student Assistance Grant	234	\$221,041	\$945	0.07%
Minority Undergraduate Retention Grant	556	\$409,500	\$737	0.13%
	715	\$931,462	\$1,303	0.31%
Talent Incentive Program Grant			÷.,	
Talent Incentive Program Grant Wisconsin Covenant - Foundation Grant		\$290.625	\$1,140	0.10%
Wisconsin Covenant - Foundation Grant	255	\$290,625 \$19,221,127	\$1,140 \$855	0.10% 6.31%
Wisconsin Covenant - Foundation Grant Wisconsin Higher Education Grant	255 22,470	\$19,221,127	\$855	6.31%
Wisconsin Covenant - Foundation Grant Wisconsin Higher Education Grant Loans	255 22,470 104	\$19,221,127 \$193,989	\$855 \$1,865	6.31% 0.06%
Wisconsin Covenant - Foundation Grant Wisconsin Higher Education Grant Loans Nursing Student Loan	255 22,470 104 104	\$19,221,127 \$193,989 \$193,989	\$855 \$1,865 \$1,865	6.31% 0.06% 0.06%
Wisconsin Covenant - Foundation Grant Wisconsin Higher Education Grant Loans	255 22,470 104	\$19,221,127 \$193,989	\$855 \$1,865	6.31% 0.06%
Wisconsin Covenant - Foundation Grant Wisconsin Higher Education Grant Loans Nursing Student Loan	255 22,470 104 104	\$19,221,127 \$193,989 \$193,989	\$855 \$1,865 \$1,865	6.31% 0.06% 0.06%

Data provided by the Wisconsin Technical College System Office.

WISCONSIN TECHNICAL COLLEGE SYSTEM 10 Year History of Need-Based Financial Assistance

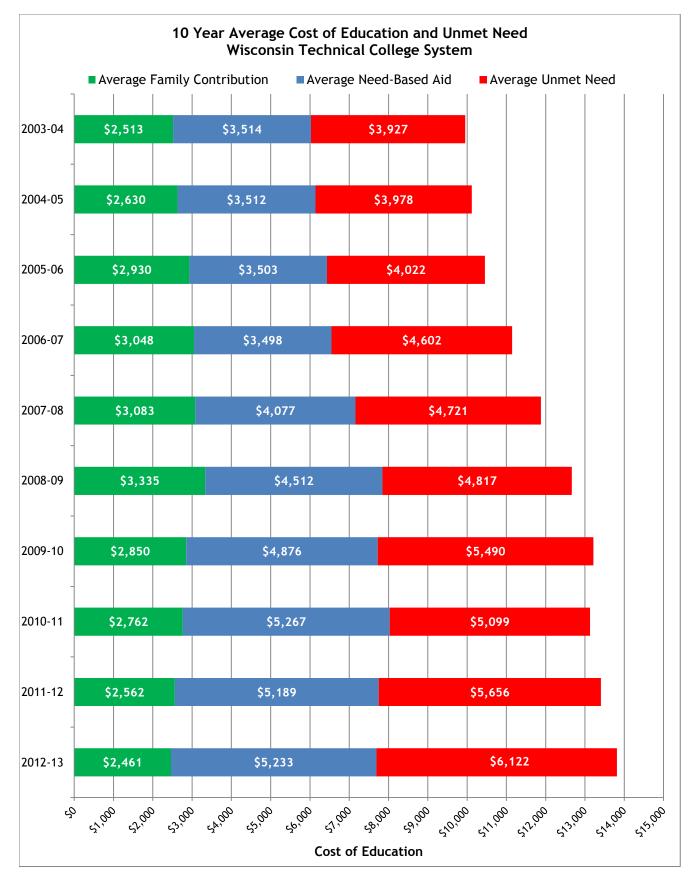
ACADEMIC YEAR	Number of Recipients	Average Cost	Average Family Contribution	Average Need	Average Need-Based Aid	Average Unmet Need
2003-04	34,190	\$9,954	\$2,513	\$7,440	\$3,514	\$3,927
2004-05	35,544	\$10,119	\$2,630	\$7,490	\$3,512	\$3,978
2005-06	35,990	\$10,455	\$2,930	\$7,525	\$3,503	\$4,022
2006-07	35,968	\$11,146	\$3,048	\$8,098	\$3,498	\$4,602
2007-08	37,892	\$11,881	\$3,083	\$8,798	\$4,077	\$4,721
2008-09	42,186	\$12,665	\$3,335	\$9,329	\$4,512	\$4,817
2009-10	55,845	\$13,216	\$2,850	\$10,366	\$4,876	\$5,490
2010-11	55,527	\$13,128	\$2,762	\$10,366	\$5,267	\$5,099
2011-12	59,150	\$13,406	\$2,562	\$10,845	\$5,189	\$5,656
2012-13	58,226	\$13,816	\$2,461	\$11,355	\$5,233	\$6,122

PERCENTAGES OF FINANCIAL AID SPENT

ACADEMIC		SOURCE (1)			TYPE ⁽²⁾	
YEAR	Federal	State	Institutional	Grants	Loans	Work-Study
2003-04	84.61%	14.30%	0.28%	60.53%	36.68%	2.25%
2004-05	85.88%	13.81%	0.08%	59.91%	37.75%	2.33%
2005-06	85.88%	13.81%	0.08%	59.91%	37.75%	2.33%
2006-07	84.31%	15.16%	0.01%	56.79%	41.12%	1.95%
2007-08	86.77%	12.34%	0.00%	51.45%	47.03%	1.52%
2008-09	87.21%	10.89%	0.00%	53.62%	44.79%	1.59%
2009-10	91.91%	6.80%	0.00%	57.84%	40.82%	1.34%
2010-11	91.18%	8.17%	0.00%	58.67%	40.34%	0.99%
2011-12	92.51%	6.81%	0.00%	56.50%	42.30%	1.21%
2012-13	91.77%	7.42%	0.12%	57.06%	41.65%	1.29%

(1) Does not include private assistance and unspecified "other" sources of aid.

(2) Does not include unspecified "other" types of aid.



Data provided by the Wisconsin Technical College System Office.

Prepared by the State of Wisconsin Higher Educational Aids Board - 2/10/2014

WISCONSIN TECHNICAL COLLEGE SYSTEM

Expected Family Contribution (EFC) Ranges and Dependency Status of FAFSA Applicants

	% EFC	% EFC	%EFC	%EFC	%EFC	ST	ATUS	Number of
	\$O	\$1-1,999	\$2000- \$2,999	\$3,000- \$3,999	\$4,000+	Dependent	Independent	Applicants
Blackhawk	60.10%	10.70%	4.00%	3.46%	21.74%	24.80%	75.20%	4,048
Chippewa Valley	48.08%	12.56%	4.97%	4.90%	29.49%	39.26%	60.74%	5,876
Fox Valley	48.63%	11.65%	4.63%	4.14%	30.95%	33.75%	66.25%	9,114
Gateway	66.05%	8.42%	3.45%	2.96%	19.12%	21.85%	78.15%	11,096
Lakeshore	48.09%	12.39%	5.15%	4.98%	29.39%	27.79%	72.21%	2,429
Madison Area	46.31%	12.02%	4.52%	3.95%	33.20%	35.99%	64.01%	12,399
Mid-State	54.31%	12.61%	4.24%	3.83%	25.02%	31.58%	68.42%	2,926
Milwaukee Area	63.73%	9.47%	3.45%	2.89%	20.45%	25.74%	74.26%	25,354
Moraine Park	47.50%	12.94%	4.87%	4.33%	30.37%	26.80%	73.20%	3,533
Nicolet Area	56.08%	12.42%	3.57%	3.70%	24.24%	33.36%	66.64%	1,514
Northcentral	54.17%	12.32%	4.47%	3.71%	25.33%	26.94%	73.06%	4,611
Northeast Wisconsin	47.65%	11.77%	5.01%	4.50%	31.08%	33.24%	66.76%	7,826
Southwest Wisconsin	49.25%	14.23%	5.82%	4.67%	26.02%	42.13%	57.87%	1,391
Waukesha County	46.27%	11.48%	4.48%	4.34%	33.42%	30.43%	69.57%	5,018
Western	46.01%	13.44%	5.04%	4.10%	31.42%	42.95%	57.05%	4,345
Wisconsin Indianhead	51.86%	12.32%	4.58%	4.08%	27.17%	28.32%	71.68%	3,386
Total Applicants	57,192	11,638	4,448	3,920	27,668	31,632	73,234	104,866
Average	54.54%	11.10%	4.24%	3.74%	26.38%	30.16%	69.84%	6,554

Year-end data includes Wisconsin resident undergraduates, awarded and unawarded, for the FAFSA filer's first school only.

ALL SECTORS

Independent Colleges & Universities, Tribal Colleges, UW System, WTC System Breakdown of Non-Need-Based Financial Assistance Spent

Federal Assistance	Number of Awards	Total Dollars	Average Award	% of Total Aid Spent
Non-need Federal Grants or Scholarships	926	\$8,532,317	\$9,214	1.34%
Parent Loan for Undergraduate Students (PLUS)	6,222	\$59,590,230	\$9,577	9.38%
Stafford Loans (unsubsidized)	98,820	\$335,170,375	\$3,392	52.74%
Total Federal Assistance	105,968	\$403,292,922	\$3,806	63.46%
Institutional Assistance	Number of Awards	Total Dollars	Average Award	% of Total Aid Spent
AES Institutional Matching Funds	1,487	\$1,656,353	\$1,114	0.26%
Employment	1,852	\$3,091,387	\$1,669	0.49%
Grants or Scholarships	24,445	\$121,547,393	\$4,972	19.13%
Loans	569	\$1,033,045	\$1,816	0.16%
Tuition Waiver or Exchange Benefits	355	\$5,535,412	\$15,593	0.87%
Total Institutional Assistance	28,708	\$132,863,590	\$4,628	20.91%
Private Assistance	Number of Awards	Total Dollars	Average Award	% of Total Aid Spent
Alternative Loans	7,632	\$64,383,699	\$8,436	10.13%
Employment Related Assistance	775	\$1,504,325	\$1,941	0.24%
Private Grants or Scholarships	11,815	\$22,089,592	\$1,870	3.48%
Total Private Assistance	20,222	\$87,977,616	\$4,351	13.85%
State Assistance Administered by Other Agencies	Number of Awards	Total Dollars	Average Award	% of Total Aid Spent
Other State Grants or Scholarships	2,559	\$48,825	\$19	0.01%
State Veterans Supplement	882	\$1,476,732	\$1,674	0.23%
Total State Assistance (Other)	3,441	\$1,525,557	\$443	0.24%
State Assistance Administered by HEAB	Number of Awards	Total Dollars	Average Award	% of Total Aid Spent
Academic Excellence Scholarship	2,996	\$2,993,039	\$999	0.47%
Minority Teacher Loan	85	\$188,481	\$2,217	0.03%
Teacher of Visually Impaired	10	\$65,400	\$6,540	0.01%
Wisconsin Covenant - Scholars Grant	9,091	\$6,573,976	\$723	1.03%
Total State Assistance (HEAB)	\$12,182	\$9,820,896	\$806	1.54%
Total State Assistance (HEAB and Other)	15,623	\$11,346,453	\$726	1.78%
TOTAL NON-NEED-BASED ASSISTANCE	170,521	\$635,480,581	\$3,727	100%

INDEPENDENT COLLEGES & UNIVERSITIES

Breakdown of Non-Need-Based Financial Assistance Spent

Federal Assistance	Number of Awards	Total Dollars	Average Award	% of Total Aid Spent
Other Non-need Federal Grants or Scholarships	129	\$1,870,713	\$14,502	0.74%
Parent Loan for Undergraduate Students (PLUS)	2,182	\$26,884,905	\$12,321	10.62%
Stafford Loans (unsubsidized)	18,988	\$75,469,498	\$3,975	29.81%
Total Federal Assistance	21,299	\$104,225,116	\$4,893	41.17%
Institutional Assistance	Number of Awards	Total Dollars	Average Award	% of Total Aid Spent
AES Institutional Matching Funds	365	\$398,379	\$1,091	0.16%
Employment	1,523	\$2,736,089	\$1,797	1.08%
Grants or Scholarships	15,680	\$104,359,579	\$6,656	41.22%
Loans	3	\$7,342	\$2,447	0.003%
Tuition Waiver or Exchange Benefit	355	\$5,535,412	\$15,593	2.19%
Total Institutional Assistance	17,926	\$113,036,801	\$6,306	44.65%
Private Assistance	Number of Awards	Total Dollars	Average Award	% of Total Aid Spent
Alternative Loans	2,707	\$28,894,776	\$10,674	11.41%
Employer Reimbursements	238	945,895	\$3,974	0.37%
Other Privately funded Grant or Scholarships	1,761	\$4,351,863	\$2,471	1.72%
Total Private Assistance	4,706	\$34,192,534	\$7,266	13.50%
State Assistance Administered by other Agencies	Number of Awards	Total Dollars	Average Award	% of Total Aid Spent
Other State Non-need based scholarships	0	0	\$0	0.00%
Total State Assistance (Other)	0	\$0	\$0	0.00%
State Assistance Administered by HEAB	Number of Awards	Total Dollars	Average Award	% of Total Aid Spent
Academic Excellence Scholarship	556	\$558,568	\$1,005	0.21%
Minority Teacher Loan	20	\$41,830	\$2,092	0.02%
Teacher of Visually Impaired	10	\$65,400	\$6,540	0.03%
Wisconsin Covenant - Scholars Grant	1,421	\$1,057,072	\$744	0.42%
Total State Assistance (HEAB)	2,007	\$1,722,870	\$858	0.68%
Total State Assistance (HEAB and Other)	2,007	1,722,870	\$858	0.68%
TOTAL NON-NEED-BASED ASSISTANCE	45,938	\$253,177,321	\$5,511	100%

TRIBAL COLLEGES

Breakdown of Non-Need-Based Financial Assistance Spent

Institutional Assistance	Number of Awards	Total Dollars	Average Award	% of Total Aid Spent
Non-Need-Based Institutional Employment	14	\$15,375	\$1,098	1.48%
Total Institutional Assistance	14	\$15,375	\$1,098	1.48%
Private Assistance	Number of Awards	Total Dollars	Average Award	% of Total Aid Spent
Privately Funded Grants or Scholarships	333	\$1,018,272	\$3,058	98.18%
Total Private Assistance	333	\$1,018,272	\$3,058	98.18%
State Assistance Administered by HEAB	Number of Awards	Total Dollars	Average Award	% of Total Aid Spent
Wisconsin Covenant - Scholars Grant	3	\$3,500	\$1,167	0.34%
Total State Assistance (HEAB)	3	\$3,500	\$1,167	0.34%
TOTAL NON-NEED-BASED ASSISTANCE	350	\$1,037,147	\$2,963	100.00%

UNIVERSITY OF WISCONSIN SYSTEM Breakdown of Non-Need-Based Financial Assistance Spent

Federal Assistance	Number of Awards	Total Dollars	Average Award	% of Total Aid Spent
Federal non-need based scholarships	786	6,641,805	\$8,450	2.44%
Parent Loan for Undergraduate Students (PLUS)	3,917	\$32,035,897	\$8,179	11.76%
Stafford Loans (unsubsidized)	47,075	\$157,504,307	\$3,346	57.83%
Total Federal Assistance	51,778	\$196,182,009	\$3,789	72.04%
	Number	Total	Average	% of Total
Institutional Assistance	of Awards	Dollars	Award	Aid Spent
AES Institutional Matching Funds	1,102	\$1,238,287	\$1,124	0.45%
Employment	7	\$38,057	\$5,437	0.01%
Grants or Scholarships	6,877	\$15,826,643	\$2,301	5.81%
Loans	291	\$967,723	\$3,326	0.36%
Total Institutional Assistance	8,277	\$18,070,710	\$2,183	6.64%
Private Assistance	Number of Awards	Total Dollars	Average Award	% of Total Aid Spent
Alternative Loans	4,478	\$33,187,742	\$7,411	12.19%
Private Grants or Scholarships	7,534	\$15,083,530	\$2,002	5.54%
Total Private Assistance	12,012	\$48,271,272	\$4,019	17.72%
State Assistance	Number	Total	Average	% of Total
Administered by Other Agencies	of Awards	Dollars	Award	Aid Spent
State Veterans Supplement	312	\$748,066	\$2,398	0.27%
Other State Non-need based scholarships	364	\$1,500,840	\$4,123	0.55%
Total State Assistance by Other Agencies	676	\$2,248,906	\$3,327	0.83%
State Assistance Administered by HEAB	Number of Awards	Total Dollars	Average Award	% of Total Aid Spent
Academic Excellence Scholarship	2,402	\$2,413,096	\$1,005	0.89%
Minority Teacher Loan	65	\$146,651	\$2,256	0.05%
Wisconsin Covenant - Scholars Grant	6,993	\$5,006,464	\$716	1.84%
Total State Assistance by HEAB	9,460	\$7,566,211	\$800	2.78%
Total State Assistance (HEAB and Other)	10,136	\$9,815,117	\$968	3.60%
TOTAL NON-NEED-BASED ASSISTANCE	82,203	\$272,339,108	\$3,313	100.00%

WISCONSIN TECHNICAL COLLEGE SYSTEM Breakdown of Non-Need-Based Financial Assistance Spent

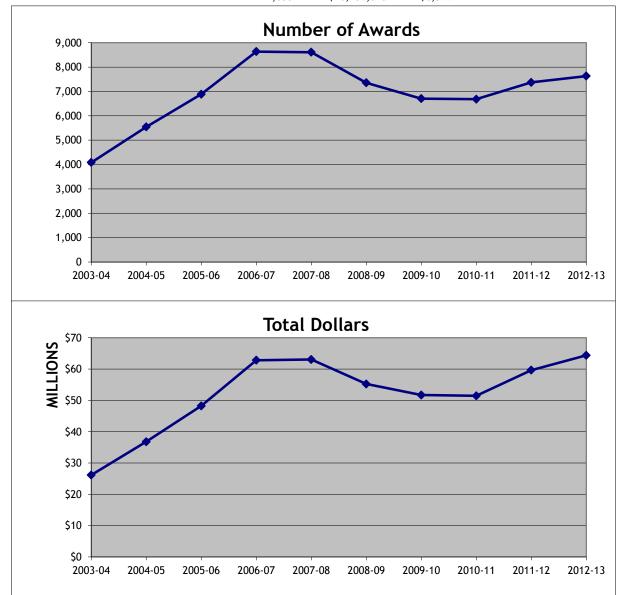
Federal Assistance	Number of Awards	Total Dollars	Average Award	% of Total Aid Spent
Parent Loan for Undergraduate Students (PLUS)	123	\$669,428	\$5,443	0.60%
Stafford Loans (unsubsidized)	32,757	\$102,196,570	\$3,120	90.90%
Other Federal Grants or Scholarships	11	\$19,799	\$1,800	0.02%
Total Federal Assistance	32,880	\$102,865,998	\$3,129	91.52%
	Number	Total	Average	% of Total
Institutional Assistance	of Awards	Dollars	Award	Aid Spent
AES Institutional Matching Funds	20	\$19,687	\$984	0.02%
Employment	308	\$301,866	\$980	0.27%
Grants or Scholarships	1,888	\$1,361,171	\$721	1.21%
Loans	275	\$57,980	\$211	0.05%
Total Institutional Assistance	2,491	\$1,740,704	\$699	1.55%
	Number	Total	Average	% of Total
Private Assistance	of Awards	Dollars	Award	Aid Spent
Alternative Loans	447	\$2,301,181	\$5,148	2.05%
Grants or Scholarships	2,173	\$1,622,964	\$747	1.44%
Employment	537	\$558,430	\$1,040	0.50%
Other Private Grants or Scholarships	14	\$12,963	\$926	0.01%
Total Private Assistance	3,171	4,495,538	\$1,418	4.00%
State Assistance	Number	Total	Average	% of Total
Administered by Other Agencies	of Awards	Dollars	Award	Aid Spent
State Veterans Supplement	570	\$728,666	\$1,278	0.65%
Other State Non-need based scholarships	2,159	\$2,039,804	\$945	1.81%
Total State Assistance by Other Agencies	2,729	\$2,768,470	\$1,014	2.46%
State Assistance	Number	ισται	Average	% οτ ιοται
Administered by HEAB	of Awards	Dollars	Award	Aid Spent
Academic Excellence Scholarship	38	\$21,375	\$563	0.02%
Wisconsin Covenant - Scholars Grant	674	\$506,940	\$752	0.45%
Total State Assistance (HEAB)	712	\$528,315	\$742	0.47%
Total State Assistance (HEAB and Other)	3,441	\$3,296,785	\$958	2.93%
TOTAL NON-NEED-BASED ASSISTANCE	41,983	\$112,399,025	\$2,677	100.00%

Data provided by the Wisconsin Technical College System Office.

2012-13 ALL SECTORS

10-Year Comparison of Alternative Loan Use in Wisconsin

Academic Year	Number of Awards	Total Dollars	Average Award
2012-13	7,632	\$64,383,699	\$8,436
2011-12	7,372	\$59,662,012	\$8,093
2010-11	6,682	\$51,460,609	\$7,701
2009-10	6,704	\$51,691,721	\$7,711
2008-09	7,356	\$55,226,979	\$7,508
2007-08	8,610	\$63,055,851	\$7,324
2006-07	8,637	\$62,830,240	\$7,275
2005-06	6,887	\$48,240,949	\$7,005
2004-05	5,544	\$36,783,091	\$6,635
2003-04	4,085	\$26,139,515	\$6,399

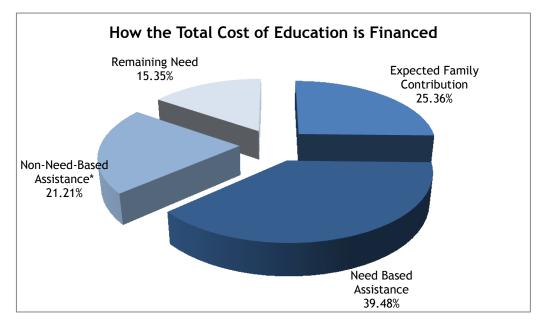


ALL SECTORS

Independent Colleges & Universities, Tribal Colleges, UW System, WTC System Need-Based and Non-Need-Based Financial Assistance

Number of Students Receiving Need-Based Financial Assistance		154,984
Total Cost of Education		\$2,996,156,520
- Expected Family Contribution (EFC)	-	\$759,913,107
- Total Need-Based Assistance	-	\$1,140,991,776
- Total Non-Need-Based Assistance *	-	\$635,480,581
Remaining Educational Need (source unknown)		\$459,771,056

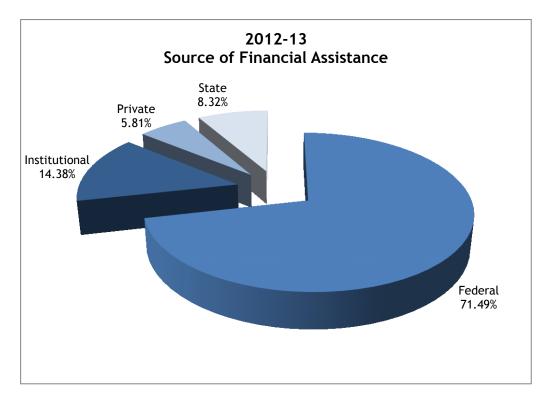
Source of Assistance	Number of Awards	Total Dollars	Average Award	% of Total Aid Spent
Total Federal Assistance	388,528	\$1,272,570,855	\$3,275	71.49%
Total Institutional Assistance	56,940	\$256,050,852	\$4,497	14.38%
Total Private Assistance	27,748	\$103,368,928	\$3,725	5.81%
Total State Assistance	106,421	\$148,016,993	\$1,391	8.32%
Total Assistance	579,637	\$1,780,007,628	\$3,071	100.00%
Type of Assistance	Number of Awards	Total Dollars	Average Award	% of Total Aid Spent
Grants / Scholarships	310,300	\$816,253,742	\$2,631	45.85%
Loans	252,660	\$935,728,728	\$3,704	52.56%
Work-Study	16,445	\$28,157,697	\$1,712	1.59%
Total Assistance				

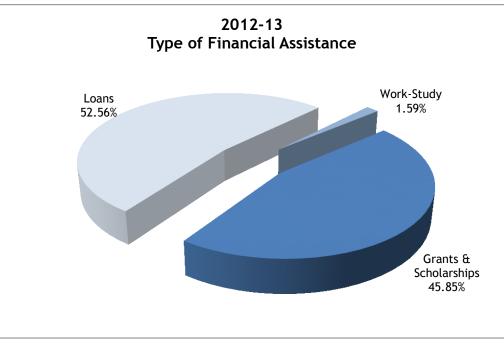


* Some Non-Need-Based Assistance may also be fullfilling the EFC.

ALL SECTORS

Independent Colleges & Universities, Tribal Colleges, UW System, WTC System Need-Based and Non-Need-Based Financial Assistance





Data provided by the UW System Administration, each Independent College or University, each Tribal College, and the WTC System Office.

Prepared by the State of Wisconsin Higher Educational Aids Board - 2/10/2014

