
INFORMATION October 25, 2010

HIGHER EDUCATIONAL AIDS BOARD

BOARD REPORT #11-13

STUDENT AID EXPENDITURES FOR 2009-2010



HELPING STUDENTS ACHIEVE THEIR POST SECONDARY EDUCATIONAL GOALS

BOARD REPORT #11-13 INFORMATION OCTOBER 25, 2010

> STATE OF WISCONSIN HIGHER EDUCATIONAL AIDS BOARD

2009-2010 STUDENT AID EXPENDITURES

TABLE OF CONTENTS

Table of Contents

Map Illustrating Geographic Distribution of Financial Aid Dollars	1
Geographic Distribution of HEAB Program Spending by School	
Financial Aid Programs Total Dollars	
Academic Excellence Scholarship	
Hearing and Visually Handicapped Student Grant	
Indian Student Assistance Grant	
Minority Teacher Loan	12
Minority Undergraduate Retention Grant	
Nursing Student Loan	17
Talent Incentive Program Grant (TIP)	
Teacher Education Loan	21
Wisconsin Higher Education Grant (WHEG) Tribal Colleges	22
Wisconsin Higher Education Grant (WHEG) Wisconsin Technical Colleges	23
Wisconsin Higher Education Grant (WHEG) University of Wisconsin System	24
Wisconsin Tuition Grant (TG)	
Remission of Tuition and Fees for Veterans and Dependents	27
Independent Student Grant (Inactive)	
Nursing Student Stipend Loan (Inactive)	
Paul Douglas Teacher Loan (Inactive)	

2009-2010 GEOGRAPHIC DISTRIBUTION OF HEAB ADMINISTERED FINANCIAL AID FUNDS



NEED-BASED AID					ALL AID			
AREA	DOLLARS SPENT	NUMBER OF AWARDS	AVERAGE AWARD	% OF TOTAL SPENT	DOLLARS SPENT	NUMBER OF AWARDS	AVERAGE AWARD	% OF TOTAL SPENT
NORTHWEST	\$12,069,856	7,248	\$1,665	11.99%	\$12,339,827	7,493	\$1,647	11.09%
NORTHCENTRAL	\$6,761,808	4,658	\$1,452	7.70%	\$6,874,308	4,761	\$1,444	6.18%
NORTHEAST	\$14,664,667	8,957	\$1,637	14.81%	\$14,954,364	9,165	\$1,632	13.44%
SOUTHWEST	\$8,546,787	4,822	\$1,772	7.97%	\$8,836,477	5,086	\$1,737	7.94%
SOUTHCENTRAL	\$18,563,220	10,714	\$1,733	17.72%	\$20,310,988	12,301	\$1,651	18.26%
SOUTHEAST	\$38,381,120	21,406	\$1,793	35.40%	\$42,383,188	22,090	\$1,919	38.10%
STATEWIDE*	\$5,490,230	2,655	\$2,068	4.39%	\$5,522,292	2,685	\$2,057	4.96%
OUT OF STATE	\$9,000	5	\$1,800	0.01%	\$19,000	6	\$3,167	0.02%
TOTAL	\$104,486,688	60,465	\$1,728	100.00%	\$111,240,444	63,587	\$1,749	100.00%

Refunds received after the close of 0910 are not included in these numbers.

Veteran Tuition Remission totals are not included in this map since they are not financial aid

2009-2010 GEOGRAPHIC DISTRIBUTION OF HEAB PROGRAM SPENDING BY SCHOOL

Ner			sed Aid		All Aid			
College or University	Dollars Spent	Number of Awards	Average Award	Percent of Total Spent	Dollars Spent	Number of Awards	Average Award	Percent of Total Spent
Northwest	\$12,069,856	7,248	\$1,665	11.55%	\$12,339,827	7,493	\$1,647	11.09%
Chippewa Valley Technical College *	\$1,308,965	1,420	\$922	1.25%	\$1,313,465	1,424	\$922	1.18%
Lac Courte Oreilles Ojibwa Community College	\$222,427	186	\$1,196	0.21%	\$222,427	186	\$1,196	0.20%
Northland College	\$347,407	142	\$2,447	0.33%	\$357,532	151	\$2,368	0.32%
UW Eau Claire	\$3,769,634	1,888	\$1,997	3.61%	\$3,945,697	2,048	\$1,927	3.55%
UW River Falls	\$1,734,078	828	\$2,094	1.66%	\$1,766,110	857	\$2,061	1.59%
UW Stout	\$2,763,501	1,364	\$2,026	2.64%	\$2,787,689	1,386	\$2,011	2.51%
UW Superior	\$1,057,809	515	\$2,054	1.01%	\$1,079,747	535	\$2,018	0.97%
Wisconsin Indianhead Technical College *	\$866,035	905	\$957	0.83%	\$867,160	906	\$957	0.78%
Northcentral	\$6,761,808	4,658	\$1,452	6.47%	\$6,874,308	4,761	\$1,444	6.18%
College of the Menominee Nation	\$625,409	589	\$1,062	0.60%	\$625,409	589	\$1,062	0.56%
Mid-State Technical College *	\$711,227	776	\$917	0.68%	\$711,227	776	\$917	0.64%
Nicolet Area Technical College *	\$296,572	324	\$915	0.28%	\$296,572	324	\$915	0.27%
Northcentral Technical College *	\$757,595	841	\$901	0.73%	\$760,970	844	\$902	0.68%
UW Stevens Point	\$4,371,005	2,128	\$2,054	4.18%	\$4,480,130	2,228	\$2,011	4.03%
Northeast	\$14,664,667	8,957	\$1,637	14.03%	\$14,954,364	9,165	\$1,632	13.44%
Bellin College of Nursing	\$151,778	67	\$2,265	0.15%	\$157,403	72	\$2,186	0.14%
Bellin / UWGB	\$55,966	21	\$2,665	0.05%	\$55,966	21	\$2,665	0.05%
Fox Valley Technical College *	\$1,349,330	1,497	\$901	1.29%	\$1,351,580	1,499	\$902	1.22%
Lakeland College	\$978,088	416	\$2,351	0.94%	\$979,213	417	\$2,348	0.88%
Lakeshore Technical College *	\$573,586	641	\$895	0.55%	\$573,586	641	\$895	0.52%
Lawrence University	\$684,393	267	\$2,563	0.66%	\$718,143	298	\$2,410	0.65%
Northeast Wisconsin Technical College *	\$1,481,924	1,593	\$930	1.42%	\$1,481,924	1,593	\$930	1.33%
Northland International University	\$0	0	\$0	0.00%	\$1,125	1	\$1,125	0.00%
Saint Norbert College	\$1,512,421	583	\$2,594	1.45%	\$1,563,610	630	\$2,482	1.41%
Silver Lake College	\$287,441	141	\$2,039	0.28%	\$337,441	146	\$2,311	0.30%
UW Green Bay	\$2,829,499	1,407	\$2,011	2.71%	\$2,874,499	1,449	\$1,984	2.58%
UW Oshkosh	\$4,760,241	2,324	\$2,048	4.56%	\$4,859,874	2,398	\$2,027	4.37%
Southwest	\$8,546,787	4,822	\$1,772	8.18%	\$8,836,477	5,086	\$1,737	7.94%
Southwest Wisconsin Technical College *	\$363,137	388	\$936	0.35%	\$363,137	388	\$936	0.33%
UW La Crosse	\$2,776,290	1,391	\$1,996	2.66%	\$2,979,915	1,573	\$1,894	2.68%
UW Platteville	\$2,842,546	1,389	\$2,046	2.72%	\$2,899,924	1,445	\$2,007	2.61%
Viterbo University	\$1,675,568	692	\$2,421	1.60%	\$1,702,005	716	\$2,377	1.53%
Western Technical College * * Primary Campus location for Wisconsin Technical (\$889,246	962	\$924	0.85%	\$891,496	964	\$925	0.80%

* Primary Campus location for Wisconsin Technical Colleges

2009-2010 GEOGRAPHIC DISTRIBUTION OF HEAB PROGRAM SPENDING BY SCHOOL

(CONTINUED)

		Need-Based	,			All Ai	Ч	
		Neeu-Daseu		Percent of			<u>u</u>	Percent o
College or University	Dollars Spent	Number of Awards	Average Award	Total Spent	Dollars Spent	Number of Awards	Average Award	Total Spent
Southcentral	\$18,563,220	10,714	\$1,733	17.77%	\$20,310,988	12,301	\$1,651	18.26%
Beloit College	\$369,770	146	\$2,533	0.35%	\$382,708	158	\$2,422	0.34%
Blackhawk Technical College *	\$896,246	951	\$942	0.86%	\$897,371	952	\$943	0.81%
Edgewood College	\$1,469,148	604	\$2,432	1.41%	\$1,479,836	614	\$2,410	1.33%
Madison College *	\$1,680,473	1,875	\$896	1.61%	\$1,684,973	1,879	\$897	1.51%
Maranatha Baptist Bible College	\$122,555	70	\$1,751	0.12%	\$137,180	83	\$1,653	0.12%
Marian College	\$2,024,850	867	\$2,335	1.94%	\$2,032,725	874	\$2,326	1.83%
Moraine Park Technical College *	\$730,471	796	\$918	0.70%	\$730,471	796	\$918	0.66%
Ripon College	\$985,680	386	\$2,554	0.94%	\$1,023,368	420	\$2,437	0.92%
UW Madison	\$6,093,109	2,976	\$2,047	5.83%	\$7,677,125	4,418	\$1,738	6.90%
UW Whitewater	\$4,190,918	2,043	\$2,051	4.01%	\$4,265,231	2,107	\$2,024	3.83%
Southeast	\$38,381,120	21,406	\$1,793	36.73%	\$42,383,188	22,090	\$1,919	38.10%
Alverno College	\$2,813,018	1,322	\$2,128	2.69%	\$2,828,706	1,335	\$2,119	2.54%
Cardinal Stritch University	\$1,286,984	564	\$2,282	1.23%	\$1,292,609	569	\$2,272	1.16%
Carroll College	\$2,155,899	903	\$2,387	2.06%	\$2,176,712	923	\$2,358	1.96%
Carthage College	\$876,340	365	\$2,401	0.84%	\$902,465	387	\$2,332	0.81%
Concordia University Wisconsin	\$1,604,389	757	\$2,119	1.54%	\$1,626,889	777	\$2,094	1.46%
Gateway Technical College *	\$1,827,274	1,990	\$918	1.75%	\$1,830,649	1,993	\$919	1.65%
Marquette University	\$3,392,665	1,373	\$2,471	3.25%	\$3,599,161	1,560	\$2,307	3.24%
Marquette University School of Dentistry	\$0	0	\$0	0.00%	\$1,386,400	160	\$8,665	1.25%
Medical College of Wisconsin	\$0	0	\$0	0.00%	\$1,926,600	0	\$0	1.73%
Milwaukee Area Technical College *	\$4,109,225	4,390	\$936	3.93%	\$4,120,477	4,402	\$936	3.70%
Milwaukee Institute of Art and Design	\$560,702	218	\$2,572	0.54%	\$562,951	220	\$2,559	0.51%
Milwaukee School of Engineering	\$1,929,287	764	\$2,525	1.85%	\$1,973,162	804	\$2,454	1.77%
Milwaukee Teacher Education Center	\$0	0	\$0	0.00%	\$64,125	23	\$2,788	0.06%
Mount Mary College	\$1,486,039	700	\$2,123	1.42%	\$1,493,602	706	\$2,116	1.34%
UW Milwaukee	\$12,001,336	5,647	\$2,125	11.49%	\$12,224,155	5,785	\$2,113	10.99%
UW Parkside	\$3,028,978	1,432	\$2,115	2.90%	\$3,041,916	1,444	\$2,107	2.73%
Waukesha County Technical College *	\$635,840	706	\$901	0.61%	\$635,840	706	\$901	0.57%
Wisconsin Lutheran College	\$673,144	275	\$2,448	0.64%	\$696,769	296	\$2,354	0.63%
Statewide (not divided by campus and or students	\$5,490,230	2,655	\$2,068	5.25%	\$5,522,292	2,685	\$2,057	4.96%
UW Colleges (statewide, not divided by campus)	\$5,490,230	2,655	\$2,068	5.25%	\$5,522,292	2,685	\$2,057	4.96%
Out-of-State (Handicapped Grant or TVI Loan only)	\$9,000	5	\$1,800	0.01%	\$19,000	6	\$3,167	0.02%
Gallaudet University –Handicapped	\$3,600	2	\$1,800	0.00%	\$3,600	2	\$1,800	0.00%
Rochester Institute of Technology, Rochester, NY	\$5,400	3	\$1,800	0.01%	\$5,400	3	\$1,800	0.00%
Western Michigan –TVI	\$0	0	\$0	0.00%	\$10,000	1	\$10,000	0.01%
TOTAL MCOW does not have award counts but only dollars spent.	\$104,486,688	60,465	\$13,920	100.00%	\$111,240,444	63,587	\$15,253	100.00%

State of Wisconsin Higher Educational Aids Board 10/25/10

3

2009-2010 FINANCIAL AID PROGRAMS **ADMINISTERED BY THE HIGHER EDUCATIONAL AIDS BOARD ***

TOTALS BY PROGRAM	DOLLARS APPROPRIATED	CARRIED FORWARD FROM 08-09	2009-10 CARRIED BACK	FUNDS AVAILABLE	VOUCHERED 2009-10	REFUNDED 2009-10	NET SPENT
		11(010100-03	BACK		2009-10	2003-10	
ACADEMIC EXCELLENCE SCHOLARSHIP	\$3,190,000	\$0	\$0	\$3,190,000	\$3,148,115	\$21,935	\$3,126,180
HEARING/VISUALLY HANDICAPPED GRANT	\$122,600	\$0	\$0	\$122,600	\$104,091	\$900	\$103,191
INDIAN STUDENT ASSISTANCE GRANT	\$779,700	\$0	\$0	\$779,700	\$804,842	\$41,518	\$763,324
MINORITY UNDERGRADUATE RETENTION Independent and Tribal Colleges	\$401,400	\$0	\$0	\$401,400	\$396,775	\$11,028	\$385,747
MINORITY UNDERGRADUATE RETENTION Technical Colleges	\$401,400	\$0	\$0	\$401,400	\$427,830	\$27,280	\$400,550
MINORITY TEACHER LOAN	\$259,500	\$0	\$0	\$259,500	\$196,024	\$5,198	\$190,826
NURSING STUDENT LOAN	\$445,500	\$0	\$0	\$445,500	\$429,880	\$5,178	\$424,702
TALENT INCENTIVE PROGRAM GRANT**	\$5,949,200	\$0	\$0	\$5,949,200	\$4,540,809	\$121,790	\$4,419,019
TEACHER EDUCATION LOAN	\$272,200	\$0	\$0	\$272,200	\$67,500	\$3,375	\$64,125
TEACHER OF THE VISUALLY IMPAIRED	\$99,000	\$0	\$0	\$99,000	\$60,000	\$0	\$60,000
WISCONSIN HIGHER EDUCATION GRANT Tribal Colleges	\$438,800	\$0	\$0	\$438,800	\$445,789	\$29,114	\$416,675
WISCONSIN HIGHER EDUCATION GRANT UW System	\$55,000,000	\$0	\$0	\$55,000,000	\$55,687,728	\$710,358	\$54,977,370
WISCONSIN HIGHER EDUCATION GRANT *** Wisconsin Technical Colleges	\$18,162,200	\$0	\$252,613	\$17,909,587	\$17,329,849	\$643,720	\$16,686,129
WISCONSIN TUITION GRANT	\$26,338,300	\$0	\$0	\$26,338,300	\$26,443,533	\$533,552	\$25,909,981
TOTALS	\$111,859,800	\$0	\$252,613	\$111,607,187	\$110,082,765	\$2,154,946	\$107,927,819

*Not included: Dental Capitation, MCOW Capitation, Wisconsin Veterans Remission, MN-WI Reciprocity, ISG (Independent Student Grant), NSSL(Nursing Student Stipend Loan), Paul Douglas Scholarship and Wisconsin Health Education Assistance Loan.
 **TIP GRANT figures include \$1,490,400 in 2009-2010 of Federal LEAP/SLEAP funds.
 *** \$252,613 carried back from 09-10 academic year and spent in 2008-2009.

2009-2010 FINANCIAL AID PROGRAMS ADMINISTERED BY THE HIGHER EDUCATIONAL AIDS BOARD

PROGRAM	DOLLARS SPENT	NUMBER OF AWARDS	AVERAGE AWARD
ACADEMIC EXCELLENCE SCHOLARSHIP	\$3,126,180	2,853	\$1,096
HEARING/VISUALLY HANDICAPPED STUDENT GRANT	\$103,191	65	\$1,588
INDIAN STUDENT ASSISTANCE GRANT	\$763,324	823	\$927
MINORITY UNDERGRADUATE RETENTION GRANT Independent Colleges/Universities and Tribal Colleges	\$385,747	310	\$1,244
MINORITY UNDERGRADUATE RETENTION GRANT Wisconsin Technical College System	\$400,550	487	\$822
MINORITY TEACHER LOAN	\$190,826	80	\$2,385
NURSING STUDENT LOAN	\$424,702	229	\$1,855
TALENT INCENTIVE PROGRAM GRANT	\$4,419,019	4,311	\$1,025
TEACHER EDUCATION LOAN	\$64,125	23	\$2,788
TEACHER OF THE VISUALLY IMPAIRED	\$60,000	6	\$10,000
WISCONSIN HIGHER EDUCATION GRANT - TRIBAL COLLEGES	\$416,675	310	\$1,344
WISCONSIN HIGHER EDUCATION GRANT- UW SYSTEM	\$54,977,370	25,423	\$2,163
WISCONSIN HIGHER EDUCATION GRANT - WTC SYSTEM	\$16,686,129	18,207	\$916
WISCONSIN TUITION GRANT	\$25,909,981	10,300	\$2,516
TOTALS	\$107,927,819	63,427	\$1,702

*With the exception of Dental Capitation, MCOW Capitation, MN-WI Reciprocity, ISG (Independent Student Grant), Veteran's Tuition Remission, NSSL (Nursing Student Stipend Loan), Paul Douglas Scholarship and Wisconsin Health Education Assistance Loan.

PREVIOUS YEAR REFUNDS FROM 08-09 RECEIVED AFTER 2008-09 BOOKS WERE CLOSED ARE NOT INCLUDED.

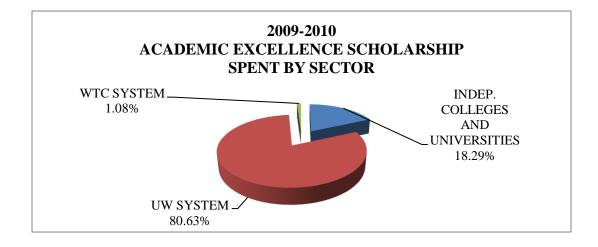
2009-2010 ACADEMIC EXCELLENCE SCHOLARSHIP

COLLEGES OR UNIVERSITIES	DOLLARS SPENT	NUMBER OF SCHOLARS	AVERAGE AWARD	PERCENTAGE OF TOTAL DOLLARS SPENT
ALVERNO COLLEGE	\$10,688	11	\$972	0.34%
BELOIT COLLEGE	\$12,938	12	\$1,078	0.41%
BELLIN COLLEGE	\$5,625	5	\$1,125	0.18%
BLACKHAWK TECHNICAL	\$1,125	1	\$1,125	0.04%
CARDINAL STRITCH UNIVERSITY	\$5,625	5	\$1,125	0.18%
CARROLL UNIVERSITY	\$20,813	20	\$1,041	0.67%
CARTHAGE COLLEGE	\$23,625	21	\$1,125	0.76%
CHIPPEWA VALLEY	\$4,500	4	\$1,125	0.14%
CONCORDIA UNIVERSITY	\$22,500	20	\$1,125	0.72%
EDGEWOOD COLLEGE	\$10,688	10	\$1,069	0.34%
FOX VALLEY TECHNICAL	\$2,250	2	\$1,125	0.07%
GATEWAY TECHNICAL	\$3,375	3	\$1,125	0.11%
INDIANHEAD TECHNICAL	\$1,125	1	\$1,125	0.04%
LAKELAND COLLEGE	\$1,125	1	\$1,125	0.04%
LAWRENCE UNIVERSITY	\$34,125	31	\$1,101	1.09%
MADISON COLLEGE	\$4,500	4	\$1,125	0.14%
MARANATHA COLLEGE	\$14,625	13	\$1,125	0.47%
MARIAN UNIVERSITY	\$7,875	7	\$1,125	0.25%
MARQUETTE UNIVERSITY	\$200,246	184	\$1,088	6.41%
MILWAUKEE AREA TECHNICAL	\$11,252	12	\$938	0.36%
MIAD	\$2,249	2	\$1,125	0.07%
MSOE	\$43,875	40	\$1,097	1.40%
MOUNT MARY COLLEGE	\$5,063	5	\$1,013	0.16%
NORTHCENTRAL TECHNICAL	\$3,375	3	\$1,125	0.11%
NORTHLAND COLLEGE	\$10,125	9	\$1,125	0.32%
NORTHLAND INTNL UNIV	\$1,125	1	\$1,125	0.04%
RIPON COLLEGE	\$37,688	34	\$1,108	1.21%
ST NORBERT COLLEGE	\$51,189	47	\$1,089	1.64%
UW COLLEGES	\$32,062	30	\$1,069	1.03%
UW EAU CLAIRE	\$176,063	160	\$1,100	5.63%
UW GREEN BAY	\$45,000	42	\$1,071	1.44%
UW LA CROSSE	\$203,625	182	\$1,119	6.51%
UW MADISON	\$1,584,016	1,442	\$1,098	50.67%
UW MILWAUKEE	\$87,751	82	\$1,070	2.81%
UW OSHKOSH	\$68,625	61	\$1,125	2.20%
UW PARKSIDE	\$12,938	12	\$1,078	0.41%
UW PLATTEVILLE	\$57,378	56	\$1,025	1.84%
UW RIVER FALLS	\$32,032	29	\$1,105	1.02%
UW STEVENS POINT	\$109,125	100	\$1,091	3.49%
UW STOUT	\$24,188	22	\$1,099	0.77%
UW SUPERIOR	\$21,938	20	\$1,097	0.70%
UW WHITEWATER	\$65,813	60	\$1,097	2.11%
	\$26,437	24	\$1,102	0.85%
WESTERN TECHNICAL	\$2,250	2	\$1,125	0.07%
WISCONSIN LUTHERAN	\$23,625	21	\$1,125	0.76%
	,		. ,	100%

2009-2010 ACADEMIC EXCELLENCE SCHOLARSHIP

YEAR IN SCHOOL	UW SYSTEM	INDEP. COL AND UNIVERSITIES	WTC SYSTEM	PERCENTAGE OF TOTAL DOLLARS SPENT
FRESHMEN	596	147	13	26.50%
SOPHOMORES	565	126	8	24.50%
JUNIORS	540	117	7	23.27%
SENIORS	597	133	4	25.73%
TOTAL	2,298	523	32	100.00%

SECTOR	DOLLARS SPENT	NUMBER OF AWARDS	AVERAGE AWARD	PERCENTAGE OF TOTAL DOLLARS SPENT
INDEPENDENT COLLLEGES & UNIVERSITIES	\$571,874	523	\$1,093	18.29%
UW SYSTEM	\$2,520,554	2,298	\$1,097	80.63%
WTC SYSTEM	\$33,752	32	\$1,055	1.08%
TOTAL	\$3,126,180	2,853	\$1,096	100.00%

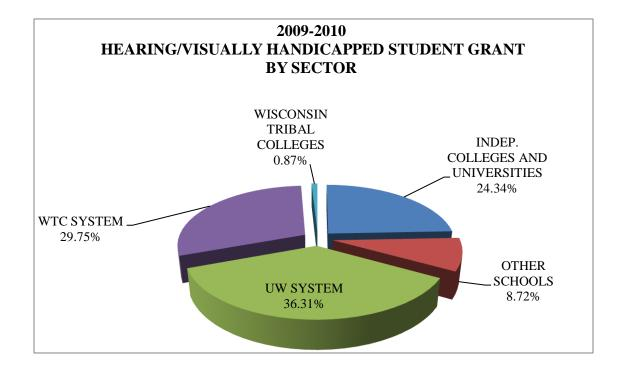


2009-2010 HEARING/VISUALLY HANDICAPPED STUDENT GRANT

COLLEGE OR UNIVERSITY	DOLLARS SPENT	NUMBER OF AWARDS	AVERAGE AWARD	PERCENTAGE OF DOLLARS SPENT
ALVERNO COLLEGE	\$3,600	2	\$1,800	3.49%
BLACKHAWK TECHNICAL COLLEGE	\$3,600	2	\$1,800	3.49%
CARROLL UNIVERSITY	\$1,800	1	\$1,800	1.74%
CARTHAGE COLLEGE	\$1,800	1	\$1,800	1.74%
CHIPPEWA VALLEY TECHNICAL COLLEGE	\$4,500	3	\$1,500	4.36%
COLLEGE OF THE MENOMINEE NATION	\$900	1	\$900	0.87%
CONCORDIA UNIVERSITY	\$1,800	1	\$1,800	1.74%
FOX VALLEY TECHNICAL COLLEGE	\$1,800	1	\$1,800	1.74%
GALLAUDET UNIVERSITY	\$3,600	2	\$1,800	3.49%
GATEWAY TECHNICAL COLLEGE	\$900	1	\$900	0.87%
LAKELAND COLLEGE	\$1,800	1	\$1,800	1.74%
MADISON COLLEGE	\$6,421	4	\$1,605	6.22%
MARIAN UNIVERSITY	\$5,400	3	\$1,800	5.23%
MARQUETTE UNIVERSITY	\$900	1	\$900	0.87%
MID-STATE TECHNICAL	\$900	1	\$900	0.87%
MILWAUKEE AREA TECHNICAL COLLEGE	\$6,300	4	\$1,575	6.11%
MILWAUKEE SCHOOL OF ENGINEERING	\$1,800	1	\$1,800	1.74%
MORAINE PARK TECHNICAL COLLEGE	\$900	1	\$900	0.87%
MOUNT MARY COLLEGE	\$1,800	1	\$1,800	1.74%
NORTHCENTRAL TECHNICAL COLLEGE	\$1,800	1	\$1,800	1.74%
NORTHEAST WISCONSIN TECHNICAL	\$880	1	\$880	0.85%
RIPON COLLEGE	\$1,800	1	\$1,800	1.74%
ROCHESTER INSTITUTE OF TECHNOLOGY	\$5,400	3	\$1,800	5.23%
SOUTHWEST WISCONSIN TECHNICAL	\$900	1	\$900	0.87%
UW COLLEGES	\$3,722	3	\$1,241	3.61%
UW MADISON	\$1,800	1	\$1,800	1.74%
UW MILWAUKEE	\$10,800	6	\$1,800	10.47%
UW OSHKOSH	\$9,447	6	\$1,575	9.15%
UW PARKSIDE	\$1,800	1	\$1,800	1.74%
UW PLATTEVILLE	\$900	1	\$900	0.87%
UW STEVENS POINT	\$3,600	2	\$1,800	3.49%
UW WHITEWATER	\$5,400	3	\$1,800	5.23%
VITERBO UNIVERSITY	\$900	1	\$900	0.87%
WESTERN WISCONSIN TECHNICAL	\$1,800	1	\$1,800	1.74%
WISCONSIN LUTHERAN COLLEGE	\$1,721	1	\$1,721	1.67%
TOTAL	\$103,191	65	\$1,588	100.00%

2009-2010 HEARING/VISUALLY HANDICAPPED STUDENT GRANT

SECTOR	DOLLARS SPENT	NUMBER OF AWARDS	AVERAGE AWARD	PERCENTAGE OF DOLLARS SPENT
INDEPENDENT COLLEGES/UNIVERSITIES	\$25,121	15	\$1,675	24.34%
OTHER SCHOOLS	\$9,000	5	\$1,800	8.72%
UW SYSTEM	\$37,469	23	\$1,629	36.31%
WTC SYSTEM	\$30,701	21	\$1,462	29.75%
WISCONSIN TRIBAL COLLEGES	\$900	1	\$900	0.87%
TOTAL	\$103,191	65	\$1,588	100.00%
YEAR IN SCHOOL	DOLLARS SPENT	NUMBER OF AWARDS	AVERAGE AWARD	PERCENTAGE OF DOLLARS SPENT
YEAR IN SCHOOL		OF		OF DOLLARS
	SPENT	OF AWARDS	AWARD	OF DOLLARS SPENT
FRESHMEN	SPENT \$21,370	OF AWARDS 16	AWARD \$1,336	OF DOLLARS SPENT 20.71%
FRESHMEN SOPHOMORES	SPENT \$21,370 \$36,900	OF AWARDS 16 22	AWARD \$1,336 \$1,677	OF DOLLARS SPENT 20.71% 35.76%
FRESHMEN SOPHOMORES JUNIORS	SPENT \$21,370 \$36,900 \$25,121	OF AWARDS 16 22 15	AWARD \$1,336 \$1,677 \$1,675	OF DOLLARS SPENT 20.71% 35.76% 24.34%



INDIAN STUDENT ASSISTANCE GRANT 2009-2010

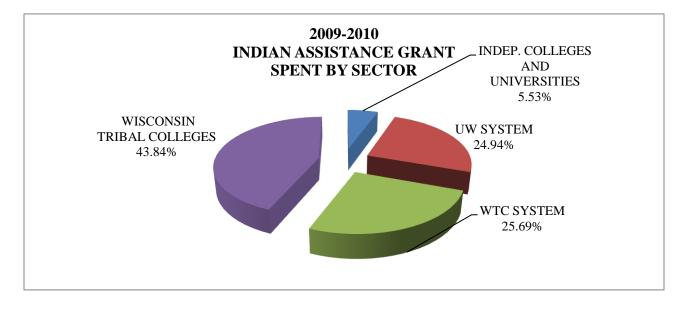
COLLEGE OR UNIVERSITY	DOLLARS SPENT	NUMBER OF AWARDS	AVERAGE AWARD	PERCENTAGE OF DOLLARS SPENT
ALVERNO COLLEGE	\$3,850	4	\$963	0.50%
BLACKHAWK TECHNICAL COLLEGE	\$1,100	1	\$1,100	0.14%
CARROLL UNIVERSITY	\$1,100	1	\$1,100	0.14%
CARTHAGE COLLEGE	\$1,100	1	\$1,100	0.14%
CHIPPEWA VALLEY TECHNICAL COLLEGE	\$8,250	8	\$1,031	1.08%
COLLEGE OF THE MENOMINEE NATION	\$255,978	297	\$862	33.53%
CONCORDIA UNIVERSITY	\$2,062	3	\$687	0.27%
EDGEWOOD COLLEGE	\$550	1	\$550	0.07%
FOX VALLEY TECHNICAL COLLEGE	\$14,300	15	\$953	1.87%
GATEWAY TECHNICAL COLLEGE	\$792	1	\$792	0.10%
INDIANHEAD TECHNICAL COLLEGE	\$26,950	25	\$1,078	3.53%
LAKELAND COLLEGE	\$3,850	4	\$963	0.50%
LAKESHORE TECHNICAL COLLEGE	\$1,003	1	\$1,003	0.13%
LAC COURTE OREILLES	\$78,667	83	\$948	10.31%
LAWRENCE UNIVERSITY	\$1,100	1	\$1,100	0.14%
MADISON COLLEGE	\$17,550	19	\$924	2.30%
MARIAN UNIVERSITY	\$3,300	4	\$825	0.43%
MARQUETTE UNIVERSITY	\$10,450	10	\$1,045	1.37%
MIDSTATE TECHNICAL COLLEGE	\$2,200	2	\$1,100	0.29%
MILWAUKEE AREA TECHNICAL COLLEGE	\$35,750	39	\$917	4.68%
MILWAUKEE SCHOOL OF ENGINEERING	\$1,100	1	\$1,100	0.14%
MORAINE PARK TECHNICAL COLLEGE	\$3,275	3	\$1,092	0.43%
NICOLET TECHNICAL COLLEGE	\$7,150	7	\$1,021	0.94%
NORTHCENTRAL TECHNICAL COLLEGE	\$4,950	5	\$990	0.65%
NORTHEAST WISCONSIN TECHNICAL COLLEGE	\$63,449	68	\$933	8.31%
NORTHLAND COLLEGE	\$550	1	\$550	0.07%
ST NORBERT	\$2,200	2	\$1,100	0.29%
SILVER LAKE COLLEGE	\$8,800	10	\$880	1.15%
SOUTHWEST TECHNICAL COLLEGE	\$1,100	1	\$1,100	0.14%
UW COLLEGES	\$8,800	10	\$880	1.15%
UW EAU CLAIRE	\$13,727	14	\$981	1.80%
UW GREEN BAY	\$40,269	41	\$982	5.28%
UW LA CROSSE	\$11,000	11	\$1,000	1.44%
UW MADISON	\$13,730	14	\$981	1.80%
UW MILWAUKEE	\$27,977	28	\$999	3.67%
UW OSHKOSH	\$20,266	21	\$965	2.65%
UW PARKSIDE	\$1,100	1	\$1,100	0.14%
UW PLATTEVILLE	\$1,650	2	\$825	0.22%
UW STEVENS POINT	\$10,782	- 11	\$980	1.41%
UW STOUT	\$14,221	14	\$1,016	1.86%

INDIAN STUDENT ASSISTANCE GRANT 2009-2010

COLLEGE OR UNIVERSITY (Continued from page 10)	DOLLARS SPENT	NUMBER OF AWARDS	AVERAGE AWARD	PERCENTAGE OF DOLLARS SPENT
UW SUPERIOR	\$20,826	20	\$1,041	2.73%
UW WHITEWATER	\$6,050	6	\$1,008	0.79%
VITERBO UNIVERSITY	\$2,200	2	\$1,100	0.29%
WAUKESHA COUNTY TECHNICAL COLLEGE	\$550	1	\$550	0.07%
WESTERN TECHNICAL COLLEGE	\$7,700	9	\$856	1.01%
TOTAL	\$763,324	823	\$927	100.00%

SECTOR	DOLLARS SPENT	NUMBER OF AWARDS	AVERAGE AWARD	PERCENTAGE OF DOLLARS SPENT
INDEPENDENT COLLEGES/UNIVERSITIES	\$42,212	45	\$938	5.53%
UW SYSTEM	\$190,398	193	\$987	24.94%
WTC SYSTEM	\$196,069	205	\$956	25.69%
WISCONSIN TRIBAL COLLEGES	\$334,645	380	\$881	43.84%
TOTAL	\$763,324	823	\$927	100.00%

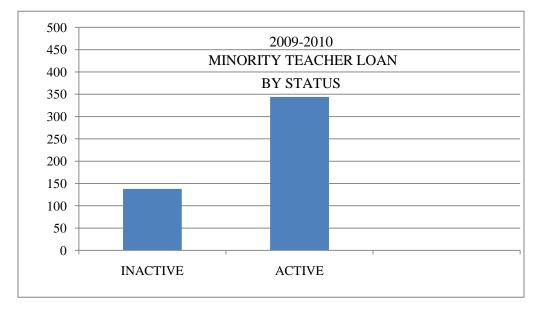
TOP FIVE COLLEGES/UNIVERSITIES	DOLLARS SPENT	NUMBER OF AWARDS	AVERAGE AWARD	PERCENTAGE OF DOLLARS SPENT
COLLEGE OF THE MENOMINEE NATION	\$255,978	297	\$862	53.99%
LAC COURTE OREILLES NORTHEAST WISCONSIN TECHNICAL	\$78,667	83	\$948	16.59%
COLLEGE	\$63,449	68	\$933	13.38%
UW GREEN BAY	\$40,269	41	\$982	8.49%
MILWAUKEE AREA TECHNICAL COLLEGE	\$35,750	39	\$917	7.54%
	\$474,113	528	\$898	100.00%



2009-2010 MINORITY TEACHER LOAN

COLLEGE OR UNIVERSITY	DOLLARS SPENT	NUMBER OF AWARDS	AVERAGE AWARD
ALVERNO COLLEGE	\$5,000	2	\$2,500
CARTHAGE COLLEGE	\$2,500	1	\$2,500
MARQUETTE UNIVERSITY	\$6,250	3	\$2,083
MOUNT MARY COLLEGE	\$2,500	1	\$2,500
UW MILWAUKEE	\$135,068	56	\$2,412
UW OSHKOSH	\$31,008	13	\$2,385
UW WHITEWATER	\$8,500	4	\$2,125
TOTAL	\$190,826	80	\$2,385
SECTOR	DOLLARS SPENT	NUMBER OF AWARDS	AVERAGE AWARD
INDEPENDENT COLLEGES AND	¢46.050	7	\$0.004
UNIVERSITIES	\$16,250	7	\$2,321
UW SYSTEM	\$174,576	73	\$2,391
TOTAL	\$190,826	80	\$2,385

STATUS OF RECIPIENTS	NUMBER OF RECIPIENTS	PERCENTAGE OF RECIPIENTS	
INACTIVE STATUS			
INACTIVE STATUS: DEFAULTED AND FORGIVEN IN FULL, PAID IN FULL, OR DECEASED	138	28.63%	
ACTIVE STATUS			
ENROLLED, MONTHLY PAYMENT			
FORBEARANCE, FORGIVENESS IN			
PROCESS, DEFERMENT AND ENROLLED.	344	71.37%	
TOTAL	482	100.00%	



MINORITY UNDERGRADUATE RETENTION GRANT INDEPENDENT COLLEGES/UNIVERSITIES AND TRIBAL COLLEGES

Colleges/University	DOLLARS SPENT	NUMBER Of AWARDS	AVERAGE AWARD	PERCENTAGE OF DOLLARS SPENT
ALVERNO COLLEGE	\$60,072	46	\$1,306	15.57%
BELLIN COLLEGE	\$1,100	2	\$550	0.29%
BELOIT COLLEGE	\$2,600	4	\$650	0.67%
CARDINAL STRITCH UNIVERSITY	\$70,175	50	\$1,404	18.19%
CARROLL UNIVERSITY	\$7,000	7	\$1,000	1.81%
CARTHAGE COLLEGE	\$15,350	36	\$426	3.98%
COLLEGE OF THE MENOMINEE NATION	\$14,178	15	\$945	3.68%
CONCORDIA UNIVERSITY	\$11,250	7	\$1,607	2.92%
EDGEWOOD COLLEGE	\$9,644	7	\$1,378	2.50%
LAC COURTE OREILLES	\$25,573	12	\$2,131	6.63%
LAKELAND COLLEGE	\$11,300	10	\$1,130	2.93%
LAWRENCE UNIVERSITY	\$3,100	2	\$1,550	0.80%
MARIAN UNIVERSITY	\$7,700	15	\$513	2.00%
MARQUETTE UNIVERSITY	\$87,000	39	\$2,231	22.55%
MILWAUKEE SCHOOL OF ENGINEERING	\$9,200	7	\$1,314	2.38%
MOUNT MARY COLLEGE	\$35,200	33	\$1,067	9.13%
RIPON COLLEGE	\$4,775	6	\$796	1.24%
ST NORBERT COLLEGE	\$1,680	3	\$560	0.44%
SILVER LAKE COLLEGE	\$1,550	1	\$1,550	0.40%
VITERBO UNIVERSITY	\$4,000	3	\$1,333	1.04%
WISCONSIN LUTHERAN COLLEGE	\$3,300	5	\$660	0.86%
TOTAL	\$385,747	310	\$1,244	100.00%

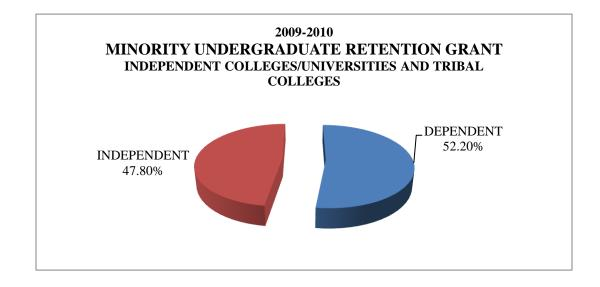
YEAR IN SCHOOL	DOLLARS SPENT	NUMBER OF AWARDS	AVERAGE AWARD	PERCENTAGE
SOPHOMORES	\$105,676	87	\$1,215	27.40%
JUNIORS	\$157,544	120	\$1,313	40.84%
SENIORS	\$99,177	83	\$1,195	25.71%
5TH YEAR STUDENTS	\$23,350	20	\$1,168	6.05%
TOTAL	\$385,747	310	\$1,244	100.00%

RECIPIENT STATUS	DOLLARS SPENT	NUMBER OF AWARDS	AVERAGE AWARD	PERCENTAGE
DEPENDENT	\$201,345	156	\$1,291	52.20%
INDEPENDENT	\$184,402	154	\$1,197	47.80%
TOTAL	\$385,747	310	\$1,244	100.00%

2009-2010 MINORITY UNDERGRADUATE RETENTION GRANT INDEPENDENT COLLEGES/UNIVERSITIES AND TRIBAL COLLEGES

BY MINORITY GROUP	DOLLARS SPENT	NUMBER	AVERAGE AWARD	PERCENTAGE
AFRICAN-AMERICAN	\$211,439	164	1289	54.81%
AMERICAN INDIAN	\$47,411	42	1129	12.29%
ASIAN-AMERICAN	\$32,380	24	1349	8.39%
HISPANIC	\$94,517	80	1181	24.50%
TOTAL	\$385,747	310	\$1,244	100.00%

BY SECTOR	DOLLARS SPENT	NUMBER	AVERAGE AWARD	PERCENTAGE
INDEPENDENT COLLEGES AND UNIVERSITIES	\$345,996	283	1223	89.70%
TRIBAL COLLEGES	\$39,751	27	1472	10.30%
TOTAL	\$385,747	310	\$1,244	100%



2009-2010 MINORITY UNDERGRADUATE RETENTION GRANT Wisconsin Technical College System

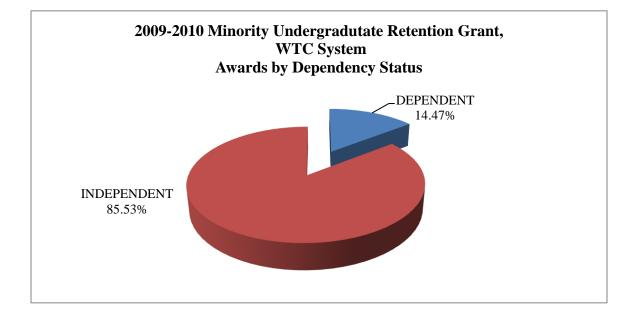
College	DOLLARS SPENT	NUMBER Of AWARDS	AVERAGE AWARD	PERCENTAGE OF DOLLARS SPENT
BLACKHAWK TECHNICAL COLLEGE	\$12,210	12	\$1,018	3.05%
CHIPPEWA VALLEY TECHNICAL COLLEGE	\$5,900	4	\$1,475	1.47%
FOX VALLEY TECHNICAL COLLEGE	\$6,505	15	\$434	1.62%
GATEWAY TECHNICAL COLLEGE	\$36,180	85	\$426	9.03%
INDIANHEAD TECHNICAL COLLEGE	\$4,730	3	\$1,577	1.18%
MADISON COLLEGE	\$38,200	45	\$849	9.54%
MILWAUKEE AREA TECHNICAL COLLEGE	\$259,120	256	\$1,012	64.69%
NORTHEAST TECHNICAL COLLEGE	\$17,080	19	\$899	4.26%
NORTHCENTRAL TECHNICAL COLLEGE	\$5,665	20	\$283	1.41%
SOUTHWEST WISCONSIN TECHNICAL COLLEGE	\$800	1	\$800	0.20%
WAUKESHA COUNTY TECHNICAL COLLEGE	\$5,500	13	\$423	1.37%
WESTERN TECHNICAL COLLEGE	\$8,660	14	\$619	2.16%
TOTALS	\$400,550	487	\$822	100.00%

YEAR IN SCHOOL	DOLLARS SPENT	NUMBER Of AWARDS	AVERAGE AWARD	PERCENTAGE OF DOLLARS SPENT
2ND YEAR	\$287,960	337	\$854	71.89%
3RD YEAR	\$82,720	108	\$766	20.65%
4TH YEAR	\$23,270	31	\$751	5.81%
5TH YEAR STUDENTS	\$6,600	11	\$600	1.65%
TOTAL	\$400,550	487	\$822	100.00%

BY MINORITY GROUP	DOLLARS SPENT	NUMBER OF AWARDS	AVERAGE AWARD	PERCENTAGE OF DOLLARS SPENT
AFRICAN- AMERICAN	\$257,582	295	\$873	64.31%
AMERICAN INDIAN	\$13,290	16	\$831	3.32%
ASIAN-AMERICAN	\$62,058	80	\$776	15.49%
HISPANIC	\$67,620	96	\$704	16.88%
TOTAL	\$400,550	487	\$822	100.00%

2009-2010 MINORITY UNDERGRADUATE RETENTION GRANT Wisconsin Technical College System

STATUS OF RECIPIENTS	DOLLARS SPENT	NUMBER Of AWARDS	AVERAGE AWARD	PERCENTAGE OF DOLLARS SPENT
DEPENDENT	\$57,954	64	\$906	14.47%
INDEPENDENT	\$342,596	423	\$810	85.53%
TOTAL	\$400,550	487	\$822	100.00%



NURSING STUDENT LOAN 2009-2010

College	DOLLARS SPENT	NUMBER Of AWARDS	AVERAGE AWARD	PERCENTAGE OF DOLLARS SPENT
ALVERNO COLLEGE	\$12,235	8	\$1,529	2.88%
BELLIN COLLEGE	\$12,985	6	\$2,164	3.06%
BLACKHAWK TECHNICAL COLLEGE	\$13,235	19	\$697	3.12%
CARDINAL STRITCH UNIVERSITY	\$13,235	9	\$1,471	3.12%
CARROLL UNIVERSITY	\$13,235	5	\$2,647	3.12%
CHIPPEWA VALLEY TECHNICAL COLLEGE	\$11,731	8	\$1,466	2.76%
CONCORDIA UNIVERSITY	\$12,000	4	\$3,000	2.83%
EDGEWOOD COLLEGE	\$13,235	6	\$2,206	3.12%
FOX VALLEY TECHNICAL COLLEGE	\$13,325	6	\$2,221	3.14%
GATEWAY TECHNICAL COLLEGE	\$1,000	1	\$1,000	0.24%
INDIANHEAD TECHNICAL COLLEGE	\$13,235	5	\$2,647	3.12%
LAKESHORE TECHNICAL COLLEGE	\$7,500	10	\$750	1.77%
MADISON COLLEGE	\$11,235	7	\$1,605	2.65%
MARIAN UNIVERSITY	\$33,235	12	\$2,770	7.83%
MARQUETTE UNIVERSITY	\$13,235	5	\$2,647	3.12%
MIDSTATE TECHNICAL COLLEGE	\$13,235	13	\$1,018	3.12%
MILWAUKEE SCHOOL OF ENGINEERING	\$13,235	6	\$2,206	3.12%
MORAINE PARK TECHNICAL COLLEGE	\$12,774	5	\$2,555	3.01%
MT MARY COLLEGE	\$12,235	8	\$1,529	2.88%
NICOLET TECHNICAL COLLEGE	\$9,100	7	\$1,300	2.14%
NORTH CENTRAL TECHNICAL COLLEGE	\$8,500	4	\$2,125	2.00%
NORTHEAST TECHNICAL COLLEGE	\$13,144	6	\$2,191	3.09%
SOUTHWEST TECHNICAL COLLEGE	\$13,235	7	\$1,891	3.12%
UW EAU CLAIRE	\$13,325	5	\$2,665	3.14%
UW GREEN BAY	\$13,235	7	\$1,891	3.12%
UW MILWAUKEE	\$22,325	8	\$2,791	5.26%
UW OSHKOSH	\$37,235	15	\$2,482	8.77%
UW PARKSIDE	\$13,000	5	\$2,600	3.06%
VITERBO UNIVERSITY	\$13,235	6	\$2,206	3.12%
WAUKESHA COUNTY TECHNICAL COLLEGE	\$9,000	8	\$1,125	2.12%
WESTERN TECHNICAL COLLEGE	\$13,233	8	\$1,654	3.12%
TOTAL	\$424,702	229	\$1,855	100.00%

	DOLLARS	NUMBER	AVERAGE	PERCENTAGE OF
SECTOR	SPENT	OF AWARDS	AWARD	DOLLARS SPENT
INDEPENDENT COLLEGES/UNIVERSITIES	\$162,100	75	\$2,161	38.17%
UW SYSTEM	\$99,120	40	\$2,478	23.34%
WTC SYSTEM	\$163,482	114	\$1,434	38.49%
TOTAL	\$424,702	229	\$1,855	100.00%

TALENT INCENTIVE PROGRAM GRANT 2009-2010

COLLEGE OR UNIVERSITY	DOLLARS SPENT	NUMBER OF AWARDS	AVERAGE AWARD	PERCENTAGE OF DOLLARS SPENT
ALVERNO COLLEGE	\$133,504	133	\$1,004	3.02%
BELLIN COLLEGE	\$6,900	6	\$1,150	0.16%
BELOIT COLLEGE	\$11,700	12	\$975	0.26%
BLACKHAWK TECHNICAL COLLEGE	\$43,781	51	\$858	0.99%
CARDINAL STRITCH UNIVERSITY	\$10,575	10	\$1,058	0.24%
CARROLL COLLEGE	\$59,517	63	\$945	1.35%
CARTHAGE COLLEGE	\$17,980	18	\$999	0.41%
CHIPPEWA VALLEY TECHNICAL COLLEGE	\$80,631	75	\$1,075	1.82%
COLLEGE OF MENOMINEE NATION	\$23,740	26	\$913	0.54%
CONCORDIA UNIVERSITY	\$35,256	35	\$1,007	0.80%
EDGEWOOD COLLEGE	\$20,450	20	\$1,023	0.46%
FOX VALLEY TECHNICAL COLLEGE	\$65,850	73	\$902	1.49%
GATEWAY TECHNICAL COLLEGE	\$41,675	37	\$1,126	0.94%
INDIANHEAD TECHNICAL COLLEGE	\$109,556	110	\$996	2.48%
LAC COURTE OREILLES	\$32,125	31	\$1,036	0.73%
LAKELAND COLLEGE	\$50,446	50	\$1,009	1.14%
LAKESHORE TECHNICAL COLLEGE	\$49,300	45	\$1,096	1.12%
LAWRENCE UNIVERSITY	\$28,359	26	\$1,091	0.64%
MADISON COLLEGE	\$65,088	80	\$814	1.47%
MARANATHA COLLEGE	\$1,400	2	\$700	0.03%
MARIAN UNIVERSITY	\$101,231	104	\$973	2.29%
MARQUETTE UNIVERSITY	\$171,009	153	\$1,118	3.87%
MIDSTATE TECHNICAL COLLEGE	\$60,481	65	\$930	1.37%
MILWAUKEE AREA TECHNICAL COLLEGE	\$236,800	224	\$1,057	5.36%
MILWAUKEE INSTITUTE OF ART AND DESIGN	\$24,100	22	\$1,095	0.55%
MILWAUKEE SCHOOL OF ENGINEERING	\$33,809	31	\$1,091	0.77%
MORAINE PARK TECHNICAL COLLEGE	\$68,360	76	\$899	1.55%
MT MARY COLLEGE	\$95,406	91	\$1,048	2.16%
NICOLET TECHNICAL COLLEGE	\$20,164	22	\$917	0.46%
NORTH CENTRAL TECHNICAL COLLEGE	\$32,215	37	\$871	0.73%
NORTHEAST TECHNICAL COLLEGE	\$44,277	53	\$835	1 .00%
NORTHLAND COLLEGE	\$13,075	12	\$1,090	0.30%
RIPON COLLEGE	\$34,775	31	\$1,122	0.79%
ST NORBERT COLLEGE	\$31,012	31	\$1,000	0.70%
SILVER LAKE COLLEGE	\$12,881	13	\$991	0.29%
SOUTHWEST TECHNICAL COLLEGE	\$19,906	20	\$995	0.45%
UW COLLEGES	\$118,097	129	\$915	2.67%
UW EAU CLAIRE	\$232,323	217	\$1,071	5.26%
UW GREEN BAY	\$127,856	125	\$1,023	2.89%
UW LA CROSSE	\$146,206	142	\$1,030	3.31%
UW MADISON	\$269,186	244	\$1,103	6.09%

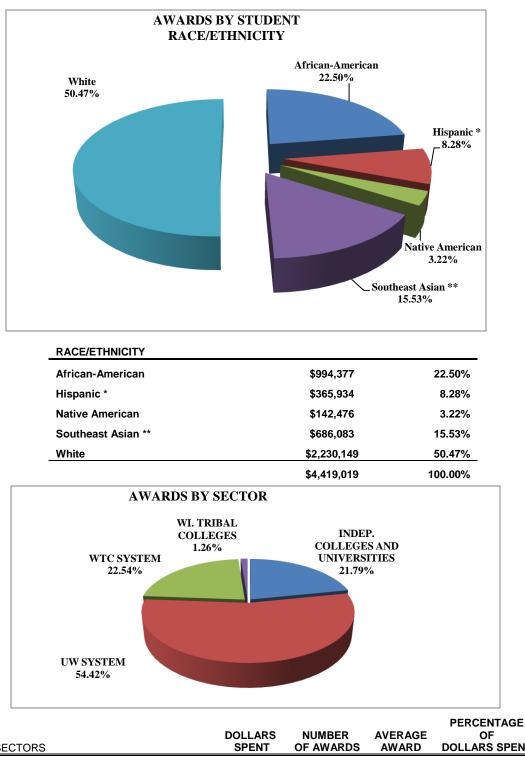
TALENT INCENTIVE PROGRAM GRANT 2009-2010

COLLEGE OR UNIVERSITY (Continued)	DOLLARS SPENT	NUMBER OF AWARDS	AVERAGE AWARD	PERCENTAGE OF DOLLARS SPENT
UW MILWAUKEE	\$390,267	377	\$1,035	8.83%
UW OSHKOSH	\$152,747	148	\$1,032	3.46%
UW PARKSIDE	\$259,414	247	\$1,050	5.87%
UW PLATTEVILLE	\$72,331	75	\$964	1.64%
UW RIVER FALLS	\$72,706	63	\$1,154	1.65%
UW STEVENS POINT	\$153,916	144	\$1,069	3.48%
UW STOUT	\$163,929	152	\$1,078	3.71%
UW SUPERIOR	\$50,300	47	\$1,070	1.14%
UW WHITEWATER	\$195,539	198	\$988	4.42%
VITERBO COLLEGE	\$50,506	45	\$1,122	1.14%
WAUKESHA COUNTY TECHNICAL COLLEGE	\$2,925	3	\$975	0.07%
WESTERN TECHNICAL COLLEGE	\$54,856	48	\$1,143	1.24%
WISCONSIN LUTHERAN COLLEGE	\$18,581	19	\$978	0.42%
TOTAL	4,419,019	4,311	\$1,025	100.00%

YEAR IN SCHOOL	DOLLARS SPENT	NUMBER OF AWARDS	AVERAGE AWARD	PERCENTAGE OF DOLLARS SPENT
FRESHMEN	\$1,392,847	1,476	\$944	31.52%
SOPHOMORES	\$1,404,841	1,315	\$1,068	31.79%
JUNIORS	\$903,227	836	\$1,080	20.44%
SENIORS	\$551,337	508	\$1,085	12.48%
5th YEAR	\$166,767	176	\$948	3.77%
TOTAL	\$4,419,019	4,311	\$1,025	100.00%

STATUS OF RECIPIENTS	DOLLARS SPENT	NUMBER OF AWARDS	AVERAGE AWARD	PERCENTAGE OF DOLLARS SPENT
DEPENDENT	\$3,237,618	3,126	\$1,036	73.27%
INDEPENDENT	\$1,181,401	1,185	\$997	26.73%
TOTAL	4,419,019	4,311	\$1,025	100.00%

TALENT INCENTIVE PROGRAM GRANT 2009-2010



SECTORS	SPENT	OF AWARDS	AWARD	DOLLARS SPENT
INDEPENDENT COLLEGES/UNIVERSITIES	\$962,472	927	\$1,038	21.78%
UW SYSTEM	\$2,404,817	2,308	\$1,042	54.42%
WTC SYSTEM	\$995,865	1,019	\$977	22.54%
WI. TRIBAL COLLEGES	\$55,865	57	\$980	1.26%
TOTAL	\$4,419,019	4,311	\$1,025	100.00%

2009-2010 TEACHER EDUCATION LOAN

	DOLLARS SPENT	NUMBER OF AWARDS	AVERAGE AWARD	PERCENTAGE OF DOLLARS SPENT
MILWAUKEE TEACHER EDUCATION CENTER	\$64,125	23	\$2,788	100%

2009-2010 TEACHER OF THE VISUALLY IMPAIRED LOAN

COLLEGE OR UNIVERSITY	DOLLARS SPENT	NUMBER OF AWARDS	AVERAGE AWARD	PERCENTAGE OF DOLLARS SPENT
SILVER LAKE COLLEGE	\$50,000	5	\$10,000	83.33%
WESTERN MICHIGAN UNIVERSITY	\$10,000	1	\$10,000	16.67%
	\$60,000.00	6	\$10,000	100.00%

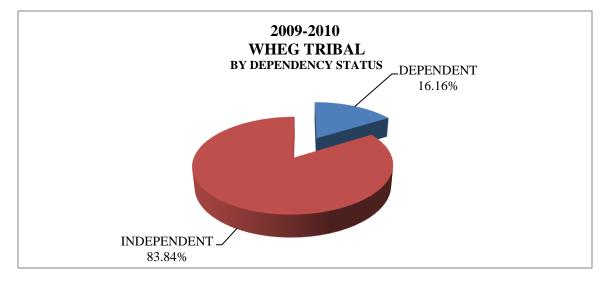
DEPENDENCY STATUS	DOLLARS SPENT	NUMBER OF AWARDS	AVERAGE AWARD	PERCENTAGE OF DOLLARS SPENT
DEPENDENT	\$0	0	\$0	0.00%
INDEPENDENT	\$60,000	6	\$10,000	100.00%
TOTALS	\$60,000.00	4	\$15,000	100.00%

GRADUATE/UNDERGRADUATE STUDENT	DOLLARS SPENT	NUMBER OF AWARDS	AVERAGE AWARD	PERCENTAGE OF DOLLARS SPENT
GRADUATE STUDENT	\$60,000	6	\$10,000	100.00%
UNDERGRADUATE	\$0	0	\$0	0.00%
TOTALS	\$60,000.00	6	\$10,000	100.00%

2009-2010 WISCONSIN HIGHER EDUCATION GRANT (WHEG) TRIBAL COLLEGES

WISCONSIN TRIBAL COLLEGES	DOLLARS SPENT	NUMBER OF AWARDS	AVERAGE AWARD	PERCENTAGE OF DOLLARS SPENT
COLLEGE OF THE MENOMINEE NATION	\$330,613	250	\$1,322	79.35%
LAC COURTE OREILLES OJIBWA	\$86,062	60	\$1,434	20.65%
TOTAL	\$416,675	310	\$1,344	100.00%

YEAR IN SCHOOL	DOLLARS SPENT	NUMBER OF AWARDS	AVERAGE AWARD	PERCENTAGE OF DOLLARS SPENT
FRESHMEN	\$183,988	144	\$1,278	44.16%
SOPHOMORES	\$175,544	123	\$1,427	42.13%
JUNIORS	\$47,700	34	\$1,403	11.45%
SENIORS	\$6,936	7	\$991	1.66%
FIFTH	\$2,507	2	\$1,254	0.60%
TOTAL	\$416,675	310	\$1,344	100.00%



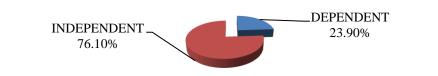
STATUS OF RECIPIENTS	DOLLARS SPENT	NUMBER OF AWARDS	AVERAGE AWARD	PERCENTAGE OF DOLLARS SPENT
DEPENDENT	\$67,334	55	\$1,224	16.16%
INDEPENDENT	\$349,341	255	\$1,370	83.84%
TOTAL	\$416,675	310	\$1,344	100.00%

2009-2010 WISCONSIN HIGHER EDUCATION GRANT (WHEG) WISCONSIN TECHNICAL COLLEGE SYSTEM

COLLEGE	DOLLARS SPENT	NUMBER OF AWARDS	AVERAGE AWARD	PERCENTAGE OF DOLLARS SPENT
BLACKHAWK TECHNICAL COLLEGE	\$822,320	866	\$950	4.93%
CHIPPEWA VALLEY TECHNICAL COLLEGE	\$1,197,953	1,322	\$906	7.18%
FOX VALLEY TECHNICAL COLLEGE	\$1,243,200	1,385	\$898	7.45%
GATEWAY TECHNICAL COLLEGE	\$1,746,727	1,865	\$937	10.47%
INDIANHEAD TECHNICAL COLLEGE	\$711,564	762	\$934	4.26%
LAKESHORE TECHNICAL COLLEGE	\$515,783	585	\$882	3.09%
MADISON COLLEGE	\$1,541,979	1,720	\$896	9.24%
MIDSTATE TECHNICAL COLLEGE MILWAUKEE AREA TECHNICAL	\$634,411	695	\$913	3.80%
COLLEGE	\$3,571,255	3,867	\$924	21.40%
MORAINE PARK TECHNICAL COLLEGE	\$645,162	711	\$907	3.87%
NICOLET TECHNICAL COLLEGE	\$260,158	288	\$903	1.56%
NORTHCENTRAL TECHNICAL COLLEGE	\$704,465	774	\$910	4.22%
NORTHEAST WISCONSIN TECHNICAL	\$1,343,094	1,446	\$929	8.05%
SOUTHWEST TECHNICAL COLLEGE	\$327,196	358	\$914	1.96%
WAUKESHA COUNTY TECHNICAL COLLEGE	\$617,865	681	\$907	3.70%
WESTERN TECHNICAL COLLEGE	\$802,997	882	\$910	4.81%
TOTAL	\$16,686,129	18,207	\$916	100.00%

YEAR IN SCHOOL	DOLLARS SPENT	NUMBER OF AWARDS	AVERAGE AWARD	PERCENTAGE OF DOLLARS SPENT
FIRST	\$9,291,085	10,112	\$919	55.68%
SECOND	\$5,278,094	5,691	\$927	31.63%
THIRD	\$1,543,408	1,710	\$903	9.25%
FOURTH	\$394,115	482	\$818	2.36%
FIFTH	\$179,427	212	\$846	1.08%
TOTAL	\$16,686,129	18,207	\$916	100.00%

2009-2010 WHEG WTC SYSTEM SPENT BY DEPENDENCY STATUS

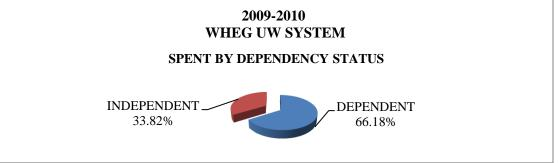


	STATUS OF RECIPIENTS	DOLLARS SPENT	NUMBER OF AWARDS	AVERAGE AWARD	PERCENTAGE OF DOLLARS SPENT
	DEPENDENT	\$3,988,122	4,548	\$877	23.90%
	INDEPENDENT	\$12,698,007	13,659	\$930	76.10%
	TOTAL	\$16,686,129	18,207	\$916	100.00%
te of Wiscor	sin Higher Educational Aids Bo	oard 10/25/10			

State of Wisconsin Higher Educational Aids Board 10/25/10

2009-2010 WISCONSIN HIGHER EDUCATION GRANT (WHEG) UNIVERSITY OF WISCONSIN SYSTEM

UNIVERSITY	DOLLARS SPENT	NUMBER OF AWARDS	AVERAGE AWARD	PERCENTAGE OF DOLLARS SPENT
UW COLLEGES	\$5,359,611	2,513	\$2,133	9.75%
UW EAU CLAIRE	\$3,510,259	1,652	\$2,125	6.38%
UW GREEN BAY	\$2,648,139	1,234	\$2,146	4.82%
UW LA CROSSE	\$2,619,084	1,238	\$2,116	4.76%
UW MADISON	\$5,808,393	2,717	\$2,138	10.57%
UW MILWAUKEE	\$11,549,967	5,228	\$2,209	21.01%
UW OSHKOSH	\$4,540,546	2,134	\$2,128	8.26%
UW PARKSIDE	\$2,753,664	1,178	\$2,338	5.01%
UW PLATTEVILLE	\$2,767,665	1,311	\$2,111	5.03%
UW RIVER FALLS	\$1,661,372	765	\$2,172	3.02%
UW STEVENS POINT	\$4,202,707	1,971	\$2,132	7.64%
UW STOUT	\$2,585,351	1,198	\$2,158	4.70%
UW SUPERIOR	\$986,683	448	\$2,202	1.79%
UW WHITEWATER	\$3,983,929	1,836	\$2,170	7.25%
TOTAL	\$54,977,370	25,423	\$2,163	100%
YEAR IN SCHOOL	DOLLARS SPENT	NUMBER OF AWARDS	AVERAGE AWARD	PERCENTAGE OF DOLLARS SPENT
FRESHMEN	\$15,208,676	7,014	\$2,168	27.66%
SOPHOMORES	\$12,408,291	5,726	\$2,167	22.57%
JUNIORS	\$12,866,192	5,779	\$2,226	23.40%
SENIORS	\$9,344,635	4,282	\$2,182	17.00%
5TH YEAR STUDENTS	\$5,149,576	2,622	\$1,964	9.37%
TOTAL	\$54,977,370	25,423	\$2,163	100.00%



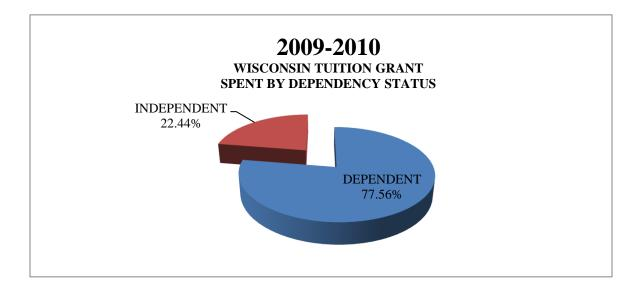
STATUS OF RECIPIENTS	DOLLARS SPENT	NUMBER OF AWARDS	AVERAGE AWARD	PERCENTAGE OF DOLLARS SPENT
DEPENDENT	\$36,386,447	17,189	\$2,117	66.18%
INDEPENDENT	\$18,590,923	8,234	\$2,258	33.82%
TOTAL	\$54,977,370	25,423	\$2,163	100.00%

2009-2010 WISCONSIN TUITION GRANT

COLLEGE OR UNIVERSITY	DOLLARS SPENT	NUMBER OF AWARDS	AVERAGE AWARD	PERCENTAGE DOLLARS SPENT
ALVERNO COLLEGE	\$2,599,757	1,129	\$2,303	10.03%
BELLIN COLLEGE	\$130,793	53	\$2,468	0.50%
BELLIN GREEN BAY	\$55,966	21	\$2,665	0.22%
BELOIT COLLEGE	\$355,470	130	\$2,734	1.37%
CARDINAL STRITCH UNIVERSITY	\$1,192,999	495	\$2,410	4.60%
CARROLL COLLEGE	\$2,073,247	826	\$2,510	8.00%
CARTHAGE COLLEGE	\$840,110	309	\$2,719	3.24%
CONCORDIA UNIVERSITY	\$1,542,021	707	\$2,181	5.95%
EDGEWOOD COLLEGE	\$1,425,269	570	\$2,500	5.50%
FOX VALLEY AVIATION	\$4,350	2	\$2,175	0.02%
LAKELAND COLLEGE	\$910,692	351	\$2,595	3.51%
LAWRENCE UNIVERSITY	\$651,834	238	\$2,739	2.52%
MARANATHA COLLEGE	\$121,155	68	\$1,782	0.47%
MARIAN UNIVERSITY	\$1,873,984	729	\$2,571	7.23%
MARQUETTE UNIVERSITY	\$3,110,071	1,165	\$2,670	12.00%
MILWAUKEE INSTITUTE OF ART & DESIGN	\$536,602	196	\$2,738	2.07%
MILWAUKEE SCHOOL OF ENGINEERING	\$1,870,143	718	\$2,605	7.22%
MT MARY COLLEGE	\$1,341,398	567	\$2,366	5.18%
NORTHLAND COLLEGE	\$333,782	129	\$2,587	1.29%
RIPON COLLEGE	\$944,330	348	\$2,714	3.64%
ST NORBERT COLLEGE	\$1,477,529	547	\$2,701	5.70%
SILVER LAKE COLLEGE	\$264,210	117	\$2,258	1.02%
VITERBO UNIVERSITY	\$1,604,727	635	\$2,527	6.19%
WISCONSIN LUTHERAN COLLEGE	\$649,542	250	\$2,598	2.51%
TOTAL	\$25,909,981	10,300	\$2,516	100.00%

YEAR IN SCHOOL	DOLLARS SPENT	NUMBER OF AWARDS	AVERAGE AWARD	PERCENTAGE DOLLARS SPENT
FRESHMEN	\$7,464,553	2,930	\$2,548	28.81%
SOPHOMORES	\$6,147,260	2,401	\$2,560	23.73%
JUNIORS	\$6,312,436	2,483	\$2,542	24.36%
SENIORS	\$4,638,277	1,866	\$2,486	17.90%
5TH YEAR STUDENTS	\$1,347,455	620	\$2,173	5.20%
TOTAL	\$25,909,981	10,300	\$2,516	100.00%

2009-2010 WISCONSIN TUITION GRANT



STATUS OF RECIPIENTS	DOLLARS SPENT	NUMBER OF AWARDS	AVERAGE AWARD	PEPERCENTAGE OF
DEPENDENT	\$20,096,346	7,587	\$2,649	77.56%
INDEPENDENT	\$5,813,632	2,713	\$2,143	22.44%
TOTAL	\$25,909,978	10,300	\$2,516	100.00%

TUITION REMISSION FOR VETERANS AND DEPENDENTS UW SYSTEM AND WISCONSIN TECHNICAL COLLEGES 2009-2010

SECTORS	DOLLARS SPENT	PERCENTAGE OF TOTAL
UW SYSTEM	\$4,764,642	73.34%
WISCONSIN TECHNICAL COLLEGES	\$1,732,058	26.66%
TOTAL	\$6,496,700	100.00%
UW SYSTEM SECTOR	DOLLARS SPENT	PERCENTAGE OF TOTAL
UW COLLEGES	\$437,432	9.18%
UW EAU CLAIRE	\$281,349	5.90%
UW GREEN BAY	\$297,192	6.24%
UW LA CROSSE	\$188,056	3.95%
UW MADISON	\$588,563	12.35%
UW MILWAUKEE	\$1,095,034	22.98%
UW OSHKOSH	\$483,784	10.15%
UW PARKSIDE	\$158,300	3.32%
UW PLATTEVILLE	\$195,302	4.10%
UW RIVER FALLS	\$112,483	2.36%
UW STEVENS POINT	\$297,609	6.25%
UW STOUT	\$270,150	5.67%
UW SUPERIOR	\$73,959	1.55%
UW WHITEWATER	\$285,429	5.99%
	\$4,764,642	100.00%
TECHNICAL COLLEGE SECTOR	DOLLARS SPENT	PERCENTAGE OF TOTAL
BLACKHAWK TECHNICAL COLLEGE	\$77,600	4.48%
CHIPPEWA VALLEY TECHNICAL COLLEGE	\$104,290	6.02%
FOX VALLEY TECHNICAL COLLEGE	\$182,728	10.55%
GATEWAY TECHNICAL COLLEGE	\$92,913	5.36%
INDIANHEAD TECHNICAL COLLEGE	\$53,092	3.07%
LAKESHORE TECHNICAL COLLEGE	\$55,419	3.20%
MADISON COLLEGE	\$217,605	12.56%
MIDSTATE TECHNICAL COLLEGE	\$93,401	5.39%
MILWAUKEE AREA TECHNICAL COLLEGE	\$202,845	11.71%
MORAINE PARK TECHNICAL COLLEGE	\$50,753	2.93%
NICOLET TECHNICAL COLLEGE	\$30,997	1.79%
NORTHCENTRAL TECHNICAL COLLEGE	\$108,400	6.26%
NORTHEAST WISCONSIN TECHNICAL	\$183,263	10.58%
SOUTHWEST TECHNICAL COLLEGE	\$38,046	2.20%
SOUTHWEST TECHNICAL COLLEGE WAUKESHA COUNTY TECHNICAL COLLEGE	\$38,046 \$79,122	2.20% 4.57%

2009-2010 INDEPENDENT STUDENT GRANT* NUMBER OF PERCENTAGE				
STATUS OF RECIPIENTS	RECIPIENTS	OF RECIPIENTS		
DEFAULTED	96	11.99%		
DEFERRED	0	0.00%		
ENROLLED	0	0.00%		
FORBEARANCE	2	0.25%		
FORGIVENESS	0	0.00%		
FORGIVEN IN FULL	656	81.90%		
INTERIM	0	0.00%		
PAID IN FULL	27	3.37%		
REPAYMENT	9	1.12%		
TOTAL REFUND/WITHDREW	11	1.37%		
TOTAL	801	100.00%		

2009-2010 NURSING STUDENT STIPEND LOAN* NUMBER OF PERCENTAGE

STATUS OF RECIPIENTS	RECIPIENTS	OF RECIPIENTS
DEFAULTED	105	8.74%
DEFERRED	5	0.42%
ENROLLED	12	1.00%
FORBEARANCE	2	0.17%
FORGIVENESS	9	0.75%
FORGIVEN IN FULL	948	78.87%
INTERIM	0	0.00%
PAID IN FULL	99	8.24%
REPAYMENT	3	0.25%
TOTAL REFUND/WITHDREW	19	1.58%
TOTAL	1202	100.00%

2009-2010 PAUL DOUGLAS TEACHER LOAN*

STATUS OF RECIPIENTS	NUMBER OF RECIPIENTS	PERCENTAGE OF RECIPIENTS
DEFAULTED	10	4.69%
DEFERRED	2	0.94%
ENROLLED	0	0.00%
FORBEARANCE	0	0.00%
FORGIVENESS	6	2.82%
FORGIVEN IN FULL	160	75.12%
INTERIM	1	0.47%
PAID IN FULL	29	13.62%
REPAYMENT	4	1.88%
TOTAL REFUND/WITHDREW	1	0.47%
TOTAL	213	100.00%

*These loans are inactive. No new loans are being awarded. HEAB continues to be responsible for administration of loans made when funds were available.

State of Wisconsin Higher Educational Aids Board 10/25/10