INFORMATION October 9, 2009

HIGHER EDUCATIONAL AIDS BOARD BOARD REPORT #10-10

STUDENT AID EXPENDITURES FOR 2008-09

WISCONSIN

HELPING STUDENTS ACHIEVE THEIR

GOALS FOR POST SECONDARY EDUCATION

2008-2009

STATE OF WISCONSIN HIGHER EDUCATIONAL AIDS BOARD OCTOBER, 2009

PROGRAMS ADMINISTERED 2008-2009

BY THE

		HIGHER EDUCATIONAL AIDS BOARD*	IAL AIDS BOARD*				
COLALS BY PROGRAM	DOLLARS	CARRIED FORWARD	09-10 FUNDS	FUNDS	VOUCHERED	REFLINDED	THI
ACARAM TXOTTONE OF THE TANK TO A CONTRACT OF THE TANK TO A CONTRACT OF THE TANK TO A CONTRACT OF THE TANK TANK TANK TANK TANK TANK TANK TANK	APPROPRIATED	FROM 07-08	CARRIED BACK	AVAILABLE		2008-09	SPENT
ACADEMIC EAGELLENCE SCHOLARSHIP	\$3,190,000	\$0	8	\$3,190,000	\$3,135,691	\$12,375	\$3,123,316
HEARING/VISUALLY HANDICAPPED GRANT	\$123,800	\$33,436	80	\$157,236	\$102,985	\$4,788	\$98,197
INDIAN STUDENT ASSISTANCE GRANT	\$787,600	\$23,450	80	\$811,050	\$809,295	\$42,604	\$766 691
MINORITY UNDERGRADUATE RETENTION Independent and Tribal Colleges	\$397,450	\$12,709	80	\$410,159	\$416,733	\$6,799	\$409,934
MINORITY UNDERGRADUATE RETENTION Technical Colleges	\$397,450	\$11,295	0\$	\$408,745	\$430,872	\$23,148	\$407,724
MINORITY TEACHER LOAN	\$262,100	\$0	0\$	\$262,100	\$168,300	\$18,946	\$149,354
NURSING STUDENT LOAN	\$450,000	0\$	0\$	\$450,000	\$442,325	\$9,250	\$433,075
TALENT INCENTIVE PROGRAM GRANT**	\$5,937,424	\$274,956	0\$	\$6,212,380	\$6,112,590	\$103,414	\$6,009,176
TEACHER EDUCATION LOAN	\$275,000	0	0\$	\$275,000	\$268,375	\$4,500	\$263,875
TEACHER OF THE VISUALLY IMPAIRED	\$100,000	O #	0\$	\$100,000	\$112,500	\$9,300	\$103,200
WISCONSIN HIGHER EDUCATION GRANT Tribal Colleges	\$424,000	\$5,442	Q	\$429,442	\$441,804	\$34,155	\$407,649
WISCONSIN HIGHER EDUCATION GRANT UW System ***	\$55,000,000	0\$	SO	\$55,000,000	\$56,000,013	\$1,013,795	\$54,986,218
WISCONSIN HIGHER EDUCATION GRANT Wisconsin Technical Colleges	\$17,548,000	\$224,250	\$250,706	\$17,772,250	\$18,763,900	\$740,944	\$18,022,956
WISCONSIN TUITION GRANT	\$26,077,500	\$527,731	0\$	\$26,605,231	\$27,204,796	\$637.386	\$28 587 410
IOTALS With the exception of Dontal Contrator, McCourt	\$110,970,324	\$1,113,269	\$250,706	\$112,083,593	\$114,410,179	\$2,661,404	\$111,748,775

"With the exception of Dental Capitation, MCOW Capitation, Wisconsin Veterans Remission, MN-WI Reciprocity, ISG (Independent Student Grant), NSSL (Nursing Student Stipend Loan), Paul Douglas Scholarshp and Wisconsin Health Education Assistance Loan. **TIP GRANT figures include \$1,433,624 in 2008-09 of Federal LEAP/SLEAP funds.

Net Spent figures are for the 2008-2009 academic year, \$252,613 carried back from 09-10 academic year,

Prepared by the State of Wisconsin Higher Educational Aids Board

2008-2009 PROGRAMS ADMINISTERED BY THE HIGHER EDUCATIONAL AIDS BOARD*

PROGRAM ACADEMIC EXCELLENCE SCHOLARSHIP	DOLLARS SPENT \$3,123,316	NUMBER OF AWARDS 2,918	AVERAGE AWARD \$1,070
HEARING/VISUALLY HANDICAPPED STUDENT GRANT	\$98,197	66	\$1,488
INDIAN STUDENT ASSISTANCE GRANT	\$766,691	870	\$881
MINORITY UNDERGRADUATE RETENTION GRANT INDEPENDENT COLLEGES/UNIVERSITIES AND TRIBAL COLLEGE	\$409,934	326	\$1,257
MINORITY UNDERGRADUATE RETENTION GRANT - WTC SYSTEM	\$407,724	474	\$860
MINORITY TEACHER LOAN	\$149,354	63	\$2,371
NURSING STUDENT LOAN	\$433,075	236	\$1,835
TALENT INCENTIVE PROGRAM GRANT	\$6,009,176	4,815	\$1,248
TEACHER EDUCATION LOAN	\$263,875	82	\$3,218
TEACHER OF THE VISUALLY IMPAIRED	\$103,200	13	\$7,938
WISCONSIN HIGHER EDUCATION GRANT - TRIBAL COLLEGES	\$407,649	321	\$1,270
WISCONSIN HIGHER EDUCATION GRANT- UW SYSTEM	\$54,986,218	27,162	\$2,024
WISCONSIN HIGHER EDUCATION GRANT - WTC SYSTEM	\$18,022,956	22,041	\$318
WISCONSIN TUITION GRANT	\$26,567,410	10,613	\$2.503
TOTALS	\$111,748,775	70,000	\$1.596

[&]quot;With the exception of Dental Capitation, MCOW Capitation, MN-WI Reciprocity, ISG (Independent Student Grant), NSSL (Nursing Student Stipend Loan), Paul Douglas Scholarship and Wisconsin Health Education Assistance Loan

PREVIOUS YEAR REFUNDS FROM 07-08 RECEIVED AFTER 2007-08 BOOKS WERE CLOSED ARE NOT INCLUDED.

2008-2009 Geographic Distribution of HEAB Program Spending



		Need-Bas	sed Aid			All A	id	
	Dollars	Number	Average	% of	Dollars	Number	Average	% of
Area	Sp <u>ent</u>	of Awards	Award_	Total Spent	Spent	of Awards	Award	Total Spent
Northwest	\$13,053,027	8,543	\$1,528	12.07%	\$13,320,776	8,790	\$1,515	10.93%
Northcentral	\$6,839,734	5,148	\$1,329	6.32%	\$6,943,796	5,245	\$1,324	5.70%
Northeast	\$15,035,886	9,696	\$1,551	13.90%	\$15,341,627	9,964	\$1,540	12.59%
Southwest	\$8,878,460	5,412	\$1,641	8.21%	\$9,173,211	5,681	\$1,615	7.53%
Southcentral	\$18,932,758	11,550	\$1,639	17.50%	\$20,719,933	13,186	\$1,571	17.00%
Southeast	\$39,20 <u>4,</u> 879	23 <u>,2</u> 96	\$1,683	36.24%	\$43,515,121	24,335	\$1,788	35.71%
statewide *	\$6,222,505	3,273	\$1,901	5.75%	\$12,808,430	3,294	\$1,896	10.51%
out-of-state	\$7,500	6	\$2,220	0.01%	\$46,400	11	\$19,445	0.04%
TOTAL	\$108,174,749	66,924	\$1,616	100.00%	\$121,869,294	70,506	\$1,728	100.00%

^{*} The 2-year UW Colleges include 13 campuses throughout the state. HEAB spending for UW Colleges is not seperated by campus.

008-2009 Geographic Distribution of IEAB Program Spending by School	Dollars	Need-Bas Number	Average	% of	Dollars	All A Number	Average	% of
college or University	Spent	of Awards	Average	Total Spent	Spent	of Awards	Average	
orthwest		8,543	\$1,528	12.07%		8,790	\$1,515	Total Sp: 10,93%
	\$13,053,027	-		1 44%	\$13,320,776	1 878		
hippewa Valley Technical College *	\$1,562,556	1,875	\$833		\$1,564,805		\$833	1.28%
ac Courte Oreilles Ojibwa Community College	\$314,558	279	\$1,127	0.29%	\$314,558	279	\$1 ,127	0.26%
orthland College	\$395,243	158	\$2,502	0.37%	\$402,556	165	\$2,440	0.33%
W Eau Claire	\$3,871,856	2,015	\$1,922	3.58%	\$4,043,417	2,173	\$1,861	3.32%
W River Falls	\$1,769,158	910	\$1,944	1 64%	\$1,809,659	947	\$1,911	1.48%
W Stout	\$2,987,410	1,546	\$1,932	2 76%	\$3,012,723	1,569	\$1,920	2 47%
W Superior	\$1,133,965	597	\$1,899	1 05%	\$1,152,527	614	\$1,677	0 95%
isconsin Indianhead Technical College *	\$1,018,281	1,163	\$876	0.94%	\$1,020,531	1,165	\$876	0.84%
orthcentral	\$6,839,734	5,148	\$1,329	6.32%	\$6,943,796	5,245	\$1,324	5.70%
ollege of the Menominee Nation	\$578,551	585	\$989	0 53%	\$578,55 1	585	\$989	0.47%
d-State Technical College *	\$796 889	943	\$845	0.74%	\$796,889	943	\$B45	0.65%
icolet Area Technical College *	\$366,779	435	\$B43	0.34%	\$355,779	435	\$643	0.30%
orthcentral Technical College *	\$827,480	985	\$840	0.76%	\$829,730	988	\$840	0.68%
W Stevens Point	\$4,270,035	2,200	\$1,941	3 95%	\$4,371,847	2 294	\$1,906	3 59%
ortheast		9,696	\$1,551	13.90%		9,964	\$1,540	12.59
	\$15,035,886	•			\$15,341,627			
eilin College of Nursing	\$123,136	56	\$2,199	0 11%	\$129,324	62	\$2,086	0 115
ellin / UWGB	\$100,942	42	\$2,403	0 09%	\$100,942	42	\$2,403	0 089
ox Valley Technical College *	\$1,316,052	1,599	\$823	1 22%	\$1,317,177	1,600	\$823	1 089
skeland College	\$1,126,750	470	\$2,397	1 04%	\$1,130,125	473	\$2 389	0 93%
akeshore Technical College *	\$506,246	627	\$807	0.47%	\$506,246	627	\$807	0.429
*								
swrence University	\$710,666	270	\$2,632	0.66%	\$751,166	306	\$2,455	0.629
ortheast Wisconsin Technical College *	\$1,604,633	1,901	\$844	1.48%	\$1,605,758	1,902	\$844	1.329
aint Norbert College	\$1 636,482	619	\$2,644	1.51%	\$1,687,670	665	\$2,538	1.389
ilver Lake College	\$324,742	168	\$1,933	0.30%	\$389,042	176	\$2,210	0.329
W Green Bay	\$2,775,641	1,450	\$1,914	2 57%	\$2,826.268	1,543	\$1,832	2 329
W Oshkosh	\$4,810,596	2,494	\$1,929	4 45%	\$4 897,909	2,568	\$1,907	4 029
outhwest	\$8,878,460	5,412	\$1,641	8.21%	\$9,173,211	5,681	\$1,615	7.539
outhwest Wisconsin Technical College *	\$461,794	530	\$871	0.43%	\$461,794	530	\$871	0 389
W La Crosse	\$2,832,626	1,448	\$1,956	2 62%	\$3,043,565	1,638	\$1,858	2 503
W Platteville	\$2,698,526	1,496	\$1,938	2 68%	\$2,954,776	1,550	\$1,906	2 42
iterbo University	\$1,613,286	672	\$2,401	1.49%	\$1,639,161	695	\$2,359	1 353
Vestern Technical College	\$1,072,228	1,266	\$B47	0.99%	\$1,073,915	1,268	\$847	0.883
outhcentral		11,550						
	\$18,932,758		\$1,639	17.50%	\$20,719,933	13,186	\$1,571	17.00
eloit College	\$371,243	142	\$2,614	0 34%	\$355,306	155	\$2,486	0.32
lackhawk Technical College *	\$837 252	995	\$841	0 77%	\$837,252	995	\$841	0,69
dgewood College	\$1,576,763	640	\$2,464	1 46%	\$1,591,075	652	\$2,440	1.31
fadison Area Fechnical College *	\$1,903,663	2,302	\$827	1 76%	\$1,906,476	2,306	\$827	1.56
faranatha Baptist Bible College	\$174,851	98	\$1,784	0.16%	\$189,426	111	\$1,707	0.16
farian College	\$2,169,636	923	\$2,351	2 01%	\$2,169,636	923	\$2,351	1 78
foraine Park Technical College *	\$719,966	884	\$814	0 67%	\$719,986	884	\$814	0.59
Ripon Cotlege	\$1,063,945	410	\$2,595	0.98%	\$1,098,820	441	\$2,492	0.90
IW Madison	\$6,156,699	3,141	\$1,960	5 69%	\$7,794,697	4,645	\$1,678	6.40
IW Whitewater	\$3,958,790	2,015	\$1,965	3,66%	\$4,027,279	2,074	\$1,942	3 30
outheast	\$39,204,879	23,296	\$1,683	36.24%	\$43,515,121	24,335	\$1,788	35 71
Iverna College	\$3,138,532	1,452	\$2,162	2.90%	\$3,157,282	1,485	\$2,155	2 59
- I								
ardinal Stritch University	\$1,229,605	578	\$2,127	1.14%	\$1,240,231	586	\$2,116	1 02
arroll College	\$2,213,761	911	\$2,430	2.05%	\$2,235,699	929	\$2,407	1 83
anhage College	\$862,080	345	\$2,492	0.80%	\$884,580	366	\$2,417	0.73
oncordia University Wisconsin	\$1,485,027	698	\$2,128	1 37%	\$1,505,965	717	\$2,100	1 24
ateway Technical College *	\$1,744,186	2,057	\$848	161%	\$1,744,186	2,057	\$848	1.43
Tarquette University	\$3,538,637	1,399	\$2,529	3 27%	\$3,729,007	1,572	\$2,372	3 06
larquette University School of Dentistry	\$0	0	\$0	0.00%	\$1,440,000	160	\$9,000	1.18
fedical College of Wisconsin	\$0	0	\$0	0.00%	\$2,052,500	346	\$5,932	1 68
filwaukee Area Technical College *	\$4,936,931	5,787	\$853	4.56%	\$4,946,494	5,797	\$853	4 08
lilwaukee Institute of Art and Design	\$597,378	243	\$2,458	0.55%	\$600,191	246	\$2,440	0.49
illwaukee School of Engineering	\$1,879,894	759	\$2,477	1.74%	\$1,911,019	788	\$2,425	1 57
filwaukee Teacher Education Center	\$0	0	\$0	0.00%	\$263,875	82	\$3,218	0.22
Tount Mary College	\$1,532,523	693	\$2,211	1.42%	\$1,539,273	700	\$2,199	1 26
JW Milwaukee	\$11,307,166	5,616	\$2,013	10.45%	\$11,495,284	5,739	\$2,003	9.43
IW Parkside	\$3,410,440	1,661	\$2,053	3.15%	\$3,423,378	1,673	\$2,046	2.81
Vaukesha County Technical College *	\$676,609	841	\$805	0 63%	\$677,172	842	\$804	0.56
Visconsin Lutheran College	\$652,110	255	\$2,557	0.60%	\$668,985	270	\$2,478	0.55
tatewide (not divided by campus and or students	\$6,222,505	3273	\$1,901	5.75%	\$12,808,430	3294	\$1,896	10 51
W Cotleges (statewide, not divided by campus)	\$6,222,505	3273	\$1,901	5.75%	\$6,246,130	3294	\$1 ,896	5.13
EMISSION FOR VET AND DEPENDENTS -UW SYSTEM	\$0	n.a.	пa	0.00%	\$5,117,700	n.a.	n a.	4 20
EMSSION FOR VETS AND DEPENDENTS-WTC SYSTE	\$0	n.a.	па	0.00%	\$1,444,600	n.a.	n a.	1 19
Out-of-State (Handicapped Grant or TVI Loan only)	\$7,500	6	\$2,220	0.01%	\$46,400	11	\$19,445	0.04
Sallaudet University -Handicapped	\$900	ī	\$900	0.00%	\$900	1	\$900	0.00
lorthern Illinois University, DeKalb, IL	\$0	ò	\$0	0.00%	\$28,900	4		
							\$7,225	0.02
Rochester Institute of Technology, Rochester, NY	\$6,600	5	\$1,320	0.01%	\$6,600	5	\$1 320	0.01
Vestern Michigan -TVI	\$0	0	\$0	0 00%	\$10,000 \$121,869,294	1	\$10,000	0.01
OTAL	\$108,174,749	66924						

2008-2009 ACADEMIC EXCELLENCE SCHOLARSHIP

	DOLLARS	NUMBER OF	AVERAGE	PERCENTAGE OF
COLLEGES OR UNIVERSITIES	SPENT	SCHOLARS	AWARD	TOTAL DOLLARS SPENT
ALVERNO COLLEGE	11,250	10	\$1,125	0.34%
BELOIT COLLEGE	14,063	13	\$1,082	0.45%
BELLIN COLLEGE	6,188	6	\$1,031	0.21%
CARDINAL STRITCH UNIVERSITY	5,626	6	\$938	0.21%
CARROLL UNIVERSITY	21,938	18	\$1,219	0.62%
CARTHAGE COLLEGE	22,500	20	\$1,125	0.69%
CHIPPEWA VALLEY TECHNICAL COLLEGE	2,249	3	\$750	0.10%
CONCORDIA UNIVERSITY	19,688	18	\$1,094	0.62%
EDGEWOOD COLLEGE	11,812	11	\$1,074	0.38%
FOX VALLEY TECHNICAL COLLEGE	1,125	1	\$1,125	0.03%
INDIANHEAD TECHNICAL COLLEGE	2,250	2	\$1,125	0.07%
LAKELAND COLLEGE	3,375	3	\$1,125	0.10%
LAWRENCE UNIVERSITY	40,500	36	\$1,125	1.23%
MADISON AREA TECHNICAL COLLEGE	2,813	4	\$703	0.14%
MARANATHA COLLEGE	14,625	13	\$1,125	0.45%
MARQUETTE UNIVERSITY	187,870	172	\$1,092	5.89%
MILWAUKEE AREA TECHNICAL COLLEGE	9,563	10	\$956	0.34%
MILWAUKEE INSTITUTE OF ART AND DESIGN	2,813	3	\$938	0.10%
MILWAUKEE SCHOOL OF ENGINEERING	31,125	29	\$1,073	0.99%
MOUNT MARY COLLEGE	6,750	7	\$964	0.24%
NORTHCENTRAL TECHNICAL COLLEGE	2,250	3	\$750	0.10%
NORTHEAST WISCONSIN TECHNICAL COLLEGE	1,125	1	\$1,125	0.03%
NORTHLAND COLLEGE	7,313	7	\$1,045	0.24%
RIPON COLLEGE	34,875	31	\$1,125	1.06%
ST NORBERT COLLEGE	51,188	46	\$1,113	1.58%
UW COLLEGES	23,625	21	\$1,125	0.72%
UW EAU CLAIRE	171,561	158	\$1,086	5.41%
UW GREEN BAY	50,627	93	\$544	3.19%
UW LA CROSSE	210,939	190	\$1,110	6.51%
UW MADISON	1,627,998	1,500	\$1,085	51.41%
UW MILWAUKEE	88,314	81	\$1,090	2.78%
UW OSHKOSH	74,813	69	\$1,084	2.36%
UW PARKSIDE	12,938	12	\$1,078	0.41%
UW PLATTEVILLE	56,250	54	\$1,042	1.85%
UW RIVER FALLS	40,501	37	\$1,095	1.27%
UW STEVENS POINT	101,812	94	\$1,083	3.22%
UW STOUT	25,313	23	\$1,101	0.79%
UW SUPERIOR	18,562	17	\$1,092	0.58%
UW WHITEWATER	60,189	55	\$1,094	1.88%
VITERBO UNIVERSITY	25,875	23	\$1,125	0.79%
WAUKESHA TECHNICAL COLLEGE	563	1	\$563	0.03%
WESTERN TECHNICAL COLLEGE	1,687	2	\$844	0.07%
WISCONSIN LUTHERAN COLLEGE	16,875	15	\$1,125	0.51%
TOTAL	3,123,316	2,918	\$1,070	100.00%

2008-2009 ACADEMIC EXCELLENCE SCHOLARSHIP

UW SYSTEM

WTC SYSTEM

TOTAL

WISCONSIN TRIBAL COLLEGES

		INDEPENDENT		PERCENTAGE OF
YEAR IN \$CHOOL	UW SYSTEM	COLLEGES/UNIVERSITIES	WTC SYSTEM	TOTAL DOLLARS SPENT
FRESHMEN	627	129	13	26.35%
SOPHOMORES	594	124	7	24.85%
JUNIORS	592	129	4	24.85%
SENIORS	591	105	3	23.95%
TOTAL	2,404	487	27	100.00%
	DOLLARS	NUMBER OF	AVERAGE	PERCENTAGE OF
SECTOR	SPENT	AWARDS	AWARD	TOTAL DOLLARS SPENT
INDEPENDENT COLLEGES/UNIVERSITIES	\$536,249	487	\$1,101	17.17%

2,404

27

0

2,918

\$1,066

\$875

\$0

\$1,070

82.07%

0.76%

0.00%

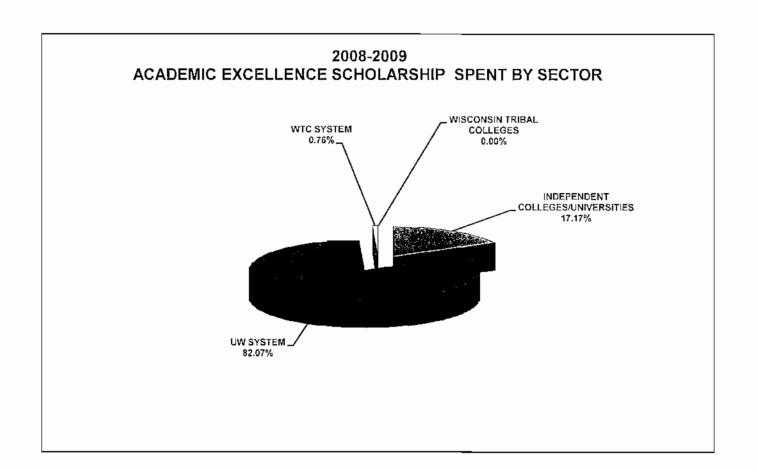
100.00%

\$2,563,442

\$23,625

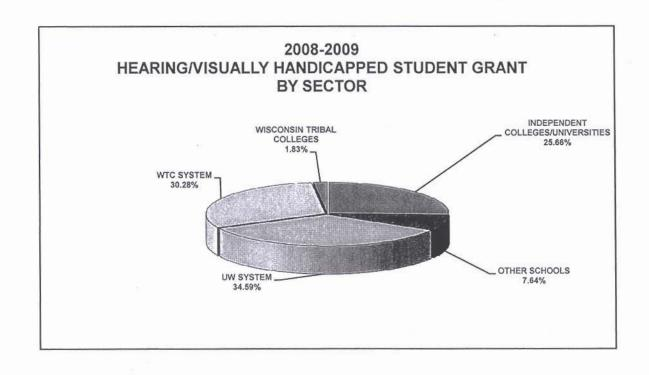
\$0

\$3,123,316



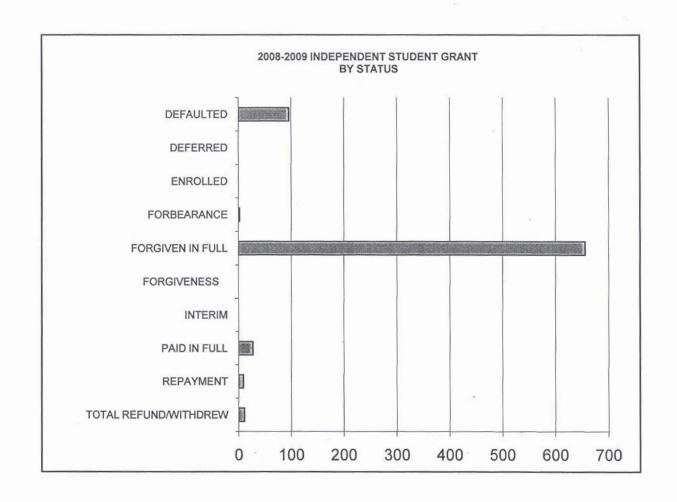
2008-2009 HEARING/VISUALLY HANDICAPPED STUDENT GRANT

	DOLLARS	NUMBER	AVERAGE	PERCENTAGE
COLLEGE OR UNIVERSITY	SPENT	OF AWARDS	AWARD	OF DOLLARS SPENT
ALVERNO COLLEGE	\$1,800	1	\$1,800	1.83%
BLACKHAWK TECHNICAL COLLEGE	\$1,800	1	\$1,800	1.83%
CARROLL UNIVERSITY	\$1,800	1	\$1,800	1.83%
CARTHAGE COLLEGE	\$1,800	2	\$900	1.83%
CHIPPEWA VALLEY TECHNICAL COLLEGE	\$2,700	2	\$1,350	2.75%
COLLEGE OF THE MENOMINEE NATION	\$1,800	1	\$1,800	1.83%
CONCORDIA UNIVERSITY	\$1,800	1	\$1,800	1.83%
FOX VALLEY TECHNICAL COLLEGE	\$4,050	3	\$1,350	4.12%
GALLAUDET UNIVERSITY	\$900	1	\$900	0.92%
GATEWAY TECHNICAL COLLEGE	\$2,285	3	\$762	2.33%
LAKELAND COLLEGE	\$1,800	1	\$1,800	1.83%
MADISON AREA TECHNICAL	\$6,300	4	\$1,575	6.42%
MARIAN UNIVERSITY	\$5,400	3	\$1,800	5.50%
MARQUETTE UNIVERSITY	\$1,800	1	\$1,800	1.83%
MID-STATE TECHNICAL	\$2,700	2	\$1,350	2.75%
MILWAUKEE AREA TECHNICAL COLLEGE	\$4,500	3	\$1,500	4.58%
MILWAUKEE SCHOOL OF ENGINEERING	\$1,800	. 1	\$1,800	1.83%
MOUNT MARY COLLEGE	\$1,800	1	\$1,800	1.83%
NORTHCENTRAL TECHNICAL COLLEGE	\$1,800	1	\$1,800	1.83%
RIPON COLLEGE	\$1,800	1	\$1,800	1.83%
ROCHESTER INSTITUTE OF TECHNOLOGY	\$6,600	5	\$1,320	6.72%
SOUTHWEST WISCONSIN TECHNICAL	\$3,600	2	\$1,800	3.67%
UW COLLEGES	\$3,600	3	\$1,000	3.67%
UW GREEN BAY	\$1,800	1	\$1,800	
UW MADISON	\$1,800	1		1.83%
UW MILWAUKEE	\$11,700	8	\$1,800	1.83%
UW OSHKOSH	\$5,400	3	\$1,463	11.91%
UW PARKSIDE	\$1,800	1	\$1,800	5.50%
UW PLATTEVILLE	\$900	1	\$1,800	1.83%
UW STEVENS POINT	\$3,362		\$900	0.92%
UW WHITEWATER	\$3,600	2 3	\$1,681	3.42%
VITERBO UNIVERSITY			\$1,200	3.67%
WISCONSIN LUTHERAN COLLEGE	\$1,800	1.	\$1,800	1.83%
TOTAL	\$1,800	1	\$1,800	1.83%
TOTAL	\$98,197	66	\$1,488	100.00%
	DOLLARS	NUMBER	AVERAGE	PERCENTAGE
SECTOR	SPENT	OF AWARDS	AWARD	OF DOLLARS SPENT
INDEPENDENT COLLEGES/UNIVERSITIES	\$25,200	15	\$1,680	25.66%
OTHER SCHOOLS	\$7,500	6	\$1,000	7.64%
UW SYSTEM	\$33,962	23	\$1,477	
WTC SYSTEM	\$29,735	21	\$1,477	34.59%
WISCONSIN TRIBAL COLLEGES	\$1,800	1	\$1,800	30.28%
TOTAL	\$98,197	66	\$1,488	1.83%
101112	430,137	00	\$1,400	100.00%
	DOLLARS	NUMBER	AVERAGE	PERCENTAGE
YEAR IN SCHOOL	SPENT	OF AWARDS	AWARD	OF DOLLARS SPENT
FRESHMEN	\$43,297	30	\$1,308	44.09%
SOPHOMORES	\$26,100	18	\$1,276	26.58%
JUNIORS	\$21,600	13	\$1,327	22.00%
SENIORS	\$4,500	3	\$1,312	4.58%
5th YEAR	\$2,700	2	\$1,203	2.75%
TOTAL	\$98,197	66	\$1,488	100.00%
	WATER FIELD	11-130		



2008-2009 INDEPENDENT STUDENT GRANT

	NUMBER OF	PERCENTAGE
STATUS OF RECIPIENTS	RECIPIENTS	OF RECIPIENTS
DEFAULTED	96	11.99%
DEFERRED	0	0.00%
ENROLLED	0	0.00%
FORBEARANCE	2	0.25%
FORGIVENESS	0	0.00%
FORGIVEN IN FULL	656	81.90%
INTERIM	0	0.00%
PAID IN FULL	27	3.37%
REPAYMENT	9	1.12%
TOTAL REFUND/WITHDREW	11	1.37%
TOTAL	801	100.00%

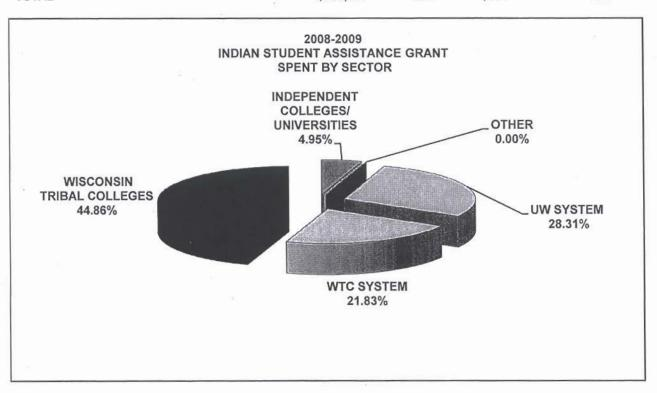


2008-2009 INDIAN STUDENT ASSISTANCE GRANT

	DOLLARS	NUMBER OF	AVERAGE	PERCENTAGE
COLLEGE OR UNIVERSITY	SPENT	AWARDS	AWARD	OF DOLLARS SPENT
ALVERNO COLLEGE	\$2,200	2	\$1,100	0.29%
BLACKHAWK TECHNICAL COLLEGE	\$1,100	1	\$1,100	0.14%
CARDINAL STRITCH UNIVERSITY	\$1,100	1	\$1,100	0.14%
CARROLL UNIVERSITY	\$1,100	1	\$1,100	0.14%
CHIPPEWA VALLEY TECHNICAL COLLEGE	\$6,050	7	\$864	0.79%
COLLEGE OF THE MENOMINEE NATION	\$230,130	287	\$802	30.02%
CONCORDIA UNIVERSITY	\$2,200	3	\$733	0.29%
FOX VALLEY TECHNICAL COLLEGE	\$4,400	4	\$1,100	0.57%
GATEWAY TECHNICAL COLLEGE	\$6,538	7	\$934	0.85%
INDIANHEAD TECHNICAL COLLEGE	\$22,404	24	\$934	2.92%
LAKELAND COLLEGE	\$4,950	5	\$990	0.65%
LAKESHORE TECHNICAL COLLEGE	\$1,650	2	\$825	0.22%
LAC COURTE OREILLES	\$113,790	133	\$856	14.84%
LAWRENCE UNIVERSITY	\$1,100	1	\$1,100	0.14%
MADISON AREA TECHNICAL COLLEGE	\$17,600	21	\$838	2.30%
MARIAN UNIVERSITY	\$2,750	. 3	\$917	0.36%
MARQUETTE UNIVERSITY	\$5,500	6	\$917	0.72%
MIDSTATE TECHNICAL COLLEGE	\$7,150	8	\$894	0.93%
MILWAUKEE AREA TECHNICAL COLLEGE	\$39,050	46	\$849	5.09%
MILWAUKEE INSTITUTE OF ART AND DESIGN	\$1,100	1	\$1,100	0.14%
MILWAUKEE SCHOOL OF ENGINEERING	\$734	1	\$734	0.10%
MORAINE PARK TECHNICAL COLLEGE	\$3,850	4	\$963	0.50%
NICOLET TECHNICAL COLLEGE	\$3,300	3	\$1,100	0.43%
NORTHCENTRAL TECHNICAL COLLEGE	\$5,500	6	\$917	0.72%
NORTHEAST WISCONSIN TECHNICAL COLLEGE	\$42,753	48	\$891	5.58%
NORTHLAND COLLEGE	\$1,100	1	\$1,100	0.14%
SILVER LAKE COLLEGE	\$14,520	17	\$854	1.89%
UW COLLEGES	\$12,650	14	\$904	1.65%
UW EAU CLAIRE	\$16,189	16	\$1,012	2.11%
UW GREEN BAY	\$39,896	40	\$997	5.20%
UW LA CROSSE	\$7,700	7	\$1,100	1.00%
UW MADISON	\$23,283	23	\$1,012	3.04%
UW MILWAUKEE	\$22,000	22	\$1,000	2.87%
UW OSHKOSH	\$26,995	26	\$1,038	3.52%
UW PARKSIDE	\$1,650	2	\$825	0.22%
UW PLATTEVILLE	\$2,200	2	\$1,100	0.29%
UW STEVENS POINT	\$14,063	15	\$938	1.83%
UW STOUT	\$24,200	24	\$1,008	3.16%
UW SUPERIOR	\$17,961	20	\$898	2.34%
UW WHITEWATER	\$8,250	8	\$1,031	1.08%
WAUKESHA COUNTY TECHNICAL COLLEGE	\$535	1	\$535	0.07%
WESTERN TECHNICAL COLLEGE	\$5,500	7	\$786	0.72%
TOTAL	\$766,691	870	\$881	100.00%

2008-2009 INDIAN STUDENT ASSISTANCE GRANT

SECTOR	DOLLARS SPENT	NUMBER OF AWARDS	AVERAGE	PERCENTAGE OF DOLLARS SPENT
INDEPENDENT COLLEGES/UNIVERSITIES	\$38,354	42	\$913	5.00%
OTHER	\$0	0	\$0	0.00%
UW SYSTEM	\$217,037	219	\$991	28.31%
WTC SYSTEM	\$167,380	189	\$886	21.83%
WISCONSIN TRIBAL COLLEGES	\$343,920	420	\$819	44.86%
TOTAL	\$766,691	870	\$881	100.00%



TOP FIVE COLLEGES/UNIVERSITIES	DOLLARS SPENT	NUMBER OF AWARDS	AVERAGE AWARD	PERCENTAGE OF DOLLARS SPENT
COLLEGE OF THE MENOMINEE NATION	\$230,130	287	\$802	21.30%
LAC COURTE OREILLES	\$113,790	133	\$856	17.17%
NORTHEAST WISCONSIN TECHNICAL COLLEGE	\$43,303	48	\$902	6.72%
UW GREEN BAY	\$39,896	40	\$997	6.72%
MILWAUKEE AREA TECHNICAL COLLEGE	\$39,050	46	\$849	8.94%
	\$466,169	554	\$772	60.85%

2008-09 MINORITY TEACHER LOAN

	DOLLARS	NUMBER	AVERAGE	PERCENTAGE OF
COLLEGE OR UNIVERSITY	SPENT	OF AWARDS	AWARD	DOLLARS SPENT
ALVERNO COLLEGE	\$7,500	3	\$2,500	5.02%
CARDINAL STRITCH UNIVERSITY	\$5,000	2	\$2,500	3.35%
CONCORDIA UNIVERSITY	\$1,250	1	\$1,250	0.84%
EDGEWOOD COLLEGE	\$2,500	1	\$2,500	1.67%
MARQUETTE UNIVERSITY	\$2,500	1	\$2,500	1.67%
UW MADISON	\$10,000	4	\$2,500	6.70%
UW MILWAUKEE	\$99,804	42	\$2,376	66.82%
UW OSHKOSH	\$12,500	5	\$2,500	8.37%
UW WHITEWATER	\$8,300	4	\$2,075	5.56%
TOTAL	\$149,354	63	\$2,371	100.00%
	DOLLARS	NUMBER	AVERAGE	PERCENTAGE OF
SECTOR	SPENT	OF AWARDS	AWARD	DOLLARS SPENT
INDEPENDENT COLLEGES/UNIVERSITIES	\$18,750	8	\$2,344	12.55%
UW SYSTEM	\$130,604	55	\$2,375	87.45%
TOTAL	\$149,354	63	\$2,371	100.00%
	NUMBER	PERCENTAGE		
STATUS OF RECIPIENTS	OF RECIPIENTS	OF RECIPIENTS		

INACTIVE STATUS

INACTIVE STATUS: DEFAULTED AND

FORGIVEN IN FULL, PAID IN FULL, DECEASED

883

71.96%

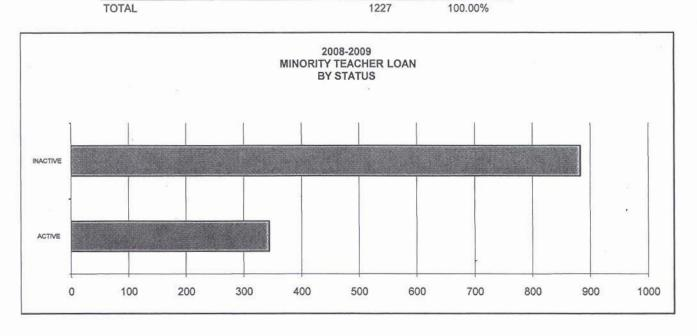
ACTIVE STATUS

ENROLLED, MONTHLY PAYMENT

FORBEARANCE, FORGIVENESS IN

 PROCESS, DEFERMENT AND ENROLLED.
 344
 28.04%

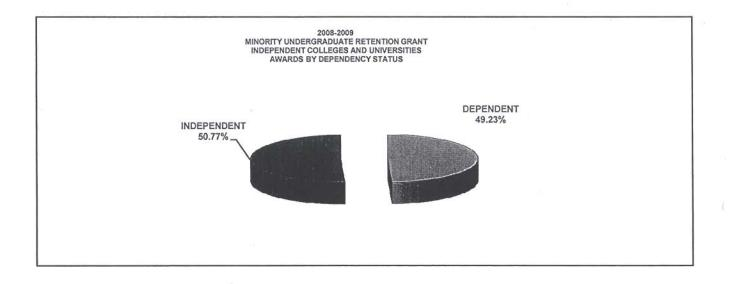
 TOTAL
 1227
 100.00%



2008-2009 MINORITY UNDERGRADUATE RETENTION GRANT INDEPENDENT COLLEGES/UNIVERSITIES AND TRIBAL COLLEGES


	DOLLARS	NUMBER	AVERAGE	PERCENTAGE
COLLEGE OR UNIVERSITY	SPENT	OF AWARDS	AWARD	OF DOLLARS SPENT
ALVERNO COLLEGE	\$101,708	74	\$1,374	24.81%
BELLIN COLLEGE	\$1,320	1	\$1,320	0.32%
BELOIT COLLEGE	\$3,290	5	\$658	0.80%
CARDINAL STRITCH UNIVERSITY	\$52,083	35	\$1,488	12.71%
CARROLL UNIVERSITY	\$9,220	9	\$1,024	2.25%
CARTHAGE COLLEGE	\$2,625	12	\$219	0.64%
COLLEGE OF THE MENOMINEE NATION	\$27,550	42	\$656	6.72%
CONCORDIA UNIVERSITY	\$12,750	13	\$981	3.11%
LAC COURTE OREILLES	\$15,000	7	\$2,143	3.66%
LAKELAND COLLEGE	\$9,900	10	\$990	2.42%
LAWRENCE UNIVERSITY	\$3,950	2	\$1,975	0.96%
MARIAN UNIVERSITY	\$9,753	19	\$513	2.38%
MARQUETTE UNIVERSITY	\$90,210	40	\$2,255	22.01%
MILWAUKEE INSTITUTE OF ART AND DESIGN	\$6,250	6	\$1,042	1.52%
MILWAUKEE SCHOOL OF ENGINEERING	\$12,070	9	\$1,341	2.94%
MOUNT MARY COLLEGE	\$27,151	21	\$1,293	6.62%
RIPON COLLEGE	\$2,505	4	\$626	0.61%
ST NORBERT COLLEGE	\$4,529	5	\$906	1.10%
SILVER LAKE COLLEGE	\$1,320	1	\$1,320	0.32%
VITERBO UNIVERSITY	\$5,250	3	\$1,750	1.28%
WISCONSIN LUTHERAN COLLEGE	\$11,500	8	\$1,438	2.81%
TOTAL	\$409,934	326	\$1,257	100.00%
	DOLLARS	NUMBER	AVERAGE	PERCENTAGE
YEAR IN SCHOOL	SPENT	OF AWARDS	AWARD	OF DOLLARS SPENT
SOPHOMORES	\$164,559	133	\$1,237	40.14%
JUNIORS	\$123,745	103	\$1,201	30.19%
SENIORS	\$82,010	62	\$1,323	20.01%
5TH YEAR STUDENTS	\$39,620	28	\$1,415	9.66%
TOTAL	\$409,934	326	\$1,257	100.00%
	DOLLARS	NUMBER	AVERAGE	PERCENTAGE
STATUS OF RECIPIENTS	SPENT	OF AWARDS	AWARD	OF DOLLARS SPENT
DEPENDENT	\$201,820	154	\$1,311	49.23%
INDEPENDENT	\$208,114	172	\$1,210	50.77%
TOTAL	\$409,934	326	\$1,257	100.00%

BY MINORITY GROUP	DOLLARS SPENT	NUMBER OF AWARDS	AVERAGE AWARD	PERCENTAGE OF DOLLARS SPENT
AFRICAN-AMERICAN	\$244,493	181	\$1,351	59.64%
AMERICAN INDIAN	\$40,515	49	\$827	9.88%
ASIAN-AMERICAN	\$33,921	30	\$1,131	8.27%
HISPANIC	\$91,005	66	\$1,379	22.20%
TOTAL	\$409,934	326	\$1,257	100.00%
	DOLLARS	NUMBER	AVERAGE	PERCENTAGE
BY SECTOR	SPENT	OF AWARDS	AWARD	OF DOLLARS SPENT
INDEPENDENT COLLEGES AND UNIVERSITIES	\$367,384	277	\$1,326	89.62%
TRIBAL COLLEGES	\$42,550	49	\$868	10.38%
TOTAL	\$409,934	326	\$1,257	100.00%



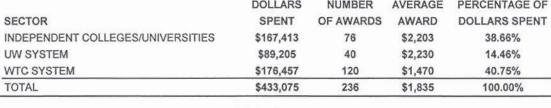
2008-2009 MINORITY UNDERGRADUATE RETENTION GRANT WTC SYSTEM

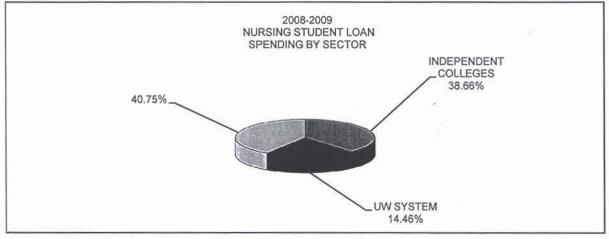
	DOLLARS	NUMBER	AVERAGE	PERCENTAGE
COLLEGE OR UNIVERSITY	SPENT	OF AWARDS	AWARD	OF DOLLARS SPENT
BLACKHAWK TECHNICAL COLLEGE	\$8,000	10	\$800	1.96%
CHIPPEWA VALLEY TECHNICAL COLLEGE	\$8,160	11	\$742	2.00%
FOX VALLEY TECHNICAL COLLEGE	\$6,800	11	\$618	1.67%
GATEWAY TECHNICAL COLLEGE	\$33,600	77.	\$436	8.24%
INDIANHEAD TECHNICAL COLLEGE	\$5,210	3	\$1,737	1.28%
MADISON AREA TECHNICAL COLLEGE	\$35,408	45	\$787	8.68%
MIDSTATE TECHNICAL COLLEGE	\$3,920	9	\$436	0.96%
MILWAUKEE AREA TECHNICAL COLLEGE	\$262,116	226	\$1,160	64.29%
MORAINE PARK TECHNICAL COLLEGE	\$3,650	4	\$913	0.90%
NORTHEAST TECHNICAL COLLEGE	\$12,540	19	\$660	3.08%
NORTHCENTRAL TECHNICAL COLLEGE	\$6,100	16	\$381	1.50%
SOUTHWEST WISCONSIN TECHNICAL COLLEGE	\$590	1	\$0	0.14%
WAUKESHA COUNTY TECHNICAL COLLEGE	\$8,500	21	\$405	2.08%
WESTERN TECHNICAL COLLEGE	\$13,130	21	\$625	3.22%
TOTALS	\$407,724	474	\$860	100.00%
YEAR IN SCHOOL	DOLLARS	NUMBER	AVERAGE	PERCENTAGE
- California	SPENT	OF AWARDS	AWARD	OF DOLLARS SPENT
2ND YEAR	\$355,034	386	\$920	87.08%
3RD YEAR	\$32,042	56	\$572	7.86%
4TH YEAR	\$15,128	24	\$630	3.71%
5TH YEAR STUDENTS	\$5,520	8	\$0	1.35%
TOTAL	\$407,724	474	\$860	100.00%
	DOLLARS	NUMBER	AVERAGE	PERCENTAGE
STATUS OF RECIPIENTS	SPENT	OF AWARDS	AWARD	OF DOLLARS SPENT
DEPENDENT	\$55,808	63	\$886	13.69%
INDEPENDENT	\$351,916	411	\$856	86.31%
TOTAL	\$407,724	474	\$860	100.00%
	DOLLARS	NUMBER	AVERAGE	PERCENTAGE
MINORITY UNDERGRADUATE RETENTION GRANT BY GROUP	SPENT	OF AWARDS	AWARD	OF DOLLARS SPENT
AFRICAN- AMERICAN	\$295,658	322	\$918	72.51%
AMERICAN INDIAN	\$9,689	13	\$745	2.38%
ASIAN-AMERICAN	\$60,025	79	\$760	14.72%
HISPANIC	\$42,352	60	\$706	16.92%
TOTAL	\$407,724	474	\$860	100.00%



2008-09	2	0	0	8	-	0	9
---------	---	---	---	---	---	---	---

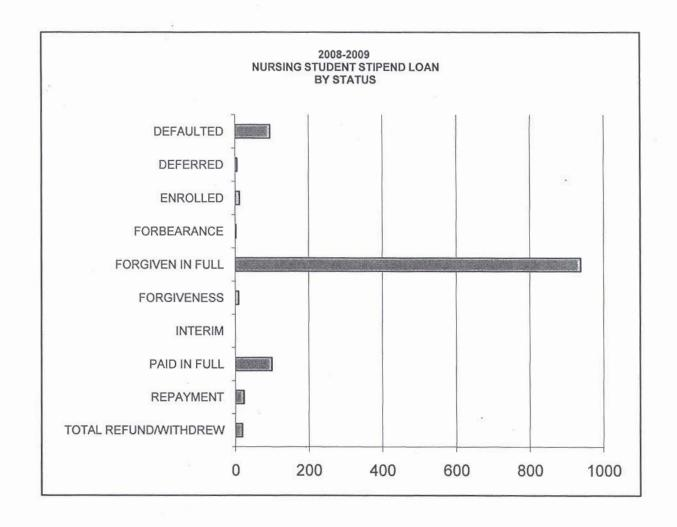
2008-0					
NURSI	NG STUDENT LOAN	DOLLARS	NUMBER	AVERAGE	PERCENTAGE OF
C	OLLEGE OR UNIVERSITY	SPENT	OF AWARDS	AWARD	DOLLARS SPENT
AL	LVERNO COLLEGE	\$13,235	10	\$1,324	3.06%
BI	ELLIN COLLEGE	\$13,225	6	\$2,204	3.05%
BI	ELLIN- GREEN BAY	\$13,235	6	\$2,206	3.06%
BI	LACKHAWK TECHNICAL COLLEGE	\$11,735	12	\$978	2.71%
C	ARROLL UNIVERSITY	\$13,125	5	\$2,625	3.03%
CI	HIPPEWA VALLEY TECHNICAL COLLEGE	\$10,584	8	\$1,323	2.44%
C	ONCORDIA UNIVERSITY	\$12,000	4 .	\$3,000	2.77%
E	DGEWOOD COLLEGE	\$11,485	6	\$1,914	2.65%
F	OX VALLEY TECHNICAL COLLEGE	\$17,235	9	\$1,915	3.98%
G.	ATEWAY TECHNICAL COLLEGE	\$9,700	12	\$808	2.24%
IN	IDIANHEAD TECHNICAL COLLEGE	\$13,235	5	\$2,647	3.06%
L	AKESHORE TECHNICAL COLLEGE	\$6,625	6	\$1,104	1.53%
M	ADISON AREA TECHNICAL COLLEGE	\$13,235	8	\$1,654	3.06%
M	IARIAN UNIVERSITY	\$41,000	15	\$2,733	9.47%
M	ARQUETTE UNIVERSITY	\$13,235	5	\$2,647	3.06%
M	IDSTATE TECHNICAL COLLEGE	\$11,600	12	\$967	2.68%
M	ILWAUKEE SCHOOL OF ENGINEERING	\$13,235	5	\$2,647	3.06%
M	IORAINE PARK TECHNICAL COLLEGE	\$13,153	5	\$2,631	3.04%
M	IT MARY COLLEGE	\$11,990	10	\$1,199	2.77%
N	ICOLET TECHNICAL COLLEGE	\$8,000	9	\$889	1.85%
N	ORTH CENTRAL TECHNICAL COLLEGE	\$10,000	5	\$2,000	2.31%
N	ORTHEAST TECHNICAL COLLEGE	\$13,235	6	\$2,206	3.06%
S	T NORBERT COLLEGE	\$3,000	1	\$3,000	0.69%
S	OUTHWEST TECHNICAL COLLEGE	\$12,135	6	\$2,023	2.80%
U	W EAU CLAIRE	\$13,235	6	\$2,206	3.06%
U	W MILWAUKEE	\$13,235	5	\$2,647	3.06%
· U	W OSHKOSH	\$58,235	27	\$2,157	13.45%
U	W PARKSIDE	\$4,500	2	\$2,250	1.04%
V	TTERBO UNIVERSITY	\$8,648	3	\$2,883	2.00%
V	VAUKESHA COUNTY TECHNICAL COLLEGE	\$12,750	10	\$1,275	2.94%
V	VESTERN TECHNICAL COLLEGE	\$13,235	7	\$1,891	3.06%
Т	OTAL	\$433,075	236	\$1,835	100.00%
	×	DOLLARS	NUMBER	AVERAGE	PERCENTAGE OF
S	ECTOR	SPENT	OF AWARDS	AWARD	DOLLARS SPENT
11	NDEPENDENT COLLEGES/UNIVERSITIES	\$167,413	76	\$2,203	38.66%
U	IW SYSTEM	\$89,205	40	\$2,230	14.46%





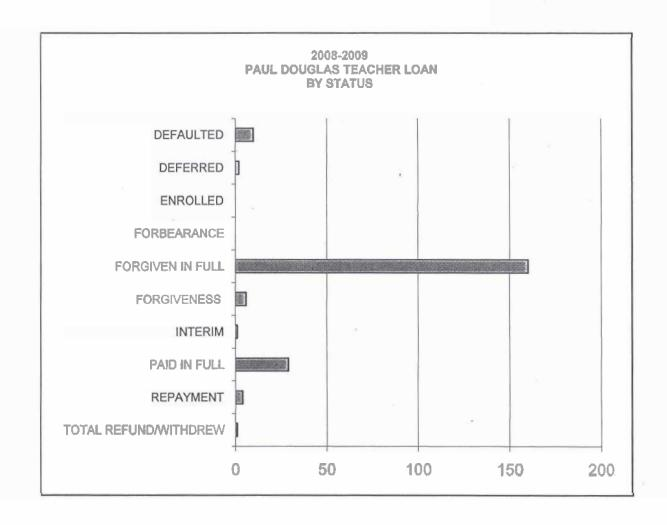
2008-09 NURSING STUDENT STIPEND LOAN

	NUMBER OF	DEDCENTAGE
	NUMBER OF	PERCENTAGE
STATUS OF RECIPIENTS	RECIPIENTS	OF RECIPIENTS
DEFAULTED	105	8.74%
DEFERRED	5	0.42%
ENROLLED	1.75	1.00%
FORBEARANCE	2	0.17%
FORGIVENESS	9	0.75%
FORGIVEN IN FULL	948	78.87%
INTERIM	0	0.00%
PAID IN FULL	99	8.24%
REPAYMENT	3	0.25%
TOTAL REFUND/WITHDREW	19	1.58%
TOTAL	1202	100.00%



2008-09
PAUL DOUGLAS TEACHER LOAN

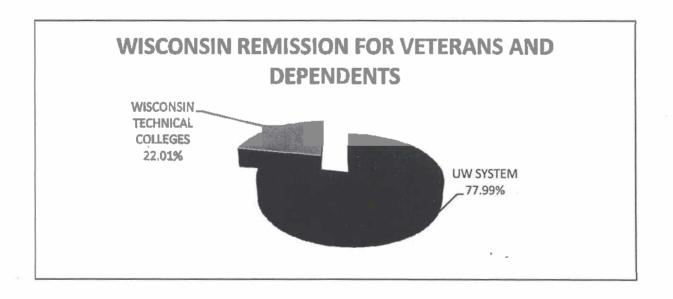
	NUMBER OF	PERCENTAGE
STATUS OF RECIPIENTS	RECIPIENTS	OF RECIPIENTS
DEFAULTED	10	4.69%
DEFERRED	2	0.94%
ENROLLED	0	0.00%
FORBEARANCE	0	0.00%
FORGIVENESS	6	2.82%
FORGIVEN IN FULL	160	75.12%
INTERIM	1	0.47%
PAID IN FULL	29	13.62%
REPAYMENT	4	1.88%
TOTAL REFUND/WITHDREW	1	0.47%
TOTAL	213	100.00%



2008-2009 REMISSION FOR VETERANS AND DEPENDENTS WISCONSIN TECHNICAL COLLEGES AND UW SYSTEM

	DOLLARS	PERCENTAGE
SECTORS	SPENT .	OF TOTAL
UW SYSTEM	\$5,117,700	77.99%
WISCONSIN TECHNICAL COLLEGES	\$1,444,600	22.01%
TOTAL	\$6,582,300	100,00%

	DOLLARS	PERCENTAGE
TECHNICAL COLLEGES	SPENT	OF TOTAL
BLACKHAWK TECHNICAL COLLEGE	\$52,900	3.66%
CHIPPEWA VALLEY TECHNICAL COLLEGE	\$102,400	7.09%
FOX VALLEY TECHNICAL COLLEGE	\$146,000	10.11%
GATEWAY TECHNICAL COLLEGE	\$82,200	5.69%
INDIANHEAD TECHNICAL COLLEGE	\$55,200	3.82%
LAKESHORE TECHNICAL COLLEGE	\$40,000	2.77%
MADISON AREA TECHNICAL COLLEGE	\$219,800	15.22%
MIDSTATE TECHNICAL COLLEGE	\$57,800	4.00%
MILWAUKEE AREA TECHNICAL COLLEGE	\$229,000	15.86%
MORAINE PARK TECHNICAL COLLEGE	\$44,600	3.09%
NICOLET TECHNICAL COLLEGE	\$24,200	1.68%
NORTHCENTRAL TECHNICAL COLLEGE	\$60,800	4.21%
NORTHEAST WISCONSIN TECHNICAL	\$128,500	8.90%
SOUTHWEST TECHNICAL COLLEGE	\$24,600	1.70%
WAUKESHA COUNTY TECHNICAL COLLEGE	\$72,700	5.03%
WESTERN TECHNICAL COLLEGE	\$103,900	7.19%
TOTAL	\$1,444,600	100.00%

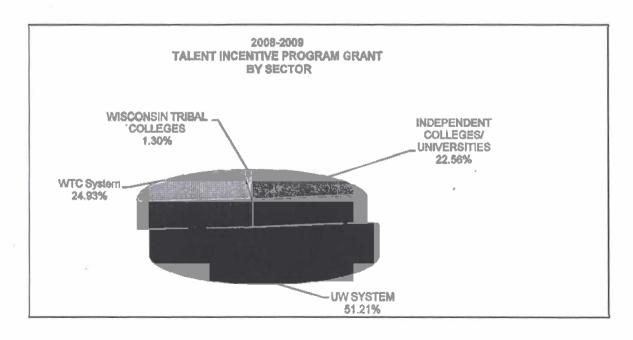


2008-2009
TALENT INCENTIVE PROGRAM GRANT

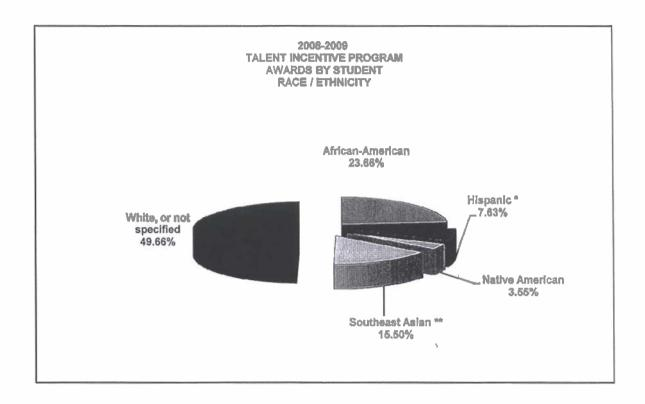
	DOLLARS	NUMBER	AVERAGE	PERCENTAGE OF
COLLEGE OR UNIVERSITY	SPENT	OF AWARDS	AWARD	DOLLARS SPENT
ALVERNO COLLEGE	\$212,262	153	\$1,387	3.53%
BELLIN COLLEGE	\$4,900	4	\$1,225	0.08%
BELLIN GREEN BAY	\$6,000	4	\$1,500	0.10%
BELOIT COLLEGE	\$14,040	11	\$1,276	0.23%
BLACKHAWK TECHNICAL COLLEGE	\$58,998	65	\$908	0.98%
CARDINAL STRITCH UNIVERSITY	\$18,000	17	\$1,059	0.30%
CARROLL COLLEGE	\$86,029	61	\$1,410	1.43%
CARTHAGE COLLEGE	\$19,500	15	\$1,300	0.32%
CHIPPEWA VALLEY TECHNICAL COLLEGI	\$124,967	101	\$1,237	2.08%
COLLEGE OF MENOMINEE NATION	\$35,700	35	\$1,020	0.59%
CONCORDIA UNIVERSITY	\$38,595	31	\$1,245	0.64%
EDGEWOOD COLLEGE	\$29,300	23	\$1,274	0.49%
FOX VALLEY TECHNICAL COLLEGE	\$105,700	81	\$1,305	1.76%
GATEWAY TECHNICAL COLLEGE	\$74,255	62	\$1,198	1.24%
INDIANHEAD TECHNICAL COLLEGE	\$144,550	126	\$1,147	2.41%
LAC COURTE OREILLES	\$42,550	38	\$1,120	0.71%
LAKELAND COLLEGE	\$67,250	52	\$1,293	1.12%
LAKESHORE TECHNICAL COLLEGE	\$57,900	59	\$981	0.96%
LAWRENCE UNIVERSITY	\$32,679	23	\$1,421	0.54%
MADISON AREA TECHNICAL COLLEGE	\$77,518	67	\$1,157	1.29%
MARANATHA COLLEGE	\$7,100	5	\$1,420	0.12%
MARIAN UNIVERSITY	\$141,750	102	\$1,390	2.36%
MARQUETTE UNIVERSITY	\$253,620	176	\$1,441	4.22%
MIDSTATE TECHNICAL COLLEGE	\$69,000	66	\$1,045	1.15%
MILWAUKEE AREA TECHNICAL COLLEGE	\$414,927	343	\$1,210	6.90%
MILWAUKEE INSTITUTE OF ART AND DES	\$32,800	24	\$1,367	0.55%
MILWAUKEE SCHOOL OF ENGINEERING	\$49,483	38	\$1,302	0.82%
MORAINE PARK TECHNICAL COLLEGE	\$95,664	124	\$771	1.59%
MT MARY COLLEGE	\$124,975	90	\$1.389	2.08%
NICOLET TECHNICAL COLLEGE	\$37,800	35	\$1,080	0.63%
NORTH CENTRAL TECHNICAL COLLEGE	\$39,100	39	\$1,003	0.65%
NORTHEAST TECHNICAL COLLEGE	\$76,950	72	\$1,069	1.28%
NORTHLAND COLLEGE	\$20,500	15	\$1,367	0.34%
RIPON COLLEGE	\$41,650	32	\$1,302	0.69%
ST NORBERT COLLEGE	\$41,461	31	\$1,337	0.69%
SILVER LAKE COLLEGE	\$21,850	18	\$1,214	0.36%
SOUTHWEST TECHNICAL COLLEGE	\$34,700	31	\$1,119	0.58%
UW COLLEGES	\$176,661	160	\$1,104	2.94%
UW EAU CLAIRE	\$299,941	224	\$1,339	4.99%
UW GREEN BAY	\$160,554	125	\$1,284	2,67%
UW LA CROSSE	\$167,700	151	\$1,111	2.79%
UW MADISON	\$334,306	255	\$1,311	5.56%
UW MILWAUKEE	\$505,300	386	\$1,309	8.41%
UW OSHKOSH	\$178,300	144	\$1,238	2.97%
UW PARKSIDE	\$371,748	277	\$1,342	6.19%
UW PLATTEVILLE	\$69,500	54	\$1,287	1.16%
UW RIVER FALLS	\$90,100	69	\$1,306	1.50%
UW STEVENS POINT	\$198,200	155	\$1,300	3.30%
UW STOUT	\$218,870	177	\$1,237	3.64%
	4210,010	111	41,201	U.UT 78

2008-2009 TALENT INCENTIVE PROGRAM GRANT

HAL MADIALIAN L MAGICALI OF	20 40 4 E			
	DOLLARS	NUMBER	AVERAGE	PERCENTAGE OF
COLLEGE OR UNIVERSITY, con't	SPENT	OF AWARDS	AWARD	DOLLARS SPENT
UW SUPERIOR	\$59,914	46	\$1,302	1.00%
UW WHITEWATER	\$246,0 59	195	\$1,262	4.09%
VITERBO COLLEGE	\$63,800	43	\$1,484	1.06%
WAUKESHA COUNTY TECHNICAL COLLEC	\$13,900	13	\$1,069	0.23%
WESTERN TECHNICAL COLLEGE	\$72,100	55	\$1,311	1.20%
WISCONSIN LUTHERAN COLLEGE	\$28,200	17	\$1,659	0,47%
TOTAL	6,009,178	4,815	\$1,248	100.00%
	DOLLARS	NUMBER	AVERAGE	PERCENTAGE OF
SECTOR	SPENT	OF AWARDS	AWARD	DOLLARS SPENT
INDEPENDENT COLLEGES/UNIVERSITIES	\$1,355,744	985	\$1,376	22.56%
UW SYSTEM	\$3,077,153	2,418	\$1,273	51.21%
WTC SYSTEM	\$1,498,029	1,339	\$1,119	24.93%
WISCONSIN TRIBAL COLLEGES	\$78,250	73	\$1,072	1.30%
TOTAL	\$6,009,176	4,815	\$1,248	100.00%
	DOLLARS	NUMBER	AVERAGE	PERCENTAGE OF
YEAR IN SCHOOL	SPENT	OF AWARDS	AWARD	DOLLARS SPENT
FRESHMEN	\$2,549,355	2,124	\$1,200	42,42%
SOPHOMORES	\$1,545,810	1,215	\$1,272	25 .72%
JUNIORS	\$1,052,365	803	\$1,311	17.51%
SENIORS	\$593,317	453	\$1,310	9.33%
5th YEAR	\$268,329	220	\$1,220	4.47%
TOTAL	\$6,009,176	4,815	\$1,248	100.00%
	DOLLARS	NUMBER	AVERAGE	PERCENTAGE OF
STATUS OF RECIPIENTS	SPENT	OF AWARDS	AWARD	DOLLARS SPENT
DEPENDENT	\$4,303,001	3,360	\$1,281	71.61%
INDEPENDENT	1,706,175	1,455	- \$1,173	28.39%
TOTAL	6,009,176	4,815 .	\$1,248	100.00%



2008-2009 TALENT INCENTIVE PROGRAM GRANT



	\$6,009,176	100.00%
White	\$2,984,111	49.66%
Southeast Asian **	\$931,585	15.50%
Native American	\$213,395	3.55%
Hispanic *	\$458,432	7.63%
African-American	\$1,421,653	23.66%
RACE/ETHNICITY FOR THE TALL	ENT INCENTIVE PROGRAM .	AWARDS

2008-2009 TEACHER EDUCATION LOAN

	DOLLARS	NUMBER	AVERAGE	PERCENTAGE OF
	SPENT	OF AWARDS	AWARD	DOLLARS SPENT
MILWAUKEE TEACHER EDUCATION CENTER	\$263,875	82,	\$3,218	100%

2008-2009 TEACHER OF THE VISUALLY IMPAIRED LOAN *

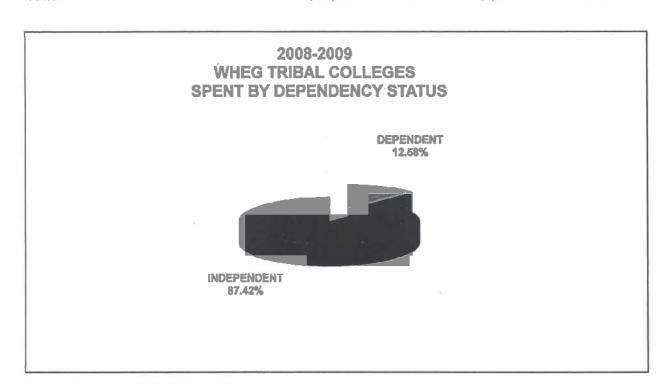
	DOLLAR\$	NUMBER	AVERAGE	PERCENTAGE OF
COLLEGE OR UNIVERSITY	SPENT	OF AWARDS	AWARD	DOLLARS SPENT
NORTHERN ILLINOIS UNIVERSITY	\$28,900.00	4	\$7,225	28.00%
SILVER LAKE COLLEGE	\$64,300.00	8	\$8,038	62.31%
WESTERN MICHIGAN UNIVERSITY	\$10,000.00	1	\$10,000	9.69%
TOTAL *	\$103,200.00	13	\$7,938	100.00%
	DOLLARS	NUMBER	AVERAGE	PERCENTAGE OF
DEPENDENCY STATUS	SPENT	OF AWARDS	AWARD	DOLLARS SPENT
DEPENDENT	\$0.00	0	\$0	0.00%
INDEPENDENT	\$103,200.00	13	\$7,938	100.00%
TOTALS	\$103,200.00	13	\$7,938	100.00%
	DOLLARS	NUMBER	AVERAGE	PERCENTAGE OF
GRADUATE/UNDERGRADUATE STUDENT	SPENT	OF AWARDS	AWARD	DOLLARS SPENT
GRADUATE STUDENT	\$93,200.00	12	\$7,767	90.31%
UNDERGRADUATE	\$10,000.00	1	\$10,000	9.69%
TOTALS	\$103,200.00	13	\$7,938	100.00%

^{*} The appropriation for this grant is \$100,000. \$3,200 was inadvertently disbursed from NSi...

This error was not detected until the books were closed and it was to late to make a correction.

2008-2009 WISCONSIN HIGHER EDUCATION GRANT (WHEG) TRIBAL COLLEGES


	DOLLARS	NUMBER OF	AVERAGE	PERCENTAGE
WISCONSIN TRIBAL COLLEGES	SPENT	AWARDS	AWARD	OF DOLLARS SPENT
COLLEGE OF THE MENOMINEE NATION	\$283,371	220	\$1,288	69.51%
LAC COURTE OREILLES OJIBWA	\$124,278	101	\$1,230	30.49%
TOTAL	\$407,649	321	\$1,270	100.00%
	DOLLARS	NUMBER OF	AVERAGE	PERCENTAGE
YEAR IN SCHOOL	SPENT	AWARD\$	AWARD	OF DOLLARS SPENT
FRESHMEN	\$198,151	153	\$1,295	48.61%
SOPHOMORES	\$174,542	140	\$1,247	42.82%
JUNIORS	\$30,470	24	\$1,270	7.47%
SENIORS	\$1,940	2	\$970	0.48%
FIFTH	\$2,546	. 2	\$1,273	0.62%
TOTAL	\$407,649	321	\$1,270	100.00%



STATUS OF RECIPIENTS	DOLLARS SPENT	NUMBER OF AWARDS	AVERAGE AWARD	PERCENTAGE OF DOLLARS SPENT
DEPENDENT	\$51,276	50	\$1,026	12.58%
INDEPENDENT	\$356,373	271	\$1,315	87.42%
TOTAL	\$407,649	321	\$1,270	100.00%

2008-2009
WISCONSIN HIGHER EDUCATION GRANT (WHEG)
UNIVERSITY OF WISCONSIN SYSTEM

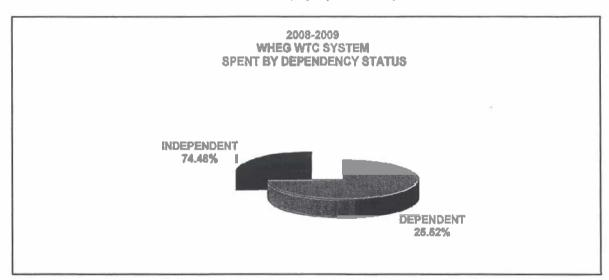
	DOLLARS	NUMBER OF	AVERAGE	PERCENTAGE
UNIVERSITY	SPENT	AWARDS	AWARD	OF DOLLARS SPENT
UW COLLEGES	\$6,029,594	3,096	\$1,948	10.97%
UW EAU CLAIRE	\$3,542,491	1,769	\$2,003	6.44%
UW GREEN BAY	\$2,573,391	1,284	\$2,004	4.68%
UW LA CROSSE	\$2,657,226	1,290	\$2,060	4.83%
UW MADISON	\$5,796,172	2,862	\$2,025	10.54%
UW MILWAUKEE	\$10,754,231	5,195	\$2,070	19.56%
UW OSHKOSH	\$4,541,666	2,294	\$1,980	8.26%
UW PARKSIDE	\$3,030,742	1,379	\$2,198	5.51%
UW PLATTEVILLE	\$2,825,926	1,439	\$1,964	5.14%
UW RIVER FALLS	\$1,679,058	841	\$1,997	3.05%
UW STEVENS POINT	\$4,054,410	2,028	\$1,999	7.37%
UW STOUT	\$2,744,340	1,345	\$2,040	4.99%
UW SUPERIOR	\$1,056,090	531	\$1,989	2.20%
UW WHITEWATER	\$3,700,881	1,809	\$2,046	6.73%
TOTAL	\$54,986,218	27,162	\$2,024	100%
	DOLLARS	NUMBER OF	AVERAGE	PERCENTAGE
YEAR IN SCHOOL	SPENT	AWARDS	AWARĐ	OF DOLLARS SPENT
FRESHMEN	\$14,337,312	7,150	\$2,005	26.07%
SOPHOMORES	\$12,193,999	6,025	\$2,024	23.08%
JUNIORS	\$13,116,964	6,210	\$6,025	23.86%
SENIORS	\$9,036,399	4,401	\$2,053	16.43%
5TH YEAR STUDENTS	\$6,301,544	3,376	\$1,867	11.46%
TOTAL	\$54,986,218	27,162	\$2,024	100.00%



STATUS OF RECIPIENTS	DOLLARS SPENT	NUMBER OF AWARDS	AVERAGE AWARD	PERCENTAGE OF DOLLARS SPENT
DEPENDENT	\$34,512,351	17,433	\$1,980	62.77%
INDEPENDENT	\$20,473,867	9,729	\$2,104	37.23%
TOTAL	\$54,986,218	27,182	\$2,024	100.00%

2008-2009 WISCONSIN HIGHER EDUCATION GRANT (WHEG) WISCONSIN TECHNICAL COLLEGE SYSTEM

	DOLLARS	NUMBER	AVERAGE	PERCENTAGE OF
COLLEGE	SPENT	OF AWARDS	AWARD	DOLLARS SPENT
BLACKHAWK TECHNICAL COLLEGE	\$755,619	906	\$834	4.19%
CHIPPEWA VALLEY TECHNICAL COLLEGE	\$1,407,751	1,748	\$806	7.81%
FOX VALLEY TECHNICAL COLLEGE	\$1,160,117	1,485	\$781	6.44%
GATEWAY TECHNICAL COLLEGE	\$1,617,808	1,896	\$853	8.98%
INDIANHEAD TECHNICAL COLLEGE	\$832,882	1,005	\$829	4.62%
LAKESHORE TECHNICAL COLLEGE	\$439,249	560	\$784	2.44%
MADISON AREA TECHNICAL COLLEGE	\$1,753,307	2,157	\$813	9.73%
MIDSTATE TECHNICAL COLLEGE	\$702,519	846	\$830	3.90%
MILWAUKEE AREA TECHNICAL COLLEGE	\$4,214,266	5,169	\$815	23.38%
MORAINE PARK TECHNICAL COLLEGE	\$595,463	747	\$797	3.30%
NICOLET TECHNICAL COLLEGE	\$317,679	388	\$819	1.76%
NORTHCENTRAL TECHNICAL COLLEGE	\$764,244	918	\$833	4.24%
NORTHEAST WISCONSIN TECHNICAL	\$1,442,983	1,756	\$822	8.01%
SOUTHWEST TECHNICAL COLLEGE	\$410,769	490	\$838	2.28%
WAUKESHA COUNTY TECHNICAL COLLEGE	\$640,037	796	\$804	3.55%
WESTERN TECHNICAL COLLEGE	\$968,263	1,176	\$823	5.37%
TOTAL	\$18,022,956	22,041	\$818	100.00%
	DOLLARS	NUMBER	AVERAGE	PERCENTAGE OF
YEAR IN SCHOOL	SPENT	OF AWARDS	AWARD	DOLLARS SPENT
FIRST	\$9,823,150	11,953	\$822	54.50%
SECOND	\$5,791,906	7,024	\$825	32.14%
THIRD	\$1,705,470	2,126	\$802	9.46%
FOURTH	\$514,404	686	\$750	2.85%
FIFTH	\$188,026	252	\$746	1.04%
TOTAL	\$18,022,956	22,041	\$818	100.00%



		DOLLARS	NUMBER	AVERAGE	PERCENTAGE OF
STATUS OF RECIPIENTS	1	SPENT	OF AWARDS	AWARD	DOLLARS SPENT
DEPENDENT		\$4,607,405	5,979	\$771	25.56%
INDEPENDENT		\$13,415,551	16,062	\$835	74.44%
TOTAL		\$18,022,956	22,041	\$818	100.00%

2008-2009 WISCONSIN TUITION GRANT

	DOLLARS	NUMBER	AVERAGE	PERCENTAGE OF
COLLEGE OR UNIVERSITY	SPENT	OF AWARDS	AWARD	DOLLARS SPENT
ALVERNO COLLEGE	\$2,807,327	1,212	\$2,316	10.57%
BELLIN COLLEGE	\$103,691	45	\$2,304	0.39%
BELLIN GREEN BAY	\$81,707	32	\$2,553	0.31%
BELOIT COLLEGE	\$353,913	126	\$2,809	1.33%
CARDINAL STRITCH UNIVERSITY	\$1,158,422	525	\$2,207	4.36%
CARROLL COLLEGE	\$2,097,572	834	\$2,515	7.90%
CARTHAGE COLLEGE	\$837,430	317	\$2,842	3.15%
CONCORDIA UNIVERSITY	\$1,417,682	646	\$2,195	5.34%
EDGEWOOD COLLEGE	\$1,530,381	611	\$2,506	5.78%
FOX VALLEY AVIATION	\$17,750	6	\$2,958	0.07%
LAKELAND COLLEGE	\$1,042,850	402	\$2,594	3.93%
LAWRENCE UNIVERSITY	\$672,937	244	\$2,758	2.53%
MARANATHA COLLEGE	\$167,701	93	\$1,803	0.63%
MARIAN UNIVERSITY	\$1,968,983	781	\$2,521	7.41%
MARQUETTE UNIVERSITY	\$3,174,272	1,171	\$2,711	11.95%
MILWAUKEE INSTITUTE OF ART & DESIGN	\$557,228	212	\$2,628	2.10%
MILWAUKEE SCHOOL OF ENGINEERING	\$1,802,572	705	\$2,557	6.78%
MT MARY COLLEGE	\$1,364,417	571	\$2,390	5.14%
NORTHLAND COLLEGE	\$373,643	142	\$2,631	1.41%
RIPON COLLEGE	\$1,017,990	373	\$2,729	3.83%
ST NORBERT COLLEGE	\$1,587,492	582	\$2,728	5.98%
SILVER LAKE COLLEGE	\$287,052	132	\$2,175	1.08%
VITERBO UNIVERSITY	\$1,533,788	622	\$2,466	5.77%
WISCONSIN LUTHERAN COLLEGE	\$610,610	229	\$2,666	2.30%
TOTAL	\$26, 567,410	10,613	\$2,503	100.00%
	DOLLARS	NUMBER	AVERAGE	PERCENTAGE OF
YEAR IN SCHOOL	SPENT	OF AWARDS	. AWARD	DOLLARS SPENT
FRESHMEN	\$7,418,678	2,940	\$2,523	27.92%
SOPHOMORES	\$6,14 7,488	2,390	\$2,572	23.14%
JUNIORS	\$6,725,600	2,667	\$2,522	25,32%
SENIORS	\$4,916,538	1,960	\$2,508	18.30%
5TH YEAR STUDENTS	\$1,359,106	656	\$2,072	. 5.12%
TOTAL	\$26,567,410	10,613	\$2,503	100.00%

2008-2009 WRLCONSENTUITION GRANT OPENT BY DEPENDENCY STATUS



	DOLLARS	NUMBER	AVERAGE	PERCENTAGE OF
STATUS OF RECIPIENTS	SPENT	OF AWARDS	AWARD	DOLLARS SPENT
DEPENDENT	\$20,220,142	7,593	\$2,663	76.11%
INDEPENDENT	\$6,347,268	3,020	\$2,102	23.89%
TOTAL	\$26,567,410	10,613	\$2,503	100.00%

REFUND FOR LAKELAND APPLIED TO TIP SHOULD HAVE BEEN TG. THIS REPORT REFLECTS THE CORRECTION.