## HIGHER EDUCATIONAL AIDS BOARD BOARD REPORT #09-18

STUDENT AID EXPENDITURES FOR 2007-2008

# WISCONSIN HELPING SUTDENTS ACHIEVE THEIR POST-SECONDARY EDUCATION GOALS

## STUDENT AID EXPENDITURES 2007 - 2008

STATE OF WISCONSIN HIGHER EDUCATIONAL AIDS BOARD

#### PROGRAMS ADMINISTERED

#### BY THE

#### HIGHER EDUCATIONAL AIDS BOARD\*

**CARRIED TOTALS BY PROGRAM DOLLARS FORWARD** 06-07 REFUNDS **FUNDS** VOUCHERED REFUNDED NET Received in **PROGRAM APPROPRIATED** FROM 06-07\*\*\* 07-08\*\*\* **SPENT** AVAILABLE 2007-08 ACADEMIC EXCELLENCE SCHOLARSHIP \$3,170,000 \$0 \$0 \$3,170,000 \$3,179,097 \$9,573 \$3,169,524 HEARING/VISUALLY HANDICAPPED GRANT \$0 \$0 \$90,364 \$123,800 \$123,800 \$91,678 \$1,314 INDIAN STUDENT ASSISTANCE GRANT \$787,600 \$0 \$0 \$787,600 \$795,694 \$31,544 \$764,150 MINORITY UNDERGRADUATE RETENTION \$387.950 \$0 \$0 \$387.950 \$379.934 \$4.693 \$375.241 Independent and Tribal Colleges MINORITY UNDERGRADUATE RETENTION \$387,950 \$0 \$0 \$387.950 \$390.155 \$13,500 \$376.655 Technical Colleges MINORITY TEACHER LOAN \$262,100 \$0 \$0 \$262,100 \$192,147 \$11.300 \$180.847 NURSING STUDENT LOAN \$450.000 \$0 \$0 \$450,000 \$373.973 \$2.128 \$371.845 TALENT INCENTIVE PROGRAM GRANT\*\* \$0 \$0 \$5,957,725 \$5,957,725 \$123,301 \$5,682,769 \$5,806,070 TEACHER EDUCATION LOAN \$275,000 \$0 \$0 \$275,000 \$270,500 \$21,250 \$249,250 TEACHER OF THE VISUALLY IMPAIRED \$100,000 \$0 \$0 \$100,000 \$100,000 \$0 \$100,000 WISCONSIN HIGHER EDUCATION GRANT \$414,000 \$0 \$0 \$414,000 \$419,532 \$10,974 \$408,558 Tribal Colleges \$0 WISCONSIN HIGHER EDUCATION GRANT \$50,000,000 \$0 \$50,000,000 \$50,837,415 \$1,006,574 \$49,830,841 UW System \*\*\* \$17,559,494 WISCONSIN HIGHER EDUCATION GRANT \$17,130,200 \$0 \$0 \$17,130,200 \$653,544 \$16,905,950 Wisconsin Technical Colleges WISCONSIN TUITION GRANT \$25,456,600 \$0 \$0 \$25,456,600 \$25,496,397 \$567,528 \$24,928,869 **TOTALS** \$104,902,925 \$0 \$0 \$104,902,925 \$105,892,086 \$2,457,223 \$103,434,863

<sup>\*</sup>With the exception of Dental Capitation, MCOW Capitation, MN-WI Reciprocity, ISG (Independent Student Grant), NSSL (Nursing Student Stipend Loan), Paul Douglas Scholarship and the Wisconsin Health Education Assistance Loan

<sup>\*\*</sup>TIP GRANT figures include \$1.453.845 of Federal LEAP/SLEAP funds.

<sup>\*\*\*</sup>In the first year of a Biennial Budget there are no funds carried forward from the previous year and not refunds from previous year applied. All refunds and funds remaining from the previous year would be allocated to the state's General Purpose Revenue.

### PROGRAMS ADMINISTERED BY THE

#### HIGHER EDUCATIONAL AIDS BOARD\*

	DOLLARS	NUMBER OF	AVERAGE	
PROGRAM	SPENT	AWARDS	AWARD	
ACADEMIC EXCELLENCE SCHOLARSHIP	\$3,169,524	2,923	\$1,084	
HEARING/VISUALLY HANDICAPPED STUDENT GRANT	\$90,364	57	\$1,585	
INDIAN STUDENT ASSISTANCE GRANT	\$764,150	847	\$902	
MINORITY UNDERGRADUATE RETENTION GRANT	•			
INDEPENDENT COLLEGES/UNIVERSITIES AND TRIBAL COLLEGES	\$375,241	291	\$1,289	
MINORITY UNDERGRADUATE RETENTION GRANT - WTC SYSTEM	<b>#270 055</b>	501	<b>#750</b>	
MINORITY UNDERGRADUATE RETENTION GRANT - WTC 5751EM	\$376,655	301	\$752	
MINORITY TEACHER LOAN	\$180,847	81	\$2,233	
THIN OTHER ESTATE	ψ.00,0 ···	٥.	Ψ2,200	
NURSING STUDENT LOAN	\$371,845	193	\$1,927	
TALENT INCENTIVE PROGRAM GRANT	\$5,682,769	4,560	\$1,246	
TEACHER EDUCATION LOAN	\$249,250	82	\$3,040	
TEACHER OF THE VISUALLY IMPAIRED	\$100,000	11	\$9,091	
WISCONSIN HIGHER EDUCATION GRANT - TRIBAL COLLEGES	\$408,558	291	\$1,404	
WISCONSINTIIGHER EDUCATION GRANT - TRIBAE COLLEGES	<b>\$400,330</b>	291	φ1,404	
WISCONSIN HIGHER EDUCATION GRANT- UW SYSTEM	\$49,830,841	26,342	\$1,892	
	<b>*</b> 10,000,000		* .,	
WISCONSIN HIGHER EDUCATION GRANT - WTC SYSTEM	\$16,905,950	23,828	\$709	
WISCONSIN TUITION GRANT	\$24,928,869	10,073	\$2,475	
TOTALS	\$103,434,863	70,080	\$1,476	

<sup>\*</sup>With the exception of Dental Capitation, MCOW Capitation, MN-WI Reciprocity, ISG (Independent Student Grant), NSSL (Nursing Student Stipend Loan), Paul Douglas Scholarship and Wisconsin Health Education Assistance Loan.

#### 2007-2008 Geographic Distribution of HEAB Program Spending



		Need-Ba	sed Aid			All A	id	
Area	Dollars Spent	Number of Awards	Average Award	% of Total Spent	Dollars Spent	Number of Awards	Average Award	% of Total Spent
Northwest	\$12,390,230	8,916	\$1,390	12.42%	\$12,648,420	9,154	\$1,382	11.83%
Northcentral	\$6,359,634	5,176	\$1,229	6.38%	\$6,456,384	5,265	\$1,226	6.04%
Northeast	\$13,630,708	9,576	\$1,423	13.67%	\$13,959,006	9,812	\$1,423	13.06%
Southwest	\$8,364,455	5,588	\$1,497	8.39%	\$8,654,140	5,852	\$1,479	8.10%
Southcentral	\$17,565,676	11,531	\$1,523	17.61%	\$19,390,263	13,210	\$1,468	18.14%
Southeast	\$35,803,306	23,065	\$1,552	35.90%	\$40,116,255	24,150	\$1,661	37.53%
statewide *	\$5,617,273	3,125	\$1,798	5.63%	\$5,631,335	3,140	\$1,793	5.27%
out-of-state	\$5,960	6	\$993	0.00%	\$31,960	10	\$3,196	0.03%
TOTAL	\$99,737,242	66,983	\$1,489	100.00%	\$106,887,763	70.593	\$1.514	100.00%

<sup>\*</sup> The 2-year UW Colleges include 13 campuses throughout the state. HEAB spending for UW Colleges is not separated by campus.

College or University	\$\$ Spent	# of Awards	Ave Award	% of Total	\$\$ Spent	# of Awrds	Ave Awrd	% of Total
Northwest	\$12,390,230	8,916	\$1,390	12.42%	\$12,648,420	9,154	\$1,382	11.83%
Chippewa Valley Technical College *	\$1,581,836	2,164	\$731	1.59%	\$1,581,836	2,164	\$731	1.48%
Lac Courte Oreilles Ojibwa Community College	\$387,438	331	\$1,171	0.39%	\$387,438	331	\$1,171	0.36%
Northland College	\$405,369	160	\$2,534	0.41%	\$409,869	164	\$2,499	0.38%
UW Eau Claire UW River Falls	\$3,395,941 \$1,709,503	1,896 930	\$1,791 \$1,838	3.40% 1.71%	\$3,555,694 \$1,755,065	2,044 972	\$1,740 \$1,806	3.33% 1.64%
UW Stout	\$2,744,446	1,533	\$1,790	2.75%	\$2,772,571	1,558	\$1,780	2.59%
UW Superior	\$1,142,878	624	\$1,832	1.15%	\$1,161,441	641	\$1,812	1.09%
Wisconsin Indianhead Technical College *	\$1,022,819	1,278	\$800	1.03%	\$1,024,506	1,280	\$800	0.96%
Northcentral	\$6,359,634	5,176	\$1,229	6.38%	\$6,456,384	5,265	\$1,226	6.04%
College of the Menominee Nation	\$522,360	478	\$1,093	0.52%	\$522,360	478	\$1,093	0.49%
Mid-State Technical College *	\$740,851	1,026	\$722	0.74%	\$740,851	1,026	\$722	0.69%
Nicolet Area Technical College *	\$348,874	452	\$772	0.35%	\$348,874	452	\$772	0.33%
Northcentral Technical College * UW Stevens Point	\$785,738 \$3,961,811	1,055 2,165	\$745 \$1,830	0.79% 3.97%	\$785,738 \$4,058,561	1,055 2,254	\$745 \$1,801	0.74% 3.80%
Northeast	\$13,630,708	9,576	\$1,423	13.67%	\$13,959,006	9,812	\$1,423	13.06%
Bellin College of Nursing	\$150,481	66	\$2,280	0.15%	\$154,980	70	\$2,214	0.14%
Bellin / UWGB	\$83,744	40	\$2,094	0.08%	\$85,994	42	\$2,047	0.08%
Fox Valley Technical College *	\$1,137,965	1,653	\$688	1.14%	\$1,139,090	1,654	\$689	1.07%
Lakeland College	\$1,004,882	412	\$2,439	1.01%	\$1,008,257	415	\$2,430	0.94%
Lakeshore Technical College *	\$435,006	594	\$732	0.44%	\$435,006	594	\$732	0.41%
Lawrence University	\$765,056	293	\$2,611	0.77%	\$806,681	330	\$2,444	0.75%
Northeast Wisconsin Technical College *	\$1,552,022	2,108	\$736	1.56%	\$1,552,022	2,108	\$736	1.45%
Saint Norbert College Silver Lake College	\$1,574,671 \$309,917	612 163	\$2,573 \$1,901	1.58% 0.31%	\$1,630,359 \$383,917	662 170	\$2,463 \$2,258	1.53% 0.36%
UW Green Bay	\$2,445,752	1,363	\$1,794	2.45%	\$2,498,988	1,412	\$2,236 \$1,770	2.34%
UW Oshkosh	\$4,171,212	2,272	\$1,836	4.18%	\$4,263,712	2,355	\$1,810	3.99%
Southwest	\$8,364,455	5,588	\$1,497	8.39%	\$8,654,140	5,852	\$1,479	8.10%
Southwest Wisconsin Technical College *	\$463,124	623	\$743	0.46%	\$464,249	624	\$744	0.43%
UW La Crosse	\$2,612,693	1,422	\$1,837	2.62%	\$2,815,194	1,605	\$1,754	2.63%
UW Platteville	\$2,658,244	1,464	\$1,816	2.67%	\$2,715,616	1,518	\$1,789	2.54%
Viterbo University	\$1,591,430	686	\$2,320	1.60%	\$1,617,867	710	\$2,279	1.51%
Western Technical College *	\$1,038,964	1,393	\$746	1.04%	\$1,041,214	1,395	\$746	0.97%
Southcentral Beloit College	<b>\$17,565,676</b> \$350,921	<b>11,531</b> 136	<b>\$1,523</b> \$2,580	<b>17.61%</b> 0.35%	<b>\$19,390,263</b> \$363,296	<b>13,210</b> 148	<b>\$1,468</b> \$2,455	<b>18.14%</b> 0.34%
Blackhawk Technical College *	\$722,637	969	\$746	0.72%	\$722,637	969	\$2,455 \$746	0.68%
Edgewood College	\$1,488,564	614	\$2,424	1.49%	\$1,501,034	627	\$2,394	1.40%
Madison Area Technical College *	\$1,743,850	2,440	\$715	1.75%	\$1,747,225	2,444	\$715	1.63%
Maranatha Baptist Bible College	\$106,691	78	\$1,368	0.11%	\$120,191	90	\$1,335	0.11%
Marian College	\$1,857,482	802	\$2,316	1.86%	\$1,863,107	807	\$2,309	1.74%
Moraine Park Technical College *	\$670,296	921	\$728	0.67%	\$670,296	921	\$728	0.63%
Ripon College	\$1,062,892	417	\$2,549	1.07%	\$1,089,892	441	\$2,471	1.02%
UW Madison	\$5,833,312	3,115	\$1,873	5.85% 3.74%	\$7,511,301	4,659	\$1,612	7.03%
UW Whitewater Southeast	\$3,729,031 <b>\$35,803,306</b>	2,039 <b>23,065</b>	\$1,829 <b>\$1,552</b>	35.90%	\$3,801,284 <b>\$40,116,255</b>	2,104 <b>24,150</b>	\$1,807 <b>\$1,661</b>	3.56% <b>37.53%</b>
Alverno College	\$2,782,667	1,348	\$2,064	2.79%	\$2,819,854	1,368	\$2,061	2.64%
Cardinal Stritch University	\$946,753	441	\$2,147	0.95%	\$956,128	448	\$2,134	0.89%
Carroll College	\$2,166,363	908	\$2,386	2.17%	\$2,189,989	930	\$2,355	2.05%
Carthage College	\$969,783	416	\$2,331	0.97%	\$997,908	441	\$2,263	0.93%
Concordia University Wisconsin	\$1,333,193	622	\$2,143	1.34%	\$1,352,568	638	\$2,120	1.27%
Gateway Technical College *	\$1,605,029	2,163	\$742	1.61%	\$1,606,154	2,164	\$742	1.50%
Marquette University	\$3,467,757	1,396	\$2,484	3.48%	\$3,666,552	1,578	\$2,324	3.43%
Marquette USchool of Dentistry	\$0	0	\$0 \$0	0.00%	\$1,400,400	160	\$8,753	1.31%
Medical College of Wisconsin Milwaukee Area Technical College *	\$0 \$4,554,774	0 6,072	\$0 \$750	0.00% 4.57%	\$2,052,500 \$4,565,462	351 6,085	\$5,848 \$750	1.92% 4.27%
Milwaukee Insti of Art and Design	\$555,822	225	\$2,470	0.56%	\$559,197	228	\$2,453	0.52%
Milwaukee School of Engineering	\$1,838,632	741	\$2,481	1.84%	\$1,872,757	773	\$2,423	1.75%
Milwaukee Teacher Ed Center	\$0	0	\$0	0.00%	\$249,250	82	\$3,040	0.23%
Mount Mary College	\$1,324,073	608	\$2,178	1.33%	\$1,334,198	617	\$2,162	1.25%
JW Milwaukee	\$10,029,715	5,347	\$1,876	10.06%	\$10,234,780	5,482	\$1,867	9.58%
JW Parkside	\$2,980,357	1,587	\$1,878	2.99%	\$2,993,295	1,599	\$1,872	2.80%
Waukesha County Tech College *	\$670,752	957	\$701	0.67%	\$670,752	957	\$701	0.63%
Visconsin Lutheran College	\$577,636	234	\$2,469	0.58%	\$594,511	249	\$2,388	0.56%
JW Colleges - statewide	\$5,617,273	3,125	\$1,798	5.63%	\$5,631,335	3,140	\$1,793	5.27%
Out-of-State (HG &TVonly)	\$5,960 \$3,600	6	<b>\$993</b>	0.00%	\$31,960 \$3,600	10	\$3,196 \$1,800	0.03%
Gallaudet University Northern Illinois U, DeKalb	\$3,600 \$0	2 0	\$0 \$0	0.00% 0.00%	\$3,600 \$26,000	2 4	\$1,800 \$6,500	0.00% 0.02%
Rochester, NY IT	\$2,360	4	\$0 \$590	0.00%	\$26,000	4	\$590	0.02%
TOTAL	\$99,737,242	66,983	\$1,489	100.00%	\$106,887,763	70,593	\$1,514	100.00%

<sup>\*</sup>Primary Campus for the Technical College

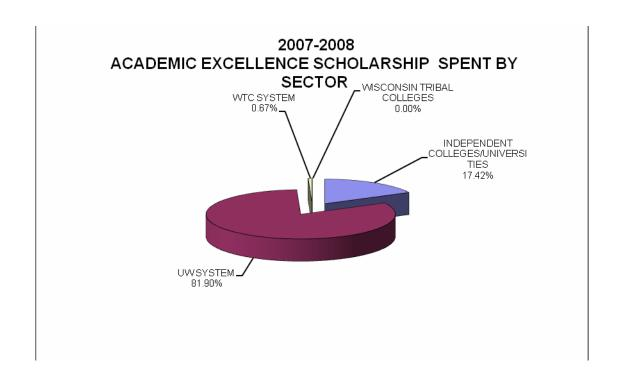
2007-2008 ACADEMIC EXCELLENCE SCHOLARSHIP

COLLEGES OR UNIVERSITIES SPENT SCHOLARS AWARD SPENT ALVERNO COLLEGE 8.437 8 \$ 31,055 0.27% BELDIT COLLEGE 12,375 12 31,031 0.41% BELLIN COLLEGE 4.499 4 \$ \$1,125 0.14% BELLIN COLLEGE 2,250 2 \$ 1,125 0.07% CARDIL UNIVERSITY 5.625 5 \$ 1,125 0.17% CARDIL UNIVERSITY 23,626 22 \$ 1,074 0.75% CARROLL UNIVERSITY 23,626 22 \$ 1,074 0.75% CARROLL UNIVERSITY 16,675 15 \$ 1,125 0.51% CONCORDIA UNIVERSITY 16,675 15 \$ 1,125 0.51% CONCORDIA UNIVERSITY 16,675 15 \$ 1,125 0.51% CONCORDIA UNIVERSITY 16,675 15 \$ 1,125 0.05% CATEWAY TECHNICAL COLLEGE 11,812 11 \$1,074 0.38% FOX VALLEY TECHNICAL COLLEGE 1,125 1 \$ 1,125 0.03% INDIANNEAD TECHNICAL COLLEGE 1,125 1 \$ 1,125 0.03% INDIANNEAD TECHNICAL COLLEGE 1,687 2 \$ 844 0.07% LAWERNOE UNIVERSITY 41,625 37 \$ 1,125 0.03% INDIANNEAD TECHNICAL COLLEGE 3,375 3 \$ 1,125 0.10% MADISON AREA TECHNICAL COLLEGE 13,500 12 \$ 1,125 0.10% MADISON AREA TECHNICAL COLLEGE 13,500 12 \$ 1,125 0.10% MADISON AREA TECHNICAL COLLEGE 13,500 12 \$ 1,125 0.41% INDIANNEAD TECHNICAL COLLEGE 14,625 37 \$ 1,125 0.10% INDIANNEAD TECHNICAL COLLEGE 13,500 12 \$ 1,125 0.41% INDIANNEAD TECHNICAL COLLEGE 14,625 37 \$ 1,125 0.41% INDIANNEAD TECHNICAL COLLEGE 14,625 37 \$ 1,125 0.41% INDIANNEAD TECHNICAL COLLEGE 10,688 13 \$ 822 0.44% INDIANNEAD TECHNICAL COLLEGE 10,688 13 \$ 822 0.44% INDIANNEAD TECHNICAL COLLEGE 10,688 13 \$ 1,125 0.17% INDIANNEAD TECHNICAL COLLEGE 10,688 13 \$ 1,125 0.10% INDIANNEAD TECHNICAL COLLEGE 10,686 13 \$ 1,125 0.10% INDIANNEAD TECHNICAL COLLEGE 10,686 13 \$ 1,125 0.10% INDIANNEAD TECHNICAL COLLEGE 10,686 13 \$ 1,125 0.31% INDIANNEAD TECHNICAL CO		DOLLARS	NUMBER OF	AVERAGE	PERCENTAGE OF TOTAL DOLLARS
BELLIN COLLEGE	COLLEGES OR UNIVERSITIES	SPENT	SCHOLARS	AWARD	SPENT
BELLIN COLLEGE BELLIN COLLEGE/BB BELLIN COLLEGE/BB BELLIN COLLEGE/BB CARDINAL STRITCH UNIVERSITY 5,625 5 5 1,125 0,07% CARROLL UNIVERSITY 23,626 22 \$1,074 0,75% CARROLL UNIVERSITY 23,626 22 \$1,074 0,75% CARROLL UNIVERSITY 16,875 15 \$1,125 0,86% CONCORDIA UNIVERSITY 16,875 15 \$1,125 0,51% EDGEWOOD COLLEGE 11,812 11 \$1,074 0,38% FOX VALLEY TECHNICAL COLLEGE 11,812 11 \$1,074 0,38% FOX VALLEY TECHNICAL COLLEGE 11,125 1 \$1,125 0,33% INDIANNEAD TECHNICAL COLLEGE 11,887 2 \$844 0,07% LAWENAN TECHNICAL COLLEGE 11,887 2 \$844 0,07% LAWENOE UNIVERSITY 41,625 37 \$1,125 0,10% MILWANKER OR UNIVERSITY 41,625 37 \$1,125 0,10% MARANATHA COLLEGE 13,500 12 \$1,125 0,14% MARANATHA COLLEGE 13,500 12 \$1,125 0,14% MARANATHA COLLEGE 10,688 13 \$822 0,44% MILWAUKEE AREA TECHNICAL COLLEGE 10,688 13 \$822 0,44% MILWAUKEE RISTITUTE OF ART AND DESIGN MILWAUKEE INSTITUTE OF ART AND DESIGN MILWAUKEE INSTITUTE OF ART AND DESIGN MILWAUKEE INSTITUTE OF ART AND DESIGN MILWAUKEE SCHOOL OF ENGINEERING MULWAUKEE SCHOOL OF ENGINEERING MOUNT MARY COLLEGE 10,125 10,125 11,12	ALVERNO COLLEGE	8,437	8	\$1,055	0.27%
BELLIN COLLEGE/GB	BELOIT COLLEGE	12,375	12	\$1,031	0.41%
CARDINAL STRITCH UNIVERSITY 23,626 22 \$1,074 0.75% CARROLL UNIVERSITY 23,626 22 \$1,074 0.75% CARTHAGE COLLEGE 28,125 25 \$1,125 0.86% CONCORDIA UNIVERSITY 16,875 15 \$1,125 0.51% EDGEWOOD COLLEGE 11,812 11 \$1,074 0.38% FOX VALLEY TECHNICAL COLLEGE 11,125 1 \$1,125 0.03% GATEWAY TECHNICAL COLLEGE 11,125 1 \$1,125 0.03% INDIANNEAD TECHNICAL COLLEGE 1,125 1 \$1,125 0.03% INDIANNEAD TECHNICAL COLLEGE 1,125 1 \$1,125 0.03% INDIANNEAD TECHNICAL COLLEGE 1,125 1 \$1,125 0.03% INDIANNEAD TECHNICAL COLLEGE 3,375 3 \$1,125 0.10% LAWRENCE UNIVERSITY 41,625 37 \$1,125 0.10% MADISON AREA TECHNICAL COLLEGE 1,500 12 \$1,125 0.10% MARANATHA COLLEGE 13,500 12 \$1,125 0.11% MARANATHA COLLEGE 13,500 12 \$1,125 0.17% INDIANNEAD TECHNICAL COLLEGE 10,688 13 \$824 0.17% MARQUETTE UNIVERSITY 196,306 181 \$1,085 6.19% MILWAUKEE AREA TECHNICAL COLLEGE 10,688 13 \$822 0.44% MILWAUKEE INSTITUTE OF ART AND DESIGN 3,375 3 \$1,125 0.17% INDIANNEAD COLLEGE 10,688 13 \$822 0.44% MILWAUKEE SCHOOL OF ENGINEERING 34,125 32 \$1,066 1.09% MOUNT MARY COLLEGE 4,500 4 \$1,125 0.31% NORTHLAND COLLEGE 4,500 4 \$1,125 0.31% NORTHLAND COLLEGE 4,500 4 \$1,125 0.31% NORTHLAND COLLEGE 1,126 1 \$1,125 0.33% INDIANNEAD COLLEGE 1,126 0.33% INDIANNEAD COLLEGE 1,126 0.33% INDIANNEAD COLLEGE 1,126 0.33	BELLIN COLLEGE	4,499	4	\$1,125	0.14%
CARTHAGE COLLEGE CARTHAGE COLLEGE 28,125 25 \$1,125 0.86% CONCORDIA UNIVERSITY 16,875 15 \$1,125 0.51% EDGEWOOD COLLEGE 11,812 11 \$1,074 0.38% FOX VALLEY TECHNICAL COLLEGE 11,812 11 \$1,125 0.03% GATEWAY TECHNICAL COLLEGE 1,125 1 \$1,125 0.03% INDIANHEAD TECHNICAL COLLEGE 1,687 2 \$844 0.07% LAWRENCE UNIVERSITY 41,625 37 \$1,125 0.10% LAWRENCE UNIVERSITY 41,625 37 \$1,125 0.10% MARANATHA COLLEGE 13,500 12 \$1,125 0.41% MARIAN UNIVERSITY 5,625 5 \$1,125 0.41% MARANATHA COLLEGE 10,888 13 \$822 0.44% MILWAUKEE AREA TECHNICAL COLLEGE 10,888 13 \$822 0.44% MILWAUKEE INSTITUTE OF ART AND DESIGN MILWAUKEE SCHOOL OF ENGINEERING MILWAUKEE MILWAUKEE SCHOOL OF ENGINEERING MILWAUKEE SCHOOL OF ENGINEERING MILWAUKEE MILWAUKEE SCHOOL OF ENGINEERING MILWAUKEE SCHOOL OF ENGINEERING MILWAUKEE MILWA	BELLIN COLLEGE/GB	2,250	2	\$1,125	0.07%
CARTHAGE COLLEGE 28,125 25 \$1,125 0.86% CONCORDIA UNIVERSITY 16,875 15 \$1,125 0.51% EDGEWOOD COLLEGE 11,812 11 \$1,074 0.38% FOX VALLEY TECHNICAL COLLEGE 11,812 11 \$1,074 0.38% FOX VALLEY TECHNICAL COLLEGE 1,125 1 \$1,125 0.03% INDIANHEAD TECHNICAL COLLEGE 1,687 2 \$844 0.07% LAKELAND COLLEGE 1,687 2 \$844 0.07% LAKELAND COLLEGE 3,375 3 \$1,125 0.10% LAKELAND COLLEGE 3,375 3 \$1,125 0.10% LAWRENCE UNIVERSITY 41,625 37 \$1,125 0.10% LAWRENCE UNIVERSITY 41,625 37 \$1,125 0.41% MARIAN UNIVERSITY 5,625 5 5 \$1,125 0.41% MARIAN UNIVERSITY 5,625 5 5 \$1,125 0.41% MARIAN UNIVERSITY 196,306 181 \$1,085 6.19% MILWAUKEE AREA TECHNICAL COLLEGE 10,688 13 \$822 0.44% MILWAUKEE AREA TECHNICAL COLLEGE 10,688 13 \$822 0.44% MILWAUKEE INSTITUTE OF ART AND DESIGN 3,375 3 \$1,125 0.10% MILWAUKEE SCHOOL OF ENGINEERING 34,125 32 \$1,066 1.09% MOUNT MARY COLLEGE 4,500 4 \$1,125 0.31% NORTHLAND COLLEGE 4,500 4 \$1,125 0.31% NORTHLAND COLLEGE 4,500 4 \$1,125 0.33% NORTHLAND COLLEGE 4,500 4 \$1,125 0.33% NORTHLAND COLLEGE 5,568 50 \$1,114 1.71% SOUTHWEST TECHNICAL COLLEGE 1,125 1 \$1,125 0.03% UW COLLEGES 14,062 15 \$937 0.51% UW GALEEN BAY 48,936 47 \$1,041 1.71% SOUTHWEST TECHNICAL COLLEGE 1,125 1 \$1,125 0.03% UW GALEEN BAY 48,936 47 \$1,041 1.71% SOUTHWEST TECHNICAL COLLEGE 1,568 5 \$1,094 4.99% UW GREEN BAY 48,936 47 \$1,041 1.61% UW LA CROSSE 202,501 183 \$1,107 0.626% UW MILWAUKEE 59,565 85 \$1,065 2.91% UW GREEN BAY 48,936 47 \$1,041 1.61% UW LA CROSSE 202,501 183 \$1,107 0.626% UW MILWAUKEE 59,565 85 \$1,065 2.91% UW ON PARKIDE 12,938 12 \$1,066 1.44% UW PLATTEVILLE 57,372 54 \$1,065 1.44% UW PLATTEVILLE 57,372 54 \$1,065 1.44% UW PLATTEVILLE 57,372 54 \$1,062 1.85% UW MILWAUKEE 59,560 \$1,095 2.81% UW SUFFICIOR 18,563 17 \$1,092 0.58% UW SUFFICIOR 18,565 15 \$1,125 0.051%	CARDINAL STRITCH UNIVERSITY	5,625	5	\$1,125	0.17%
CONCORDIA UNIVERSITY 16,875 15 \$1,125 0.51% EDGEWOOD COLLEGE 11,812 11 \$1,074 0.38% FOX VALLEY TECHNICAL COLLEGE 1,125 1 \$1,125 0.03% INDIANNEAD TECHNICAL COLLEGE 1,125 1 \$1,125 0.03% INDIANNEAD TECHNICAL COLLEGE 1,687 2 \$844 0.07% LAKELAND COLLEGE 3,375 3 \$1,125 0.10% LAWRENCE UNIVERSITY 41,625 37 \$1,125 1.27% MADISON AREA TECHNICAL COLLEGE 13,500 12 \$1,125 0.41% MARANATHA COLLEGE 10,688 13 \$822 0.44% MILWAUKEE STETU UNIVERSITY 196,306 181 \$1,085 6.19% MILWAUKEE AREA TECHNICAL COLLEGE 10,688 13 \$822 0.44% MILWAUKEE SCHOOL OF ENGINEERING 34,725 32 \$1,066 1.09% MILWAUKEE SCHOOL OF ENGINEERING 34,125 32 \$1,066 1.09% MOUNT MARY COLLEGE 10,125 9 \$1,125 0.31% NORTHLAND COLLEGE 4,500 4 \$1,125 0.31% NORTHLAND COLLEGE 55,688 50 \$1,144 1.77% SOUTHWEST TECHNICAL COLLEGE 11,25 1 \$1,125 0.03% UW COLLEGES 14,062 15 \$937 0.51% UW GALE CLAIRE 159,753 146 \$1,094 4.99% UW COLLEGES 14,062 15 \$937 0.51% UW EAU CLAIRE 159,753 146 \$1,094 4.99% UW GREEN BAY 48,936 47 \$1,041 1.61% UW FARKOSH 90,000 82 \$1,098 2.81% UW MILWAUKEE 90,565 85 \$1,065 2.91% UW MADISON 1,665,589 1,537 \$1,064 52,58% UW MILWAUKEE 4 90,565 85 \$1,065 2.91% UW SHANDSH 90,000 82 \$1,098 2.81% UW PARKSIDE 12,938 12,938 12,078 0.44% UW PARKSIDE 12,938 12,938 14,062 1.85% UW MILWAUKEE 57,372 54 \$1,065 1.85% UW MILWAUKEE 57,372 54 \$1,065 1.85% UW WIN FIVER FALLS 45,562 42 \$1,098 2.81% UW PARKSIDE 12,938 12,55 2.55 \$1,125 0.86% UW WIN FIVER FALLS 45,562 42 \$1,095 1.44% UW STEVENS POINT 96,750 89 \$1,067 1.44% UW PARKSIDE 12,938 12,55 2.55 \$1,125 0.86% UW WIN FIVER FALLS 45,562 42 \$1,095 1.44% UW STEVENS POINT 96,750 89 \$1,097 1.44% UW ST	CARROLL UNIVERSITY	23,626	22	\$1,074	0.75%
EDGEWOOD COLLEGE 11,812 11 \$1,074 0.38% FOX VALLEY TECHNICAL COLLEGE 1,125 1 \$1,125 0.03% INDIANHEAD TECHNICAL COLLEGE 1,125 1 \$1,125 0.03% INDIANHEAD TECHNICAL COLLEGE 1,887 2 \$844 0.07% LAKELAND COLLEGE 3,375 3 \$1,125 0.10% LAKELAND COLLEGE 3,375 3 \$1,125 1.27% MADISON AREA TECHNICAL COLLEGE 3,375 4 \$844 0.14% MARANATHA COLLEGE 13,500 12 \$1,125 0.41% MARIAN UNIVERSITY 5,625 5 \$1,125 0.17% MARIAN UNIVERSITY 196,306 181 \$1,085 6.19% MILWAUKEE AREA TECHNICAL COLLEGE 10,688 13 \$822 0.44% MILWAUKEE INSTITUTE OF ART AND DESIGN 3,375 3 \$1,125 0.07% MILWAUKEE INSTITUTE OF ART AND DESIGN 3,475 3 \$1,125 0.09% MILWAUKEE SCHOOL OF ENGINEERING 34,125 32 \$1,066 1.09% MOUNT MARY COLLEGE 10,425 9 \$1,125 0.31% NORTHLAND COLLEGE 4,500 4 \$1,125 0.31% NORTHLAND COLLEGE 4,500 4 \$1,125 0.31% NORTHLAND COLLEGE 1,125 1 \$1,125 0.14% RIPON COLLEGE 1,125 1 \$1,125 0.03% UW CALGIRE 159,753 146 \$1,094 4.99% UW GREN BAY 48,936 47 \$1,041 1.61% UW EAU CLAIRE 159,753 146 \$1,094 4.99% UW GREN BAY 48,936 47 \$1,041 1.61% UW LA CROSSE 20,2501 183 \$1,107 6.26% UW MILWAUKEE 9,0565 85 \$1,065 2.91% UW SAU CLAIRE 159,753 146 \$1,094 4.99% UW GREN BAY 48,936 47 \$1,041 1.61% UW LA CROSSE 20,2501 183 \$1,107 6.26% UW MILWAUKEE 9,0565 85 \$1,065 2.91% UW STEVENS POINT 96,750 89 \$1,087 3.04% UW STEVENS	CARTHAGE COLLEGE	28,125	25	\$1,125	0.86%
FOX VALLEY TECHNICAL COLLEGE	CONCORDIA UNIVERSITY	16,875	15	\$1,125	0.51%
SATEWAY TECHNICAL COLLEGE	EDGEWOOD COLLEGE	11,812	11	\$1,074	0.38%
INDIANHEAD TECHNICAL COLLEGE	FOX VALLEY TECHNICAL COLLEGE	1,125	1	\$1,125	0.03%
LAKELAND COLLEGE 3,375 3 \$1,125 0.10% LAWRENCE UNIVERSITY 41,625 37 \$1,125 1.27% MADISON AREA TECHNICAL COLLEGE 3,375 4 \$844 0.14% MARANATHA COLLEGE 13,500 12 \$1,125 0.41% MARIAN UNIVERSITY 5,625 5 \$1,125 0.17% MARQUETTE UNIVERSITY 196,306 181 \$1,085 6.19% MILWAUKEE AREA TECHNICAL COLLEGE 10,688 13 \$822 0.44% MILWAUKEE INSTITUTE OF ART AND DESIGN 3,375 3 \$1,125 0.10% MILWAUKEE SCHOOL OF ENGINEERING 34,125 32 \$1,066 1.09% MOUNT MARY COLLEGE 10,125 9 \$1,125 0.31% NORTHLAND COLLEGE 4,500 4 \$1,125 0.31% NORTHLAND COLLEGE 27,000 24 \$1,125 0.31% ST NORBERT COLLEGE 55,688 50 \$1,114 1.71% SOUTHWEST TECHNICAL COLLEGE 1,125 1 \$1,125 0.32% UW COLLEGES 14,062 15 \$937 0.51% UW GALEGES 14,062 15 \$1,062 15 \$1,062 15 \$1,062 15 \$1,062 15 \$1,062 15 \$1,062 15 \$1,062 15 \$1,062 15 \$1,062 15 \$1,062 15 \$1,062 15 \$1,062 15 \$1,062 15 \$1,062 15	GATEWAY TECHNICAL COLLEGE	1,125	1	\$1,125	0.03%
LAWRENCE UNIVERSITY 41,625 37 \$1,125 1.27% MADISON AREA TECHNICAL COLLEGE 3,375 4 \$844 0.14% MARANATHA COLLEGE 13,500 12 \$1,125 0.41% MARANATHA COLLEGE 13,500 12 \$1,125 0.41% MARIAN UNIVERSITY 5,625 5 \$1,125 0.17% MARQUETTE UNIVERSITY 196,306 181 \$1,085 6.19% MILWAUKEE AREA TECHNICAL COLLEGE 10,688 13 \$822 0.44% MILWAUKEE INSTITUTE OF ART AND DESIGN 3,375 3 \$1,125 0.10% MILWAUKEE SCHOOL OF ENGINEERING 34,125 32 \$1,066 1.09% MOUNT MARY COLLEGE 10,125 9 \$1,125 0.31% NORTHLAND COLLEGE 4,500 4 \$1,125 0.31% NORTHLAND COLLEGE 4,500 4 \$1,125 0.34% ST NORBERT COLLEGE 55,688 50 \$1,114 1.71% SOUTHWEST TECHNICAL COLLEGE 1,125 1 \$1,125 0.03% UW COLLEGES 14,062 15 \$937 0.51% UW CALLEGES 14,062 15 \$937 0.51% UW CALLERE 159,753 146 \$1,094 4.99% UW GREEN BAY 48,936 47 \$1,041 1.61% UW LA CROSSE 202,501 183 \$1,107 6.26% UW MILWAUKEE 90,565 85 \$1,065 2.91% UW MILWAUKEE 90,565 85 \$1,065 2.91% UW OSHKOSH 90,000 82 \$1,098 2.81% UW PARKSIDE 12,938 12 \$1,078 0.41% UW PARKSIDE 12,938 12 \$1,085 1.44% UW STEVERS POINT 96,750 89 \$1,087 3.04% UW STEVERS POINT 96,750 89	INDIANHEAD TECHNICAL COLLEGE	1,687	2	\$844	0.07%
MADISON AREA TECHNICAL COLLEGE         3,375         4         \$844         0.14%           MARANATHA COLLEGE         13,500         12         \$1,125         0.41%           MARIAN UNIVERSITY         5,625         5         \$1,125         0.17%           MARQUETTE UNIVERSITY         196,306         181         \$1,085         6.19%           MILWAUKEE AREA TECHNICAL COLLEGE         10,688         13         \$822         0.44%           MILWAUKEE INSTITUTE OF ART AND DESIGN         3,375         3         \$1,125         0.10%           MILWAUKEE SCHOOL OF ENGINEERING         34,125         32         \$1,066         1.09%           MOUNT MARY COLLEGE         10,125         9         \$1,125         0.31%           NORTHLAND COLLEGE         4,500         4         \$1,125         0.34%           NORTHLAND COLLEGE         27,000         24         \$1,125         0.82%           ST NORBERT COLLEGE         55,688         50         \$1,114         1.71%           SOUTHWEST TECHNICAL COLLEGE         1,125         1         \$1,125         0.03%           UW COLLEGES         14,062         15         \$937         0.51%           UW CALGERS         15,9753         146         \$1,044 </td <td>LAKELAND COLLEGE</td> <td>3,375</td> <td>3</td> <td>\$1,125</td> <td>0.10%</td>	LAKELAND COLLEGE	3,375	3	\$1,125	0.10%
MARANATHA COLLEGE         13,500         12         \$1,125         0.41%           MARIAN UNIVERSITY         5,625         5         \$1,125         0.17%           MARQUETTE UNIVERSITY         196,306         181         \$1,085         6.19%           MILWAUKEE AREA TECHNICAL COLLEGE         10,688         13         \$822         0.44%           MILWAUKEE INSTITUTE OF ART AND DESIGN         3,375         3         \$1,125         0.10%           MILWAUKEE SCHOOL OF ENGINEERING         34,125         32         \$1,066         1.09%           MOUNT MARY COLLEGE         10,125         9         \$1,125         0.31%           NORTHLAND COLLEGE         4,500         4         \$1,125         0.34%           RIPON COLLEGE         27,000         24         \$1,125         0.82%           ST NORBERT COLLEGE         55,688         50         \$1,114         1.71%           SOUTHWEST TECHNICAL COLLEGE         11,25         1         \$1,125         0.03%           UW COLLEGES         14,062         15         \$937         0.51%           UW COLLEGES         14,062         15         \$937         0.51%           UW COLLEGES         14,938         47         \$1,041         1.61%<	LAWRENCE UNIVERSITY	41,625	37	\$1,125	1.27%
MARIAN UNIVERSITY         5,625         5         \$1,125         0.17%           MARQUETTE UNIVERSITY         196,306         181         \$1,085         6.19%           MILWAUKEE AREA TECHNICAL COLLEGE         10,688         13         \$822         0.44%           MILWAUKEE INSTITUTE OF ART AND DESIGN         3,375         3         \$1,125         0.10%           MILWAUKEE SCHOOL OF ENGINEERING         34,125         32         \$1,066         1.09%           MOUNT MARY COLLEGE         10,125         9         \$1,125         0.31%           NORTHLAND COLLEGE         4,500         4         \$1,125         0.14%           RIPON COLLEGE         27,000         24         \$1,125         0.82%           ST NORBERT COLLEGE         55,688         50         \$1,114         1.71%           SOUTHWEST TECHNICAL COLLEGE         1,125         1         \$1,125         0.03%           UW COLLEGES         14,062         15         \$937         0.51%           UW EAU CLAIRE         159,753         146         \$1,094         4.99%           UW GREEN BAY         48,936         47         \$1,041         1.61%           UW AL CROSSE         202,501         183         \$1,107         6.	MADISON AREA TECHNICAL COLLEGE	3,375	4	\$844	0.14%
MARQUETTE UNIVERSITY         196,306         181         \$1,085         6.19%           MILWAUKEE AREA TECHNICAL COLLEGE         10,688         13         \$822         0.44%           MILWAUKEE INSTITUTE OF ART AND DESIGN         3,375         3         \$1,125         0.10%           MILWAUKEE SCHOOL OF ENGINEERING         34,125         32         \$1,066         1.09%           MOUNT MARY COLLEGE         10,125         9         \$1,125         0.31%           NORTHLAND COLLEGE         4,500         4         \$1,125         0.14%           RIPON COLLEGE         27,000         24         \$1,125         0.82%           ST NORBERT COLLEGE         55,688         50         \$1,114         1.71%           SOUTHWEST TECHNICAL COLLEGE         1,125         1         \$1,125         0.03%           UW COLLEGES         14,062         15         \$937         0.51%           UW EAU CLAIRE         159,753         146         \$1,094         4.99%           UW GREEN BAY         48,936         47         \$1,041         1.61%           UW LA CROSSE         202,501         183         \$1,107         6.26%           UW MADISON         1,665,589         1,537         \$1,084         5	MARANATHA COLLEGE	13,500	12	\$1,125	0.41%
MILWAUKEE AREA TECHNICAL COLLEGE         10,688         13         \$822         0.44%           MILWAUKEE INSTITUTE OF ART AND DESIGN         3,375         3         \$1,125         0.10%           MILWAUKEE SCHOOL OF ENGINEERING         34,125         32         \$1,066         1.09%           MOUNT MARY COLLEGE         10,125         9         \$1,125         0.31%           NORTHLAND COLLEGE         4,500         4         \$1,125         0.14%           RIPON COLLEGE         27,000         24         \$1,125         0.82%           ST NORBERT COLLEGE         55,688         50         \$1,114         1.77%           SOUTHWEST TECHNICAL COLLEGE         1,125         1         \$1,125         0.03%           UW COLLEGES         14,062         15         \$937         0.51%           UW CAU CLAIRE         159,753         146         \$1,094         4.99%           UW GREEN BAY         48,936         47         \$1,041         1.61%           UW ACROSSE         202,501         183         \$1,107         6.26%           UW MADISON         1,665,589         1,537         \$1,084         \$2.58%           UW MILWAUKEE         90,565         85         \$1,065         2.91%	MARIAN UNIVERSITY	5,625	5	\$1,125	0.17%
MILWAUKEE INSTITUTE OF ART AND DESIGN         3,375         3         \$1,125         0.10%           MILWAUKEE SCHOOL OF ENGINEERING         34,125         32         \$1,066         1.09%           MOUNT MARY COLLEGE         10,125         9         \$1,125         0.31%           NORTHLAND COLLEGE         4,500         4         \$1,125         0.14%           RIPON COLLEGE         27,000         24         \$1,125         0.82%           ST NORBERT COLLEGE         55,688         50         \$1,114         1.71%           SOUTHWEST TECHNICAL COLLEGE         1,125         1         \$1,125         0.03%           UW COLLEGES         14,062         15         \$937         0.51%           UW COLLEGES         14,062         18         \$1,041         1.61%           UW GREEN BAY	MARQUETTE UNIVERSITY	196,306	181	\$1,085	6.19%
MILWAUKEE SCHOOL OF ENGINEERING         34,125         32         \$1,066         1.09%           MOUNT MARY COLLEGE         10,125         9         \$1,125         0.31%           NORTHLAND COLLEGE         4,500         4         \$1,125         0.14%           RIPON COLLEGE         27,000         24         \$1,125         0.82%           ST NORBERT COLLEGE         55,688         50         \$1,114         1.71%           SOUTHWEST TECHNICAL COLLEGE         1,125         1         \$1,125         0.03%           UW COLLEGES         14,062         15         \$937         0.51%           UW EAU CLAIRE         159,753         146         \$1,094         4,99%           UW GREEN BAY         48,936         47         \$1,041         1.61%           UW LA CROSSE         202,501         183         \$1,107         6.26%           UW MADISON         1,665,589         1,537         \$1,084         52.58%           UW MILWAUKEE         90,565         85         \$1,065         2.91%           UW OSHKOSH         90,000         82         \$1,098         2.81%           UW PARKSIDE         12,938         12         \$1,078         0.41%           UW PARKSIDE<	MILWAUKEE AREA TECHNICAL COLLEGE	10,688	13	\$822	0.44%
MOUNT MARY COLLEGE         10,125         9         \$1,125         0.31%           NORTHLAND COLLEGE         4,500         4         \$1,125         0.14%           RIPON COLLEGE         27,000         24         \$1,125         0.82%           ST NORBERT COLLEGE         55,688         50         \$1,114         1.71%           SOUTHWEST TECHNICAL COLLEGE         1,125         1         \$1,125         0.03%           UW COLLEGES         14,062         15         \$937         0.51%           UW EAU CLAIRE         159,753         146         \$1,094         4.99%           UW GREEN BAY         48,936         47         \$1,041         1.61%           UW LA CROSSE         202,501         183         \$1,107         6.26%           UW MADISON         1,665,589         1,537         \$1,084         52.58%           UW MILWAUKEE         90,565         85         \$1,065         2.91%           UW OSHKOSH         90,000         82         \$1,098         2.81%           UW PARKSIDE         12,938         12         \$1,078         0.41%           UW PLATTEVILLE         57,372         54         \$1,062         1.85%           UW RIVER FALLS         <	MILWAUKEE INSTITUTE OF ART AND DESIGN	3,375	3	\$1,125	0.10%
NORTHLAND COLLEGE         4,500         4         \$1,125         0.14%           RIPON COLLEGE         27,000         24         \$1,125         0.82%           ST NORBERT COLLEGE         55,688         50         \$1,114         1.71%           SOUTHWEST TECHNICAL COLLEGE         1,125         1         \$1,125         0.03%           UW COLLEGES         14,062         15         \$937         0.51%           UW COLLEGES         14,062         15         \$937         0.51%           UW GREEN BAY         48,936         47         \$1,041         1.61%           UW GREEN BAY         48,936         47         \$1,041         1.61%           UW LA CROSSE         202,501         183         \$1,107         6.26%           UW MADISON         1,665,589         1,537         \$1,084         52.58%           UW MILWAUKEE         90,565         85         \$1,065         2.91%           UW OSHKOSH         90,000         82         \$1,098         2.81%           UW PLATTEVILLE         57,372         54         \$1,062         1.85%           UW RIVER FALLS         45,562         42         \$1,085         1.44%           UW STOUT         28,125	MILWAUKEE SCHOOL OF ENGINEERING	34,125	32	\$1,066	1.09%
RIPON COLLEGE 27,000 24 \$1,125 0.82% ST NORBERT COLLEGE 55,688 50 \$1,114 1.71% SOUTHWEST TECHNICAL COLLEGE 1,125 1 \$1,125 0.03% UW COLLEGES 14,062 15 \$937 0.51% UW EAU CLAIRE 159,753 146 \$1,094 4.99% UW GREEN BAY 48,936 47 \$1,041 1.61% UW LA CROSSE 202,501 183 \$1,107 6.26% UW MILWAUKEE 90,565 85 \$1,065 2.91% UW MILWAUKEE 90,565 85 \$1,065 2.91% UW OSHKOSH 90,000 82 \$1,098 2.81% UW PARKSIDE 12,938 12 \$1,078 0.41% UW PARKSIDE 12,938 12 \$1,078 0.41% UW PLATTEVILLE 57,372 54 \$1,062 1.85% UW RIVER FALLS 45,562 42 \$1,085 1.44% UW STEVENS POINT 96,750 89 \$1,087 3.04% UW STOUT 28,125 25 \$1,125 0.86% UW SUPERIOR 18,563 17 \$1,092 0.58% UW SUPERIOR 18,563 17 \$1,092 0.58% UW WITEWATER 65,253 62 \$1,052 2.12% VITERBO UNIVERSITY 26,437 24 \$1,102 0.82% WESTERN TECHNICAL COLLEGE 2,250 2 \$1,125 0.07% WISCONSIN LUTHERAN COLLEGE 16,875 15 \$1,125 0.51%	MOUNT MARY COLLEGE	10,125	9	\$1,125	0.31%
ST NORBERT COLLEGE       55,688       50       \$1,114       1.71%         SOUTHWEST TECHNICAL COLLEGE       1,125       1       \$1,125       0.03%         UW COLLEGES       14,062       15       \$937       0.51%         UW EAU CLAIRE       159,753       146       \$1,094       4.99%         UW GREEN BAY       48,936       47       \$1,041       1.61%         UW LA CROSSE       202,501       183       \$1,107       6.26%         UW MADISON       1,665,589       1,537       \$1,084       52.58%         UW MILWAUKEE       90,565       85       \$1,065       2.91%         UW OSHKOSH       90,000       82       \$1,098       2.81%         UW PARKSIDE       12,938       12       \$1,078       0.41%         UW PLATTEVILLE       57,372       54       \$1,062       1.85%         UW RIVER FALLS       45,562       42       \$1,085       1.44%         UW STEVENS POINT       96,750       89       \$1,087       3.04%         UW STOUT       28,125       25       \$1,125       0.86%         UW SUPERIOR       18,563       17       \$1,092       0.58%         UW WITHEWATER       65,253 <td>NORTHLAND COLLEGE</td> <td>4,500</td> <td>4</td> <td>\$1,125</td> <td>0.14%</td>	NORTHLAND COLLEGE	4,500	4	\$1,125	0.14%
SOUTHWEST TECHNICAL COLLEGE         1,125         1         \$1,125         0.03%           UW COLLEGES         14,062         15         \$937         0.51%           UW EAU CLAIRE         159,753         146         \$1,094         4.99%           UW GREEN BAY         48,936         47         \$1,041         1.61%           UW LA CROSSE         202,501         183         \$1,107         6.26%           UW MADISON         1,665,589         1,537         \$1,084         52.58%           UW MILWAUKEE         90,565         85         \$1,065         2.91%           UW OSHKOSH         90,000         82         \$1,098         2.81%           UW PARKSIDE         12,938         12         \$1,078         0.41%           UW PLATTEVILLE         57,372         54         \$1,062         1.85%           UW RIVER FALLS         45,562         42         \$1,085         1.44%           UW STEVENS POINT         96,750         89         \$1,087         3.04%           UW STOUT         28,125         25         \$1,125         0.86%           UW SUPERIOR         18,563         17         \$1,092         0.58%           UW WHITEWATER         65,253	RIPON COLLEGE	27,000	24	\$1,125	0.82%
UW COLLEGES       14,062       15       \$937       0.51%         UW EAU CLAIRE       159,753       146       \$1,094       4.99%         UW GREEN BAY       48,936       47       \$1,041       1.61%         UW LA CROSSE       202,501       183       \$1,107       6.26%         UW MADISON       1,665,589       1,537       \$1,084       52.58%         UW MILWAUKEE       90,565       85       \$1,065       2.91%         UW OSHKOSH       90,000       82       \$1,098       2.81%         UW PARKSIDE       12,938       12       \$1,078       0.41%         UW PLATTEVILLE       57,372       54       \$1,062       1.85%         UW RIVER FALLS       45,562       42       \$1,085       1.44%         UW STEVENS POINT       96,750       89       \$1,087       3.04%         UW STOUT       28,125       25       \$1,125       0.86%         UW SUPERIOR       18,563       17       \$1,092       0.58%         UW WHITEWATER       65,253       62       \$1,052       2.12%         VITERBO UNIVERSITY       26,437       24       \$1,102       0.82%         WESTERN TECHNICAL COLLEGE       2,250	ST NORBERT COLLEGE	55,688	50	\$1,114	1.71%
UW COLLEGES       14,062       15       \$937       0.51%         UW EAU CLAIRE       159,753       146       \$1,094       4.99%         UW GREEN BAY       48,936       47       \$1,041       1.61%         UW LA CROSSE       202,501       183       \$1,107       6.26%         UW MADISON       1,665,589       1,537       \$1,084       52.58%         UW MILWAUKEE       90,565       85       \$1,065       2.91%         UW OSHKOSH       90,000       82       \$1,098       2.81%         UW PARKSIDE       12,938       12       \$1,078       0.41%         UW PLATTEVILLE       57,372       54       \$1,062       1.85%         UW RIVER FALLS       45,562       42       \$1,085       1.44%         UW STEVENS POINT       96,750       89       \$1,087       3.04%         UW STOUT       28,125       25       \$1,125       0.86%         UW SUPERIOR       18,563       17       \$1,092       0.58%         UW WHITEWATER       65,253       62       \$1,052       2.12%         VITERBO UNIVERSITY       26,437       24       \$1,102       0.82%         WESTERN TECHNICAL COLLEGE       2,250	SOUTHWEST TECHNICAL COLLEGE		1		0.03%
UW EAU CLAIRE       159,753       146       \$1,094       4.99%         UW GREEN BAY       48,936       47       \$1,041       1.61%         UW LA CROSSE       202,501       183       \$1,107       6.26%         UW MADISON       1,665,589       1,537       \$1,084       52.58%         UW MILWAUKEE       90,565       85       \$1,065       2.91%         UW OSHKOSH       90,000       82       \$1,098       2.81%         UW PARKSIDE       12,938       12       \$1,078       0.41%         UW PLATTEVILLE       57,372       54       \$1,062       1.85%         UW RIVER FALLS       45,562       42       \$1,085       1.44%         UW STEVENS POINT       96,750       89       \$1,087       3.04%         UW STOUT       28,125       25       \$1,125       0.86%         UW SUPERIOR       18,563       17       \$1,092       0.58%         UW WHITEWATER       65,253       62       \$1,052       2.12%         VITERBO UNIVERSITY       26,437       24       \$1,102       0.82%         WESTERN TECHNICAL COLLEGE       2,250       2       \$1,125       0.07%         WISCONSIN LUTHERAN COLLEGE	UW COLLEGES	14,062	15		0.51%
UW LA CROSSE       202,501       183       \$1,107       6.26%         UW MADISON       1,665,589       1,537       \$1,084       52.58%         UW MILWAUKEE       90,565       85       \$1,065       2.91%         UW OSHKOSH       90,000       82       \$1,098       2.81%         UW PARKSIDE       12,938       12       \$1,078       0.41%         UW PLATTEVILLE       57,372       54       \$1,062       1.85%         UW RIVER FALLS       45,562       42       \$1,085       1.44%         UW STEVENS POINT       96,750       89       \$1,087       3.04%         UW STOUT       28,125       25       \$1,125       0.86%         UW SUPERIOR       18,563       17       \$1,092       0.58%         UW WHITEWATER       65,253       62       \$1,052       2.12%         VITERBO UNIVERSITY       26,437       24       \$1,102       0.82%         WESTERN TECHNICAL COLLEGE       2,250       2       \$1,125       0.07%         WISCONSIN LUTHERAN COLLEGE       16,875       15       \$1,125       0.51%	UW EAU CLAIRE		146	\$1,094	4.99%
UW LA CROSSE       202,501       183       \$1,107       6.26%         UW MADISON       1,665,589       1,537       \$1,084       52.58%         UW MILWAUKEE       90,565       85       \$1,065       2.91%         UW OSHKOSH       90,000       82       \$1,098       2.81%         UW PARKSIDE       12,938       12       \$1,078       0.41%         UW PLATTEVILLE       57,372       54       \$1,062       1.85%         UW RIVER FALLS       45,562       42       \$1,085       1.44%         UW STEVENS POINT       96,750       89       \$1,087       3.04%         UW STOUT       28,125       25       \$1,125       0.86%         UW SUPERIOR       18,563       17       \$1,092       0.58%         UW WHITEWATER       65,253       62       \$1,052       2.12%         VITERBO UNIVERSITY       26,437       24       \$1,102       0.82%         WESTERN TECHNICAL COLLEGE       2,250       2       \$1,125       0.07%         WISCONSIN LUTHERAN COLLEGE       16,875       15       \$1,125       0.51%	UW GREEN BAY	48,936	47	\$1,041	1.61%
UW MADISON       1,665,589       1,537       \$1,084       52.58%         UW MILWAUKEE       90,565       85       \$1,065       2.91%         UW OSHKOSH       90,000       82       \$1,098       2.81%         UW PARKSIDE       12,938       12       \$1,078       0.41%         UW PLATTEVILLE       57,372       54       \$1,062       1.85%         UW RIVER FALLS       45,562       42       \$1,085       1.44%         UW STEVENS POINT       96,750       89       \$1,087       3.04%         UW STOUT       28,125       25       \$1,125       0.86%         UW SUPERIOR       18,563       17       \$1,092       0.58%         UW WHITEWATER       65,253       62       \$1,052       2.12%         VITERBO UNIVERSITY       26,437       24       \$1,102       0.82%         WESTERN TECHNICAL COLLEGE       2,250       2       \$1,125       0.07%         WISCONSIN LUTHERAN COLLEGE       16,875       15       \$1,125       0.51%	UW LA CROSSE	202,501	183		6.26%
UW MILWAUKEE       90,565       85       \$1,065       2.91%         UW OSHKOSH       90,000       82       \$1,098       2.81%         UW PARKSIDE       12,938       12       \$1,078       0.41%         UW PLATTEVILLE       57,372       54       \$1,062       1.85%         UW RIVER FALLS       45,562       42       \$1,085       1.44%         UW STEVENS POINT       96,750       89       \$1,087       3.04%         UW STOUT       28,125       25       \$1,125       0.86%         UW SUPERIOR       18,563       17       \$1,092       0.58%         UW WHITEWATER       65,253       62       \$1,052       2.12%         VITERBO UNIVERSITY       26,437       24       \$1,102       0.82%         WESTERN TECHNICAL COLLEGE       2,250       2       \$1,125       0.07%         WISCONSIN LUTHERAN COLLEGE       16,875       15       \$1,125       0.51%	UW MADISON	1,665,589	1,537		52.58%
UW OSHKOSH       90,000       82       \$1,098       2.81%         UW PARKSIDE       12,938       12       \$1,078       0.41%         UW PLATTEVILLE       57,372       54       \$1,062       1.85%         UW RIVER FALLS       45,562       42       \$1,085       1.44%         UW STEVENS POINT       96,750       89       \$1,087       3.04%         UW STOUT       28,125       25       \$1,125       0.86%         UW SUPERIOR       18,563       17       \$1,092       0.58%         UW WHITEWATER       65,253       62       \$1,052       2.12%         VITERBO UNIVERSITY       26,437       24       \$1,102       0.82%         WESTERN TECHNICAL COLLEGE       2,250       2       \$1,125       0.07%         WISCONSIN LUTHERAN COLLEGE       16,875       15       \$1,125       0.51%	UW MILWAUKEE	90,565	85		2.91%
UW PARKSIDE       12,938       12       \$1,078       0.41%         UW PLATTEVILLE       57,372       54       \$1,062       1.85%         UW RIVER FALLS       45,562       42       \$1,085       1.44%         UW STEVENS POINT       96,750       89       \$1,087       3.04%         UW STOUT       28,125       25       \$1,125       0.86%         UW SUPERIOR       18,563       17       \$1,092       0.58%         UW WHITEWATER       65,253       62       \$1,052       2.12%         VITERBO UNIVERSITY       26,437       24       \$1,102       0.82%         WESTERN TECHNICAL COLLEGE       2,250       2       \$1,125       0.07%         WISCONSIN LUTHERAN COLLEGE       16,875       15       \$1,125       0.51%	UW OSHKOSH	90,000	82		2.81%
UW PLATTEVILLE       57,372       54       \$1,062       1.85%         UW RIVER FALLS       45,562       42       \$1,085       1.44%         UW STEVENS POINT       96,750       89       \$1,087       3.04%         UW STOUT       28,125       25       \$1,125       0.86%         UW SUPERIOR       18,563       17       \$1,092       0.58%         UW WHITEWATER       65,253       62       \$1,052       2.12%         VITERBO UNIVERSITY       26,437       24       \$1,102       0.82%         WESTERN TECHNICAL COLLEGE       2,250       2       \$1,125       0.07%         WISCONSIN LUTHERAN COLLEGE       16,875       15       \$1,125       0.51%	UW PARKSIDE		12		0.41%
UW RIVER FALLS       45,562       42       \$1,085       1.44%         UW STEVENS POINT       96,750       89       \$1,087       3.04%         UW STOUT       28,125       25       \$1,125       0.86%         UW SUPERIOR       18,563       17       \$1,092       0.58%         UW WHITEWATER       65,253       62       \$1,052       2.12%         VITERBO UNIVERSITY       26,437       24       \$1,102       0.82%         WESTERN TECHNICAL COLLEGE       2,250       2       \$1,125       0.07%         WISCONSIN LUTHERAN COLLEGE       16,875       15       \$1,125       0.51%	UW PLATTEVILLE	57,372	54		1.85%
UW STOUT       28,125       25       \$1,125       0.86%         UW SUPERIOR       18,563       17       \$1,092       0.58%         UW WHITEWATER       65,253       62       \$1,052       2.12%         VITERBO UNIVERSITY       26,437       24       \$1,102       0.82%         WESTERN TECHNICAL COLLEGE       2,250       2       \$1,125       0.07%         WISCONSIN LUTHERAN COLLEGE       16,875       15       \$1,125       0.51%	UW RIVER FALLS		42		1.44%
UW SUPERIOR       18,563       17       \$1,092       0.58%         UW WHITEWATER       65,253       62       \$1,052       2.12%         VITERBO UNIVERSITY       26,437       24       \$1,102       0.82%         WESTERN TECHNICAL COLLEGE       2,250       2       \$1,125       0.07%         WISCONSIN LUTHERAN COLLEGE       16,875       15       \$1,125       0.51%	UW STEVENS POINT	96,750	89	\$1,087	3.04%
UW SUPERIOR       18,563       17       \$1,092       0.58%         UW WHITEWATER       65,253       62       \$1,052       2.12%         VITERBO UNIVERSITY       26,437       24       \$1,102       0.82%         WESTERN TECHNICAL COLLEGE       2,250       2       \$1,125       0.07%         WISCONSIN LUTHERAN COLLEGE       16,875       15       \$1,125       0.51%	UW STOUT	28,125	25	\$1,125	0.86%
UW WHITEWATER       65,253       62       \$1,052       2.12%         VITERBO UNIVERSITY       26,437       24       \$1,102       0.82%         WESTERN TECHNICAL COLLEGE       2,250       2       \$1,125       0.07%         WISCONSIN LUTHERAN COLLEGE       16,875       15       \$1,125       0.51%	UW SUPERIOR				0.58%
VITERBO UNIVERSITY         26,437         24         \$1,102         0.82%           WESTERN TECHNICAL COLLEGE         2,250         2         \$1,125         0.07%           WISCONSIN LUTHERAN COLLEGE         16,875         15         \$1,125         0.51%					
WESTERN TECHNICAL COLLEGE         2,250         2         \$1,125         0.07%           WISCONSIN LUTHERAN COLLEGE         16,875         15         \$1,125         0.51%					
WISCONSIN LUTHERAN COLLEGE         16,875         15         \$1,125         0.51%					

## 2007-2008 ACADEMIC EXCELLENCE SCHOLARSHIP

		PERCENTAGE OF		
YEAR IN SCHOOL	UW System	COLLEGES/UNIVERSITIES	WTC SYSTEM	TOTAL DOLLARS SPENT
FRESHMEN	645	131	9	26.86%
SOPHOMORES	577	142	9	24.91%
JUNIORS	587	110	6	24.05%
SENIORS	587	120	0	24.19%
TOTAL	2.396	503	24	100.00%

	DOLLARS	NUMBER OF	AVERAGE	PERCENTAGE OF TOTAL DOLLARS
SECTOR	SPENT	AWARDS	AWARD	SPENT
INDEPENDENT COLLEGES/UNIVERSITIES	\$552,180	503	\$1,098	17.42%
UW SYSTEM	\$2,595,969	2,396	\$1,083	81.90%
WTC SYSTEM	\$21,375	24	\$891	0.67%
WISCONSIN TRIBAL COLLEGES	\$0	0	\$0	0.00%
TOTAL	\$3.169.524	2.923	\$1.084	100.00%



2007-2008 HEARING/VISUALLY HANDICAPPED STUDENT GRANT

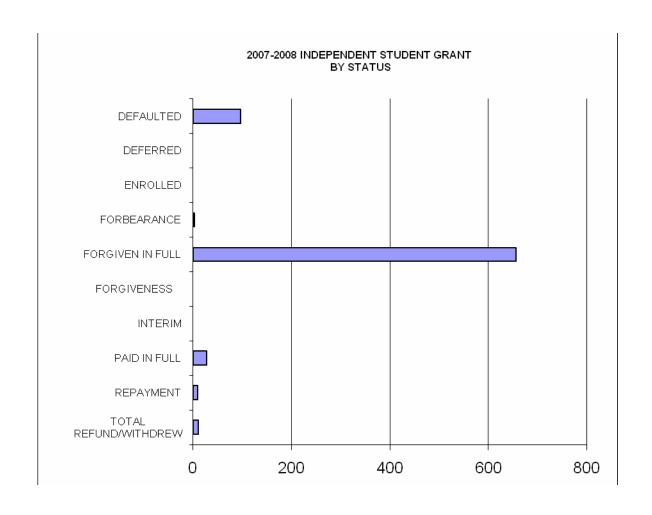
COLLEGE OR UNIVERSITY	DOLLARS SPENT	NUMBER OF AWARDS	AVERAGE AWARD	PERCENTAGE OF DOLLARS SPENT
CARDINAL STRITCH UNIVERSITY	\$1,800	1	\$1,800	1.99%
CARROLL UNIVERSITY	\$1,800 \$1,800	1	\$1,800 \$1,800	1.99%
CARTHAGE COLLEGE	\$1,600 \$3,600	2		3.98%
CHIPPEWA VALLEY TECHNICAL COLLEGE		4	\$1,800	3.96% 6.97%
COLLEGE OF THE MENOMINEE NATION	\$6,300 \$3,700	2	\$1,575	
CONCORDIA UNIVERSITY	\$2,700		\$1,350	2.99%
GALLAUDET UNIVERSITY	\$1,800	1	\$1,800	1.99%
	\$3,600	2	\$1,800	3.98%
LAKELAND COLLEGE	\$1,800	1	\$1,800	1.99%
MADISON AREA TECHNICAL	\$3,582	2	\$1,791	3.96%
MARIAN UNIVERSITY	\$3,600	2	\$1,800	3.98%
MARQUETTE UNIVERSITY	\$5,400	3	\$1,800	5.98%
MID-STATE TECHNICAL	\$900	1	\$900	1.00%
MILWAUKEE AREA TECHNICAL COLLEGE	\$900	1	\$900	1.00%
MOUNT MARY COLLEGE	\$1,800	1	\$1,800	1.99%
NORTHCENTRAL TECHNICAL COLLEGE NORTHEAST WISCONSIN TECHNICAL	\$900	1	\$900	1.00%
COLLEGE	\$900	1	\$900	1.00%
RIPON COLLEGE	\$1,800	1	\$1,800	1.99%
ROCHESTER INSTITUTE OF TECHNOLOGY	\$2,360	4	\$590	2.61%
SOUTHWEST WISCONSIN TECHNICAL	\$900	1	\$900	1.00%
UW COLLEGES	\$5,400	3	\$1,800	5.98%
UW MILWAUKEE	\$10,800	6	\$1,800	11.95%
UW OSHKOSH	\$10,800	6	\$1,800	11.95%
UW PLATTEVILLE	\$2,700	2	\$1,350	2.99%
UW STEVENS POINT	\$3,600	2	\$1,800	3.98%
UW WHITEWATER	\$3,600	2	\$1,800	3.98%
VITERBO UNIVERSITY	\$1,800	1	\$1,800	1.99%
WESTERN TECHNICAL	\$3,422	2	\$1,711	3.79%
WISCONSIN LUTHERAN COLLEGE	\$1,800	1	\$1,800	1.99%
TOTAL	\$90,364	57	\$1,585	100.00%
050700	DOLLARS	NUMBER	AVERAGE	PERCENTAGE OF DOLLARS

	DOLLARS	NUMBER	AVERAGE	PERCENTAGE OF DOLLARS	
SECTOR	SPENT	OF AWARDS	AWARD	SPENT	
INDEPENDENT COLLEGES/UNIVERSITIES	\$27,000	15	\$1,800	29.88%	
OTHER	\$5,960	6	\$993	6.60%	
UW SYSTEM	\$36,900	21	\$1,757	40.83%	
WTC SYSTEM	\$17,804	13	\$1,370	19.70%	
WISCONSIN TRIBAL COLLEGES	\$2,700	2	\$0	2.99%	
TOTAL	\$90,364	57	\$1,585	100.00%	

YEAR IN SCHOOL	DOLLARS SPENT	NUMBER OF AWARDS	AVERAGE AWARD	PERCENTAGE OF DOLLARS SPENT
FRESHMEN	\$44,504	28	\$1,308	49.25%
SOPHOMORES	\$18,000	11	\$1,276	19.92%
JUNIORS	\$8,660	6	\$1,327	9.58%
SENIORS	\$15,000	9	\$1,312	16.60%
5th YEAR	\$4,200	3	\$1,203	4.65%
TOTAL	\$90,364	57	\$1,585	100.00%

## 2007-2008 INDEPENDENT STUDENT GRANT

	NUMBER OF	PERCENTAGE OF
STATUS OF RECIPIENTS	RECIPIENTS	RECIPIENTS
DEFAULTED	96	11.99%
DEFERRED	0	0.00%
ENROLLED	0	0.00%
FORBEARANCE	2	0.25%
FORGIVENESS	0	0.00%
FORGIVEN IN FULL	656	81.90%
INTERIM	0	0.00%
PAID IN FULL	27	3.37%
REPAYMENT	9	1.12%
TOTAL REFUND/WITHDREW	11	1.37%
TOTAL	801	100.00%

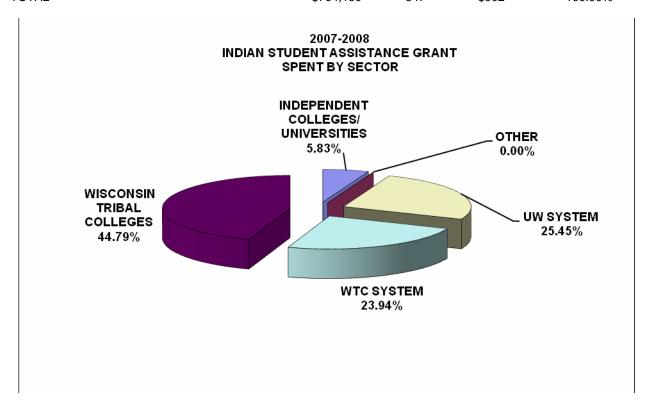


2007-2008 INDIAN STUDENT ASSISTANCE GRANT

	DOLLARS	NUMBER OF	AVERAGE	PERCENTAGE
	DOLLARO	OI.	AVERAGE	OF DOLLARS
COLLEGE OR UNIVERSITY	SPENT	<b>AWARDS</b>	AWARD	SPENT
ALVERNO COLLEGE	\$3,300	4	\$825	0.43%
BELLIN/GB	\$1,100	1	\$1,100	0.14%
CARROLL UNIVERSITY	\$1,189	2	\$595	0.16%
CARTHAGE COLLEGE	\$550	1	\$550	0.07%
CHIPPEWA VALLEY TECHNICAL COLLEGE	\$12,338	13	\$949	1.61%
COLLEGE OF THE MENOMINEE NATION	\$189,350	231	\$820	24.78%
CONCORDIA UNIVERSITY	\$1,100	1	\$1,100	0.14%
EDGEWOOD COLLEGE	\$1,650	2	\$825	0.22%
FOX VALLEY TECHNICAL COLLEGE	\$9,350	10	\$935	1.22%
INDIANHEAD TECHNICAL COLLEGE	\$28,600	29	\$986	3.74%
LAKELAND COLLEGE	\$550	1	\$550	0.07%
LAKESHORE TECHNICAL COLLEGE	\$2,750	3	\$917	0.36%
LAC COURTE OREILLES	\$152,900	162	\$944	20.01%
MADISON AREA TECHNICAL COLLEGE	\$12,650	14	\$904	1.66%
MARIAN UNIVERSITY	\$3,300	3	\$1,100	0.43%
MARQUETTE UNIVERSITY	\$5,406	6	\$901	0.71%
MIDSTATE TECHNICAL COLLEGE	\$2,750	4	\$688	0.36%
MILWAUKEE AREA TECHNICAL COLLEGE	\$39,050	41	\$952	5.11%
MILWAUKEE INSTITUTE OF ART AND DESIGN	\$1,100	1	\$1,100	0.14%
MORAINE PARK TECHNICAL COLLEGE	\$4,950	6	\$825	0.65%
NICOLET TECHNICAL COLLEGE	\$3,300	3	\$1,100	0.43%
NORTHCENTRAL TECHNICAL COLLEGE	\$2,750	3	\$917	0.36%
NORTHEAST WISCONSIN TECHNICAL				
COLLEGE	\$53,800	62	\$868	7.04%
NORTHLAND COLLEGE	\$1,100	1	\$1,100	0.14%
RIPON COLLEGE	\$166	1	\$166	0.02%
ST NORBERT	\$4,262	5	\$852	0.56%
SILVER LAKE COLLEGE	\$17,547	20	\$877	2.30%
UW COLLEGES	\$2,750	4	\$688	0.36%
UW EAU CLAIRE	\$20,799	22	\$945	2.72%
UW GREEN BAY	\$25,593	29	\$883	3.35%
UW LA CROSSE	\$8,250	9	\$917	1.08%
UW MADISON	\$13,200	12	\$1,100	1.73%
UW MILWAUKEE	\$27,714	29	\$956	3.63%
UW OSHKOSH	\$27,750	28	\$991	3.63%
UW PARKSIDE	\$1,650	2	\$825	0.22%
UW PLATTEVILLE	\$3,300	3	\$1,100	0.43%
UW STEVENS POINT	\$17,600	18	\$978	2.30%
UW STOUT	\$16,500	17	\$971	2.16%
UW SUPERIOR	\$20,565	22	\$935	2.69%
UW WHITEWATER	\$8,800	8	\$1,100	1.15%
VITERBO UNIVERSITY	\$2,200	2	\$1,100	0.29%
WAUKESHA COUNTY TECHNICAL COLLEGE	\$2,750	3	\$917	0.36%
WESTERN TECHNICAL COLLEGE	\$7,871	9	\$875	1.03%
TOTAL	\$764,150	847	\$902	100.00%

2007-2008
INDIAN STUDENT ASSISTANCE GRANT

		NUMBER		
	DOLLARS	OF	AVERAGE	PERCENTAGE OF DOLLARS
SECTOR	SPENT	<b>AWARDS</b>	AWARD	SPENT
INDEPENDENT COLLEGES/UNIVERSITIES	\$44,520	51	\$873	5.83%
OTHER	\$0	0	\$0	0.00%
UW SYSTEM	\$194,471	203	\$958	25.45%
WTC SYSTEM	\$182,909	200	\$915	23.94%
WISCONSIN TRIBAL COLLEGES	\$342,250	393	\$871	44.79%
TOTAL	\$764.150	847	\$902	100.00%



		NUMBER		
	DOLLARS	OF	AVERAGE	PERCENTAGE OF DOLLARS
TOP FIVE COLLEGES/UNIVERSITIES	SPENT	<b>AWARDS</b>	AWARD	SPENT
COLLEGE OF THE MENOMINEE NATION	\$189,350	231	\$820	21.30%
LAC COURTE OREILLES	\$152,900	162	\$944	17.17%
NORTHEAST WISCONSIN TECHNICAL COLLEGE	\$53,800	62	\$868	6.72%
MILWAUKEE AREA TECHNICAL COLLEGE	\$39,050	41	\$952	8.94%
INDIANHEAD TECHNICAL COLLEGE	\$28,600	29	\$986	4.67%
	\$463,700	525	\$772	58.80%

#### 2007-2008 MINORITY TEACHER LOAN

MINORITI TEAGNER EGAN	DOLLARS	NUMBER	AVERAGE	PERCENTAGE OF DOLLARS
COLLEGE OR UNIVERSITY	SPENT	OF AWARDS	AWARD	SPENT
ALVERNO COLLEGE	\$28,750	12	\$2,396	15.90%
CARDINAL STRITCH UNIVERSITY	\$3,750	2	\$1,875	2.07%
CONCORDIA UNIVERSITY	\$2,500	1	\$2,500	1.38%
EDGEWOOD COLLEGE	\$2,658	2	\$1,329	1.47%
MARQUETTE UNIVERSITY	\$2,489	1	\$2,489	1.38%
UW GREEN BAY	\$4,300	2	\$2,150	2.38%
UW MADISON	\$12,400	7	\$1,771	6.86%
UW MILWAUKEE	\$114,500	50	\$2,290	63.31%
UW OSHKOSH	\$2,500	1	\$2,500	1.38%
UW WHITEWATER	\$7,000	3	\$2,333	3.87%
TOTAL	\$180,847	81	\$2,233	100.00%

	DOLLARS	NUMBER	AVERAGE	PERCENTAGE OF DOLLARS
SECTOR	SPENT	OF AWARDS	AWARD	SPENT
INDEPENDENT COLLEGES/UNIVERSITIES	\$40,147	18	\$2,230	22.20%
UW SYSTEM	\$140,700	63	\$2,233	77.80%
TOTAL	\$180,847	81	\$2,233	100.00%

	NUMBER	PERCENTAGE
	OF	
STATUS OF RECIPIENTS	RECIPIENTS	OF RECIPIENTS


#### **INACTIVE STATUS**

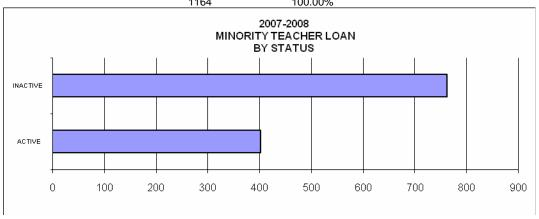
INACTIVE STATUS: DEFAULTED AND FORGIVEN IN FULL, PAID IN FULL, DECEASED.

DECEASED 762 65.46%

#### **ACTIVE STATUS**

ENROLLED, MONTHLY PAYMENT FORBEARANCE, FORGIVENESS IN





## 2007-2008 MINORITY UNDERGRADUATE RETENTION GRANT INDEPENDENT COLLEGES/UNIVERSITIES AND TRIBAL COLLEGES

	DOLLARS	NUMBER	AVERAGE	PERCENTAGE
COLLEGE OR UNIVERSITY	SPENT	OF AWARDS	AWARD	OF DOLLARS SPENT
ALVERNO COLLEGE	\$96,322	84	\$1,147	25.67%
BELLIN COLLEGE	\$810	1	\$810	0.22%
BELOIT COLLEGE	\$2,100	3	\$700	0.56%
CARDINAL STRITCH UNIVERSITY	\$42,100	33	\$1,276	11.22%
CARROLL UNIVERSITY	\$14,310	11	\$1,301	3.81%
CARTHAGE COLLEGE	\$7,270	7	\$1,039	1.94%
COLLEGE OF THE MENOMINEE NATION	\$18,600	15	\$1,240	4.96%
CONCORDIA UNIVERSITY	\$1,718	2	\$859	0.46%
EDGEWOOD COLLEGE	\$15,850	8	\$1,981	4.22%
LAC COURTE OREILLES	\$31,840	13	\$2,449	8.49%
LAKELAND COLLEGE	\$10,900	6	\$1,817	2.90%
LAWRENCE UNIVERSITY	\$4,580	2	\$2,290	1.22%
MARANATHA BAPTIST COLLEGE	\$135	1	\$135	0.04%
MARIAN UNIVERSITY	\$8,600	19	\$453	2.29%
MARQUETTE UNIVERSITY	\$39,910	20	\$1,996	10.64%
MILWAUKEE INSTITUTE OF ART AND DESIGN	\$11,600	8	\$1,450	3.09%
MILWAUKEE SCHOOL OF ENGINEERING	\$10,440	9	\$1,160	2.78%
MOUNT MARY COLLEGE	\$38,410	26	\$1,477	10.24%
NORTHLAND COLLEGE	\$2,290	2	\$1,145	0.61%
RIPON COLLEGE	\$4,710	5	\$942	1.26%
ST NORBERT COLLEGE	\$4,816	7	\$688	1.28%
SILVER LAKE COLLEGE	\$940	2	\$470	0.25%
VITERBO UNIVERSITY	\$4,290	2	\$2,145	1.14%
WISCONSIN LUTHERAN COLLEGE	\$2,700	5	\$540	0.72%
TOTAL	\$375,241	291	\$1,289	100.00%

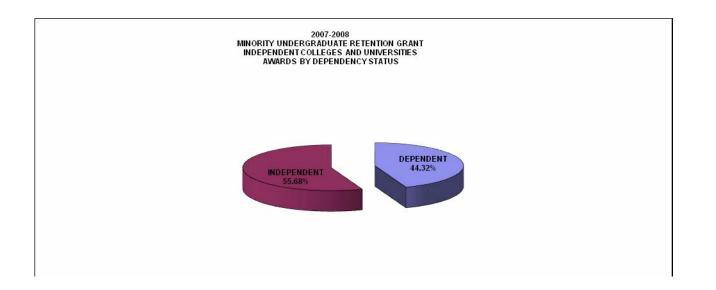
YEAR IN SCHOOL	DOLLARS SPENT	NUMBER OF AWARDS	AVERAGE AWARD	PERCENTAGE OF DOLLARS SPENT
SOPHOMORES	\$132,101	102	\$1,295	35.20%
JUNIORS	\$130,445	100	\$1,304	34.76%
SENIORS	\$90,475	72	\$1,257	24.11%
5TH YEAR STUDENTS	\$22,220	17	\$1,307	5.92%
TOTAL	\$375,241	291	\$1,289	100.00%

	DOLLARS	NUMBER OF	AVERAGE	PERCENTAGE OF DOLLARS
STATUS OF RECIPIENTS	SPENT	AWARDS	AWARD	SPENT
DEPENDENT	\$166,317	128	\$1,299	44.32%
INDEPENDENT	\$208,924	163	\$1,282	55.68%
TOTAL	\$375,241	291	\$1,289	100.00%

## 2007-2008 MINORITY UNDERGRADUATE RETENTION GRANT INDEPENDENT COLLEGES/UNIVERSITIES AND TRIBAL COLLEGES (Continued)

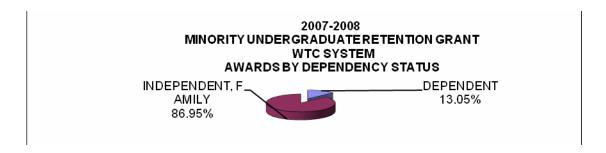
BY MINORIT	Y GROUP	DOLLARS SPENT	NUMBER OF AWARDS	AVERAGE AWARD	PERCENTAGE OF DOLLARS SPENT
	AFRICAN-AMERICAN	\$132,101	102	\$1,295	35.20%
	AMERICAN INDIAN	\$22,220	17	\$1,307	5.92%
	ASIAN-AMERICAN	\$90,475	72	\$1,257	24.11%
_	HISPANIC	\$130,445	100	\$1,304	34.76%
	TOTAL	\$375,241	291	\$1,289	100.00%

BY SECTOR		DOLLARS SPENT	NUMBER OF AWARDS	AVERAGE AWARD	PERCENTAGE OF DOLLARS SPENT
	INDEPENDENT COLLEGES AND UNIVERSITIES	\$324,801	263	\$1,235	86.56%
	TRIBAL COLLEGES	\$50,440	28	\$1,801	13.44%
	TOTAL	\$375,241	291	\$1,289	100.00%



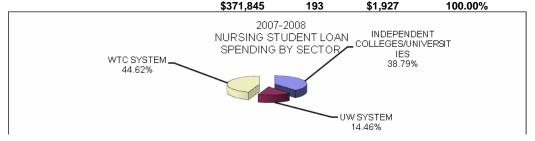
## 2007-2008 MINORITY UNDERGRADUATE RETENTION GRANT WTC SYSTEM

		DOLLARS	NUMBER OF	AVERAGE	PERCENTAGE OF DOLLARS
COLLEGE OR U		SPENT	AWARDS	AWARD	SPENT
	BLACKHAWK TECHNICAL COLLEGE	\$12,700	17	\$747	3.37%
	CHIPPEWA VALLEY TECHNICAL COLLEGE	\$8,300	13	\$638	2.20%
	FOX VALLEY TECHNICAL COLLEGE	\$12,300	12	\$1,025	3.27%
	GATEWAY TECHNICAL COLLEGE	\$31,300	74	\$423	8.31%
	INDIANHEAD TECHNICAL COLLEGE	\$4,500	3	\$1,500	1.19%
	MADISON AREA TECHNICAL COLLEGE	\$41,000	45	\$911	10.89%
	MIDSTATE TECHNICAL COLLEGE	\$4,900	12	\$408	1.30%
	MILWAUKEE AREA TECHNICAL COLLEGE	\$217,505	240	\$906	57.75%
	MORAINE PARK TECHNICAL COLLEGE	\$4,000	5	\$800	1.06%
	NORTHEAST TECHNICAL COLLEGE	\$11,200	10	\$1,120	2.97%
	NORTHCENTRAL TECHNICAL COLLEGE SOUTHWEST WISCONSIN TECHNICAL	\$5,800	19	\$305	1.54%
	COLLEGE	\$650	1	\$0	0.17%
	WAUKESHA COUNTY TECHNICAL COLLEGE	\$13,750	32	\$430	3.65%
	WESTERN TECHNICAL COLLEGE	\$8,750	18	\$486	2.32%
	TOTALS	\$376,655	501	\$752	100.00%
YEAR IN SCHOO	L	DOLLARS SPENT	NUMBER OF AWARDS	AVERAGE AWARD	PERCENTAGE OF DOLLARS SPENT
	2ND YEAR	\$322,176	418	\$771	85.54%
	3RD YEAR	\$36,754	54	\$681	9.76%
	4TH YEAR	\$16,375	27	\$606	4.35%
	5TH YEAR STUDENTS	\$1,350	2	\$000 \$0	0.36%
	TOTAL	· ,	<u>2</u> 501	\$752	100.00%
	TOTAL	\$376,655	501	<b>Φ132</b>	100.00%
		DOLLARS	NUMBER OF	AVERAGE	PERCENTAGE OF DOLLARS
STATUS OF REC	CIPIENTS	SPENT	AWARDS	AWARD	SPENT
	DEPENDENT	\$49,137	65	\$756	13.05%
	INDEPENDENT	\$327,518	436	\$751	86.95%
	TOTAL	\$376,655	501	\$752	100.00%
MINORITY UNDE	RGRADUATE RETENTION GRANT BY GROUP	DOLLARS SPENT	NUMBER OF AWARDS	AVERAGE AWARD	PERCENTAGE OF DOLLARS SPENT
tOIXIII OIIDL	AFRICAN- AMERICAN	\$322,176	418	\$771	85.54%
	AMERICAN INDIAN	\$1,350	2	\$675	0.36%
	ASIAN-AMERICAN	\$16,375	27	\$606	4.35%
	HISPANIC	\$16,373 \$36,754	54	\$681	4.33 % 16.92%
	TOTAL	\$376,655	501	\$752	100.00%
	TOTAL	φ3 <i>1</i> 0,033	301	<b>⊅/3</b> 2	100.0070



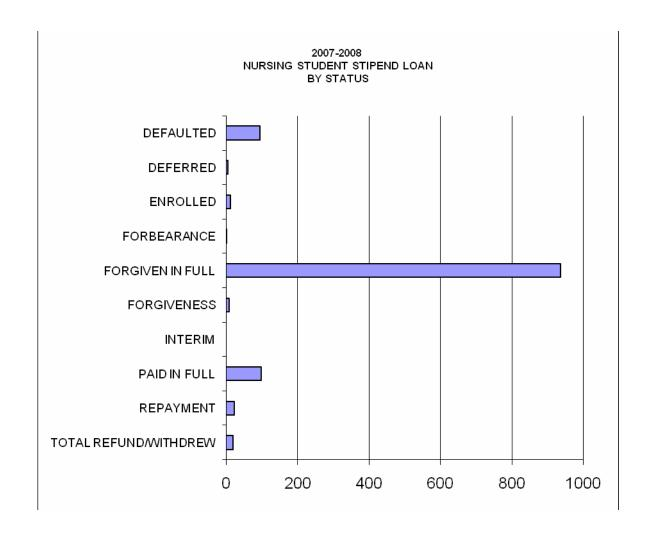
NURSING STUDENT LOAN	DOLLARS	NUMBER	AVERAGE	PERCENTAGE OF
COLLEGE OR UNIVERSITY	SPENT	OF AWARDS	AWARD	DOLLARS SPENT
ALVERNO COLLEGE	\$13,235	8	\$1,654	3.56%
BELLIN COLLEGE	\$13,250	5	\$2,650	3.56%
BLACKHAWK TECHNICAL COLLEGE	\$12,941	12	\$1,078	3.48%
CARDINAL STRITCH UNIVERSITY	\$11,000	5	\$2,200	2.96%
CARROLL UNIVERSITY	\$13,125	5	\$2,625	3.53%
CHIPPEWA VALLEY TECHNICAL COLLEGE	\$13,230	10	\$1,323	3.56%
CONCORDIA UNIVERSITY	\$12,000	4	\$3,000	3.23%
EDGEWOOD COLLEGE	\$9,700	5	\$1,940	2.61%
FOX VALLEY TECHNICAL COLLEGE	\$10,935	5	\$2,187	2.94%
GATEWAY TECHNICAL COLLEGE	\$11,000	12	\$917	2.96%
INDIANHEAD TECHNICAL COLLEGE	\$13,235	5	\$2,647	3.56%
MADISON AREA TECHNICAL COLLEGE	\$13,235	7	\$1,891	3.56%
MARIAN UNIVERSITY	\$13,235	6	\$2,206	3.56%
MARQUETTE UNIVERSITY	\$6,000	2	\$3,000	1.61%
MIDSTATE TECHNICAL COLLEGE	\$13,235	13	\$1,018	3.56%
MILWAUKEE SCHOOL OF ENGINEERING	\$14,235	6	\$2,373	3.83%
MORAINE PARK TECHNICAL COLLEGE	\$10,235	5	\$2,047	2.75%
MT MARY COLLEGE	\$13,235	10	\$1,324	3.56%
NICOLET TECHNICAL COLLEGE	\$12,999	5	\$2,600	3.50%
NORTH CENTRAL TECHNICAL COLLEGE	\$11,617	7	\$1,660	3.12%
NORTHEAST TECHNICAL COLLEGE	\$9,300	4	\$2,325	2.50%
ST NORBERT COLLEGE	\$12,000	4	\$3,000	3.23%
SOUTHWEST TECHNICAL COLLEGE	\$13,235	6	\$2,206	3.56%
UW EAU CLAIRE	\$12,958	5	\$2,592	3.48%
UW GREEN BAY	\$13,235	8	\$1,654	3.56%
UW MILWAUKEE	\$13,235	5	\$2,647	3.56%
UW OSHKOSH	\$13,235	5	\$2,647	3.56%
UW PARKSIDE	\$9,000	3	\$3,000	2.42%
VITERBO UNIVERSITY	\$13,235	5	\$2,647	3.56%
WAUKESHA COUNTY TECHNICAL COLLEGE	\$7,500	5	\$1,500	2.02%
WESTERN TECHNICAL COLLEGE	\$13,235	6	\$2,206	3.56%
TOTAL	\$371,845	193	\$1,927	100.00%

	DOLLARS	NUMBER OF	AVERAGE	PERCENTAGE OF DOLLARS
SECTOR	SPENT	AWARDS	AWARD	SPENT
INDEPENDENT COLLEGES/UNIVERSITIES	\$144,250	65	\$2,219	38.79%
UW SYSTEM	\$61,663	26	\$2,372	14.46%
WTC SYSTEM	\$165,932	102	\$1,627	44.62%
TOTAL	\$371,845	193	\$1,927	100.00%



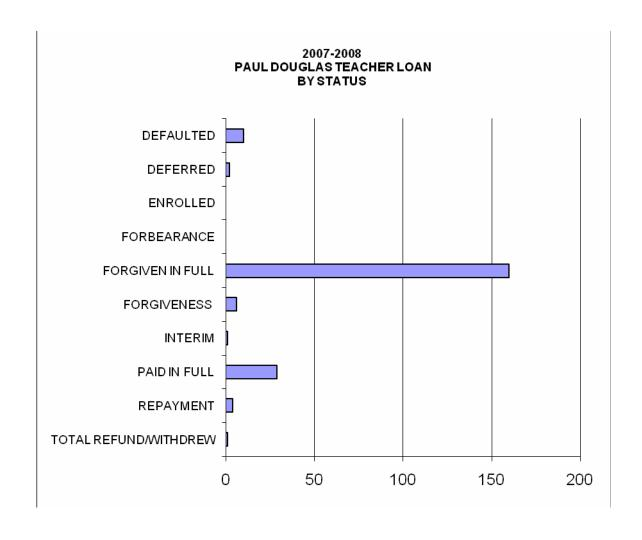
2007-2008 NURSING STUDENT STIPEND LOAN

	NUMBER OF	PERCENTAGE OF
STATUS OF RECIPIENTS	RECIPIENTS	RECIPIENTS
DEFAULTED	105	8.74%
DEFERRED	5	0.42%
ENROLLED	12	1.00%
FORBEARANCE	2	0.17%
FORGIVENESS	9	0.75%
FORGIVEN IN FULL	948	78.87%
INTERIM	0	0.00%
PAID IN FULL	99	8.24%
REPAYMENT	3	0.25%
TOTAL REFUND/WITHDREW	19	1.58%
TOTAL	1202	100.00%



### 2007-2008 PAUL DOUGLAS TEACHER LOAN

	NUMBER OF	PERCENTAGE OF
STATUS OF RECIPIENTS	RECIPIENTS	RECIPIENTS
DEFAULTED	10	4.69%
DEFERRED	2	0.94%
ENROLLED	0	0.00%
FORBEARANCE	0	0.00%
FORGIVENESS	6	2.82%
FORGIVEN IN FULL	160	75.12%
INTERIM	1	0.47%
PAID IN FULL	29	13.62%
REPAYMENT	4	1.88%
TOTAL REFUND/WITHDREW	1	0.47%
TOTAL	213	100.00%



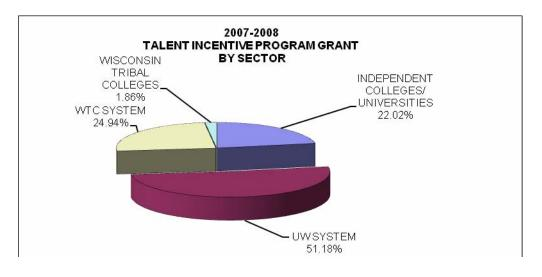
2007-2008
TALENT INCENTIVE PROGRAM GRANT

	DOLLARS	NUMBER OF	AVERAGE	PERCENTA OF DOLLARS
COLLEGE OR UNIVERSITY	SPENT	AWARDS	AWARD	SPENT
ALVERNO COLLEGE	\$181,850	143	\$1,272	3.20%
BELLIN COLLEGE	\$2,800	3	\$933	0.05%
BELLIN GREEN BAY	\$6,500	6	\$1,083	0.11%
BELOIT COLLEGE	\$11,900	8	\$1,488	0.21%
BLACKHAWK TECHNICAL COLLEGE	\$63,584	58	\$1,096	1.12%
CARDINAL STRITCH UNIVERSITY	\$29,625	22	\$1,347	0.52%
CARROLL COLLEGE	\$70,400	54	\$1,304	1.24%
CARTHAGE COLLEGE	\$41,500	31	\$1,339	0.73%
CHIPPEWA VALLEY TECHNICAL COLLEGE	\$126,582	106	\$1,194	2.23%
COLLEGE OF MENOMINEE NATION	\$44,300	38	\$1,166	0.78%
CONCORDIA UNIVERSITY	\$31,900	31	\$1,029	0.56%
EDGEWOOD COLLEGE	\$28,210	28	\$1,008	0.50%
FOX VALLEY TECHNICAL COLLEGE	\$56,200	53	\$1,060	0.99%
GATEWAY TECHNICAL COLLEGE	\$69,308	54	\$1,283	1.22%
INDIANHEAD TECHNICAL COLLEGE	\$147,188	115	\$1,280	2.59%
LAC COURTE OREILLES	\$61,550	57	\$1,080	1.08%
LAKELAND COLLEGE	\$55,300	41	\$1,349	0.97%
LAKESHORE TECHNICAL COLLEGE	\$56,000	44	\$1,273	0.99%
LAWRENCE UNIVERSITY	\$38,888	27	\$1,440	0.68%
MADISON AREA TECHNICAL COLLEGE	\$69,166	56	\$1,440	1.22%
MARANATHA COLLEGE		3		
	\$4,200		\$1,400	0.07%
MARIAN COLLEGE	\$88,300	74 171	\$1,193 \$4,496	1.55%
MARQUETTE UNIVERSITY	\$243,900	171	\$1,426	4.29%
MIDSTATE TECHNICAL COLLEGE	\$59,500 \$464,500	69	\$862	1.05%
MILWAUKEE AREA TECHNICAL COLLEGE	\$461,500	370	\$1,247	8.12%
MILWAUKEE INSTITUTE OF ART AND DESIGN	\$29,800	23	\$1,296	0.52%
MILWAUKEE SCHOOL OF ENGINEERING	\$49,532	38	\$1,303	0.87%
MORAINE PARK TECHNICAL COLLEGE	\$75,038	79	\$950	1.32%
MT MARY COLLEGE	\$126,985	99	\$1,283	2.23%
NICOLET TECHNICAL COLLEGE	\$32,900	26	\$1,265	0.58%
NORTH CENTRAL TECHNICAL COLLEGE	\$36,900	38	\$971	0.65%
NORTHEAST TECHNICAL COLLEGE	\$55,300	55	\$1,005	0.97%
NORTHLAND COLLEGE	\$20,800	14	\$1,486	0.37%
RIPON COLLEGE	\$52,000	38	\$1,368	0.92%
ST NORBERT COLLEGE	\$41,110	32	\$1,285	0.72%
SILVER LAKE COLLEGE	\$22,300	15	\$1,487	0.39%
SOUTHWEST TECHNICAL COLLEGE	\$30,860	34	\$908	0.54%
UW COLLEGES	\$185,325	164	\$1,130	3.26%
UW EAU CLAIRE	\$236,011	181	\$1,304	4.15%
UW GREEN BAY	\$145,373	117	\$1,243	2.56%
UW LA CROSSE	\$165,500	144	\$1,149	2.91%
UW MADISON	\$342,900	248	\$1,383	6.03%
UW MILWAUKEE	\$495,023	375	\$1,320	8.71%
UW OSHKOSH	\$161,030	128	\$1,258	2.83%
UW PARKSIDE	\$297,646	242	\$1,230	5.24%
UW PLATTEVILLE	\$68,400	57	\$1,200	1.20%
UW RIVER FALLS	\$66,900	53	\$1,262	1.18%
	\$203,276	161	\$1,263	3.58%
UW STEVENS POINT UW STOUT	φ203,270	101	Ψ1,200	3.30 /0

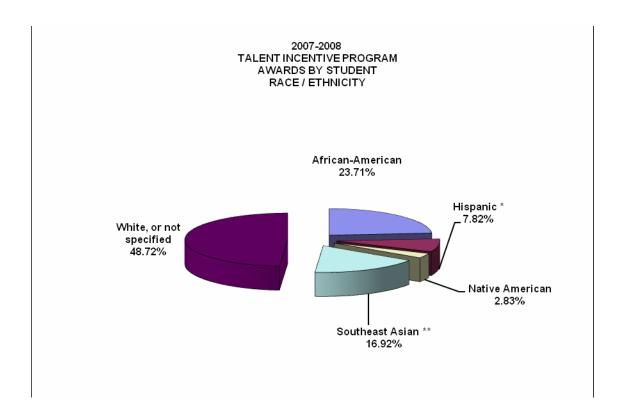
18

#### **TALENT INCENTIVE PROGRAM GRANT**

NI INCENTIVE PROGRAM G	KANI			DEDCENTAGE
	DOLLARS	NUMBER OF	AVERAGE	PERCENTAGE OF DOLLARS
COLLEGE OR UNIVERSITY	SPENT	AWARDS	AWARD	SPENT
UW SUPERIOR	\$76,843	56	\$1,372	1.35%
UW WHITEWATER	\$276,866	216	\$1,282	4.87%
VITERBO COLLEGE WAUKESHA COUNTY TECHNICAL	\$63,000	45	\$1,400	1.11%
COLLEGE	\$24,200	23	\$1,052	0.43%
WESTERN TECHNICAL COLLEGE	\$53,200	41	\$1,298	0.94%
WISCONSIN LUTHERAN COLLEGE	\$10,400	8	\$1,300	0.18%
TOTAL	5,682,769	4,560	\$1,246	100.00% PERCENTAGE
	DOLLARS	NUMBER OF	AVERAGE	OF DOLLARS
SECTOR INDEPENDENT	SPENT	AWARDS	AWARD	SPENT
COLLEGES/UNIVERSITIES	\$1,251,200	954	\$1,312	22.02%
UW SYSTEM	\$2,908,293	2,290	\$1,270	51.18%
WTC SYSTEM	\$1,417,426	1,221	\$1,161	24.94%
WISCONSIN TRIBAL COLLEGES	\$105,850	95	\$1,114	1.86%
TOTAL	\$5,682,769	4,560	\$1,246	100.00% PERCENTAGE
V=	DOLLARS	NUMBER OF	AVERAGE	OF DOLLARS
YEAR IN SCHOOL	SPENT	AWARDS	AWARD	SPENT
FRESHMEN	\$2,235,170	1,868	\$1,197	39.33%
SOPHOMORES	\$1,549,894	1,204	\$1,287	27.27%
JUNIORS	\$976,176	759	\$1,286	17.18%
SENIORS	\$668,672	513	\$1,303	9.33%
5th YEAR	\$252,857	216	\$1,171	4.45%
TOTAL	\$5,682,769	4,560	\$1,246	100.00% PERCENTAGE
	DOLLARS	NUMBER OF	AVERAGE	OF DOLLARS
STATUS OF RECIPIENTS	SPENT	AWARDS	AWARD	SPENT
DEPENDENT	\$3,961,834	3,101	\$1,278	69.72%
INDEPENDENT	1,720,935	1,459	\$1,180	30.28%
TOTAL	5,682,769	4,560	\$1,246	100.00%



#### **TALENT INCENTIVE PROGRAM GRANT**

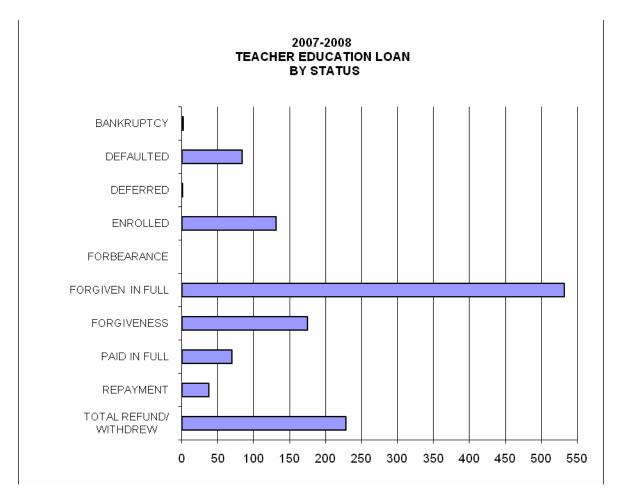


Student Race/Ethnicity	<b>Total Dollars Spent</b>	% of Total TIP Spent
African-American	\$1,379,003	23.71%
Hispanic *	\$455,058	7.82%
Native American	\$164,465	2.83%
Southeast Asian **	\$984,252	16.92%
White	\$2,833,454	48.72%
	\$5,816,232	100.00%

#### 2007-2008 TEACHER EDUCATION LOAN

	DOLLARS	NUMBER
	SPENT	OF AWARDS
MILWAUKEE TEACHER EDUCATION CENTER	\$249,250	82
Average Award \$3,040		

STATUS OF RECIPIENTS	NUMBER OF	PERCENTAGE OF
STATUS	RECIPIENTS	OF RECIPIENTS
BANKRUPTCY	2	0.16%
DEFAULTED	84	6.66%
DEFERRED	1	0.08%
ENROLLED	131	10.39%
FORBEARANCE	0	0.00%
FORGIVEN IN FULL	532	42.19%
FORGIVENESS	175	13.88%
PAID IN FULL	70	5.55%
REPAYMENT	38	3.01%
TOTAL REFUND/ WITHDREW	228	18.08%
TOTAL	1,261	100.00%



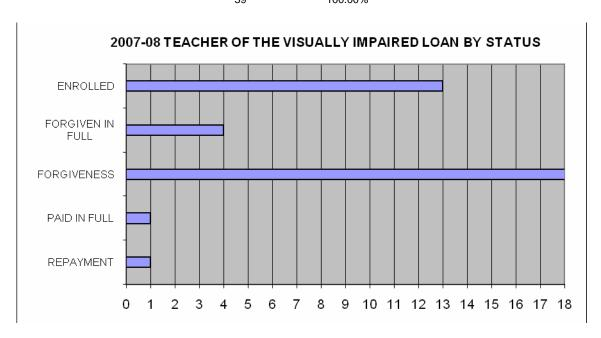
#### TEACHER OF THE VISUALLY IMPAIRED LOAN

	0708 NUMBERS			
	DOLLARS	NUMBER	AVERAGE	PERCENTAGE OF
COLLEGE OR UNIVERSITY	SPENT	OF AWARDS	AWARD	DOLLARS SPENT
NORTHERN ILLINOIS UNIVERSITY	\$26,000.00	4	\$6,500	26.00%
SILVER LAKE COLLEGE	\$74,000.00	7	\$10,571	74.00%
TOTAL	\$100,000.00	11	\$9,091	100.00%

	DOLLARS	NUMBER	<b>AVERAGE</b>	PERCENTAGE OF
DEPENDENCY STATUS	SPENT	OF AWARDS	AWARD	DOLLARS SPENT
DEPENDENT	\$0.00	0	\$0	0.00%
INDEPENDENT	\$100,000.00	11	\$9,091	100.00%
TOTALS	\$100,000.00	11	\$9,091	100.00%

GRADUATE/UNDERGRADUATE STUDENT	DOLLARS SPENT	NUMBER OF AWARDS	AVERAGE AWARD	PERCENTAGE OF DOLLARS SPENT
GRADUATE STUDENT	\$100,000.00	9	\$11,111	100.00%
UNDERGRADUATE	\$0.00	2	\$0	0.00%
TOTALS	\$100.000.00	11	\$9.091	100.00%

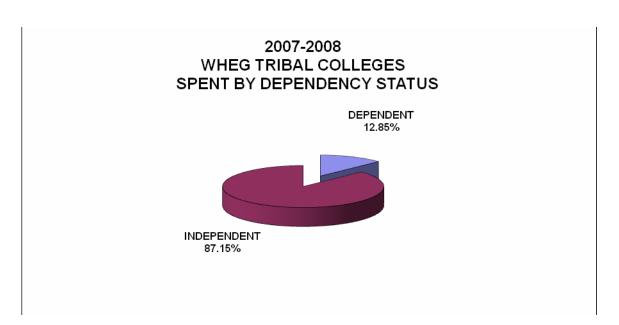
STATUS OF RECIPIENTS	NUMBER OF RECIPIENTS	PERCENTAGE OF RECIPIENTS
ENROLLED	13	33.33%
FORGIVEN IN FULL	4	10.26%
FORGIVENESS	20	51.28%
PAID IN FULL	1	2.56%
REPAYMENT	1	2.56%
TOTAL	39	100.00%



2007-2008
WISCONSIN HIGHER EDUCATION GRANT (WHEG)
TRIBAL COLLEGES

	DOLLARS	NUMBER OF	AVERAGE	PERCENTAGE OF DOLLARS
WISCONSIN TRIBAL COLLEGES	SPENT	<b>AWARDS</b>	AWARD	SPENT
COLLEGE OF THE MENOMINEE NATION	\$267,410	192	\$1,393	65.45%
LAC COURTE OREILLES OJIBWA	\$141,148	99	\$1,426	34.55%
TOTAL	\$408,558	291	\$1,404	100.00%

	DOLLARS	NUMBER OF	AVERAGE	PERCENTAGE OF DOLLARS
YEAR IN SCHOOL	SPENT	AWARDS	AWARD	SPENT
FRESHMEN	\$201,479	150	\$1,343	49.31%
SOPHOMORES	\$174,020	120	\$1,450	38.55%
JUNIORS	\$25,897	16	\$1,619	6.34%
SENIORS	\$4,462	3	\$1,487	1.09%
FIFTH	\$2,700	2	\$1,350	0.66%
TOTAL	\$408,558	291	\$1,404	95.96%

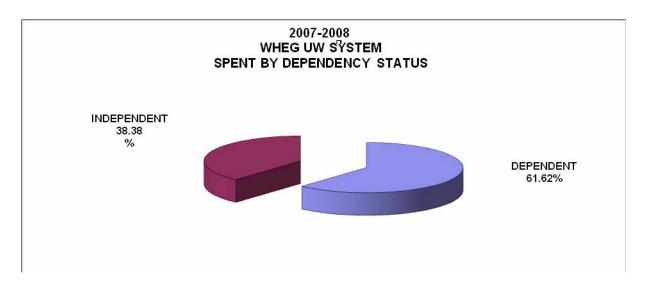


		NUMBER			
	DOLLARS	OF	AVERAGE	PERCENTAGE OF DOLLARS	
STATUS OF RECIPIENTS	SPENT	<b>AWARDS</b>	AWARD	SPENT	
DEPENDENT	\$52,497	40	\$1,312	12.85%	
INDEPENDENT	\$356,061	251	\$1,419	87.15%	
TOTAL	\$408,558	291	\$1,404	100.00%	

2007-2008
WISCONSIN HIGHER EDUCATION GRANT (WHEG)
UNIVERSITY OF WISCONSIN SYSTEM

	DOLLARS	NUMBER OF	AVERAGE	PERCENTAGE OF DOLLARS
UNIVERSITY	SPENT	AWARDS	AWARD	SPENT
UW COLLEGES	\$5,423,798	2,954	\$1,836	10.88%
UW EAU CLAIRE	\$3,126,173	1,688	\$1,852	6.27%
UW GREEN BAY	\$2,261,551	1,209	\$1,871	4.54%
UW LA CROSSE	\$2,438,943	1,269	\$1,922	4.89%
UW MADISON	\$5,477,212	2,855	\$1,918	10.99%
UW MILWAUKEE	\$9,482,943	4,932	\$1,923	19.03%
UW OSHKOSH	\$3,958,397	2,105	\$1,880	7.94%
UW PARKSIDE	\$2,672,061	1,340	\$1,994	5.36%
UW PLATTEVILLE	\$2,583,844	1,402	\$1,843	5.19%
UW RIVER FALLS	\$1,642,603	877	\$1,873	3.30%
UW STEVENS POINT	\$3,737,335	1,984	\$1,884	7.50%
UW STOUT	\$2,540,746	1,368	\$1,857	5.10%
UW SUPERIOR	\$1,045,470	546	\$1,915	2.20%
UW WHITEWATER	\$3,439,765	1,813	\$1,897	6.90%
TOTAL	\$49,830,841	26,342	\$1,892	100%

	DOLLARS	NUMBER OF	AVERAGE	PERCENTAGE OF DOLLARS
YEAR IN SCHOOL	SPENT	AWARDS	AWARD	SPENT
FRESHMEN	\$13,428,439	7,210	\$1,862	26.95%
SOPHOMORES	\$11,281,145	5,855	\$1,927	23.08%
JUNIORS	\$11,260,081	5,771	\$1,951	22.60%
SENIORS	\$8,398,194	4,379	\$1,918	16.85%
5TH YEAR STUDENTS	\$5,462,982	3,127	\$1,747	10.96%
TOTAL	\$49,830,841	26,342	\$1,892	100.00%

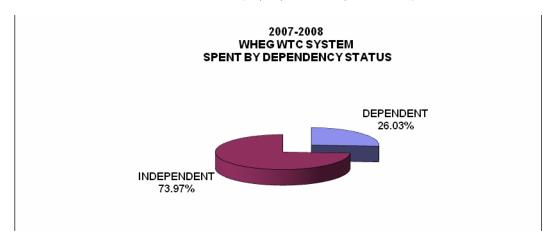


	DOLLARS	NUMBER OF	AVERAGE	PERCENTAGE OF DOLLARS
STATUS OF RECIPIENTS	SPENT	AWARDS	AWARD	SPENT
DEPENDENT	\$30,707,808	16,586	\$1,851	61.62%
INDEPENDENT	\$19,123,033	9,756	\$1,960	38.38%
TOTAL	\$49,830,841	26,342	\$1,892	100.00%

2007-2008
WISCONSIN HIGHER EDUCATION GRANT (WHEG)
WISCONSIN TECHNICAL COLLEGE SYSTEM

WIGOCHOIN IEGINIOAE GOLLEC	L OIOI LIN			
	DOLLARS	NUMBER OF	AVERAGE	PERCENTAGE OF DOLLARS
COLLEGE	SPENT	AWARDS	AWARD	SPENT
BLACKHAWK TECHNICAL COLLEGE	\$633,412	882	\$718	3.75%
CHIPPEWA VALLEY TECHNICAL COLLEGE	\$1,415,086	2,018	\$701	8.37%
FOX VALLEY TECHNICAL COLLEGE	\$1,041,319	1,570	\$663	6.16%
GATEWAY TECHNICAL COLLEGE	\$1,493,421	2,023	\$738	8.83%
INDIANHEAD TECHNICAL COLLEGE	\$829,296	1,126	\$736	4.91%
LAKESHORE TECHNICAL COLLEGE	\$376,256	547	\$688	2.23%
MADISON AREA TECHNICAL COLLEGE	\$1,604,217	2,316	\$693	9.49%
MIDSTATE TECHNICAL COLLEGE	\$659,566	927	\$712	3.90%
MILWAUKEE AREA TECHNICAL COLLEGE	\$3,835,819	5,420	\$708	22.69%
MORAINE PARK TECHNICAL COLLEGE	\$576,073	826	\$697	3.41%
NICOLET TECHNICAL COLLEGE	\$299,675	418	\$717	1.77%
NORTHCENTRAL TECHNICAL COLLEGE	\$727,771	987	\$737	4.30%
NORTHEAST WISCONSIN TECHNICAL	\$1,421,522	1,976	\$719	8.41%
SOUTHWEST TECHNICAL COLLEGE	\$417,479	581	\$719	2.47%
WAUKESHA COUNTY TECHNICAL COLLEGE	\$622,552	894	\$696	3.68%
WESTERN TECHNICAL COLLEGE	\$952,486	1,317	\$723	5.63%
TOTAL	\$16,905,950	23,828	\$709	100.00%

YEAR IN SCHOOL	DOLLARS SPENT	NUMBER OF AWARDS	AVERAGE AWARD	PERCENTAGE OF DOLLARS SPENT
FIRST	\$9,540,137	13,555	\$704	56.43%
SECOND	\$5,264,450	7,221	\$729	31.14%
THIRD	\$1,506,163	2,138	\$704	8.91%
FOURTH	\$448,611	688	\$652	2.65%
FIFTH	\$146,589	226	\$649	0.87%
TOTAL	\$16,905,950	23,828	\$709	100.00%

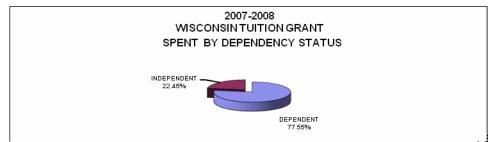


	DOLLARS	NUMBER OF	AVERAGE	PERCENTAGE OF DOLLARS
STATUS OF RECIPIENTS	SPENT	AWARDS	AWARD	SPENT
DEPENDENT	\$4,400,152	6,513	\$676	26.03%
INDEPENDENT	\$12,505,798	17,315	\$722	73.97%
TOTAL	\$16,905,950	23,828	\$709	100.00%

## 2007-2008 WISCONSIN TUITION GRANT

	DOLLARS	NUMBER	AVERAGE	PERCENTAGE OF
	DOLLANO	HOMBER	AVERAGE	DOLLARS
COLLEGE OR UNIVERSITY	SPENT	OF AWARDS	AWARD	SPENT
ALVERNO COLLEGE	\$2,487,960	1,109	\$2,243	9.98%
BELLIN COLLEGE	\$133,621	57	\$2,344	0.54%
BELLIN GREEN BAY	\$76,144	33	\$2,307	0.31%
BELOIT COLLEGE	\$336,921	125	\$2,695	1.35%
CARDINAL STRITCH UNIVERSITY	\$862,228	380	\$2,269	3.46%
CARROLL COLLEGE	\$2,065,539	835	\$2,474	8.29%
CARTHAGE COLLEGE	\$916,863	375	\$2,445	3.68%
CONCORDIA UNIVERSITY	\$1,284,675	583	\$2,204	5.15%
EDGEWOOD COLLEGE	\$1,431,154	571	\$2,506	5.74%
FOX VALLEY AVIATION	\$7,861	3	\$2,620	0.03%
LAKELAND COLLEGE	\$936,332	363	\$2,579	3.76%
LAWRENCE UNIVERSITY	\$721,588	264	\$2,733	2.89%
MARANATHA COLLEGE	\$102,356	74	\$1,383	0.41%
MARIAN COLLEGE	\$1,740,447	698	\$2,493	6.98%
MARQUETTE UNIVERSITY	\$3,167,141	1,194	\$2,653	12.70%
MILWAUKEE INSTITUTE OF ART & DESIGN	\$513,322	193	\$2,660	2.06%
MILWAUKEE SCHOOL OF ENGINEERING	\$1,764,425	688	\$2,565	7.08%
MT MARY COLLEGE	\$1,143,643	472	\$2,423	4.59%
NORTHLAND COLLEGE	\$381,179	143	\$2,666	1.53%
RIPON COLLEGE	\$1,004,216	372	\$2,700	4.03%
ST NORBERT COLLEGE	\$1,512,483	564	\$2,682	6.07%
SILVER LAKE COLLEGE	\$269,130	126	\$2,136	1.08%
VITERBO COLLEGE	\$1,506,905	631	\$2,388	6.04%
WISCONSIN LUTHERAN COLLEGE	\$562,736	220	\$2,558	2.26%
TOTAL	\$24,928,869	10,073	\$2,475	100.00%

YEAR IN SCHOOL	DOLLARS SPENT	NUMBER OF AWARDS	AVERAGE AWARD	PERCENTAGE OF DOLLARS SPENT
FRESHMEN	\$6,728,670	2,674	\$2,516	26.99%
SOPHOMORES	\$6,038,475	2,388	\$2,529	24.22%
JUNIORS	\$6,257,071	2,511	\$2,492	25.10%
SENIORS	\$4,726,351	1,927	\$2,453	18.30%
5TH YEAR STUDENTS	\$1,178,302	573	\$2,056	4.73%
TOTAL	\$24,928,869	10,073	\$2,475	100.00%



				RCENTAGE
	DOLLARS	NUMBER	AVERAGE	OF DOLLARS
STATUS OF RECIPIENTS	SPENT	OF AWARDS	AWARD	SPENT
DEPENDENT	\$19,333,076	7,391	\$2,616	77.55%
INDEPENDENT	\$5,595,793	2,682	\$2,086	22.45%
TOTAL	\$24,928,869	10,073	\$2,475	100.00%