HIGHER EDUCATIONAL AIDS BOARD BOARD REPORT #08-05

STUDENT AID EXPENDITURES FOR 2006-2007

WISCONSIN

HELPING STUDENTS ACHIEVE THEIR GOALS FOR POST SECONDARY EDUCATION

2006-2007

STATE OF WISCONSIN HIGHER EDUCATIONAL AIDS BOARD

2006-2007

PROGRAMS ADMINISTERED

BY THE

HIGHER EDUCATIONAL AIDS BOARD*

TOTALS BY PROGRAM	DOLLARS	CARRIED FORWARD	05-06 REFUNDS	FUNDS	VOUCHERED	REFUNDED	NET
PROGRAM	APPROPRIATED	FROM 05-06	Received in 06-07	AVAILABLE		2006-07	SPENT
ACADEMIC EXCELLENCE SCHOLARSHIP	\$3,165,024	\$0	\$1,687	\$3,166,711	\$3,177,605	\$10,894	\$3,166,711
HEARING/VISUALLY HANDICAPPED GRAN	T \$123,800	\$7,825	\$0	\$131,625	\$111,590	\$3,050	\$108,540
INDIAN STUDENT ASSISTANCE GRANT	\$787,600	\$13,483	\$4,950	\$806,033	\$831,974	\$29,720	\$802,254
MINORITY UNDERGRADUATE RETENTION Independent and Tribal Colleges	\$378,450	\$2,300	\$0	\$380,750	\$383,451	\$4,685	\$378,766
MINORITY UNDERGRADUATE RETENTION Technical Colleges	\$378,450	\$2,300	\$600	\$381,350	\$402,941	\$33,410	\$369,531
MINORITY TEACHER LOAN	\$262,100	\$0	\$0	\$262,100	\$235,250	\$24,250	\$211,000
NURSING STUDENT LOAN	\$450,000	\$0	\$0	\$450,000	\$392,477	\$5,824	\$386,653
TALENT INCENTIVE PROGRAM GRANT**	\$5,858,262	\$77,670	\$8,100	\$5,944,032	\$5,984,823	\$168,591	\$5,816,232
TEACHER EDUCATION LOAN	\$275,000	\$0	\$0	\$275,000	\$212,925	\$0	\$212,925
TEACHER OF THE VISUALLY IMPAIRED	\$100,000	\$0	\$0	\$100,000	\$85,000	\$0	\$85,000
WISCONSIN HIGHER EDUCATION GRANT Tribal Colleges	\$404,000	\$0	\$5,158	\$409,158	\$425,139	\$16,148	\$408,991
WISCONSIN HIGHER EDUCATION GRANT UW System ***	\$39,280,600	\$0	\$0	\$39,280,600	\$44,479,304	\$1,163,723	\$43,315,581
WISCONSIN HIGHER EDUCATION GRANT Wisconsin Technical Colleges	\$16,712,400	-\$26,231	\$53,292	\$16,739,461	\$17,302,894	\$618,890	\$16,684,004
WISCONSIN TUITION GRANT	\$24,835,700	-\$2,081,051	\$20,728	\$22,775,377	\$23,282,346	\$524,827	\$22,757,519
TOTALS	\$93,011,386	-\$2,003,704	\$94,515	\$91,102,197	\$97,307,719	\$2,604,012	\$94,703,707

^{*}With the exception of Dental Capitation, MCOW Capitation, MN-WI Reciprocity, ISG (Independent Student Grant), NSSL (Nursing Student Stipend Loan), Paul Douglas Scholarship and Wisconsin Health Education Assistance Loan.

^{**}TIP GRANT figures include \$1,354,462 of Federal LEAP/SLEAP funds.

^{***}WHEG-UW figures reflect the appropriation plus the funds encumbered for the 2006-07 disbursements made in June of 2006.

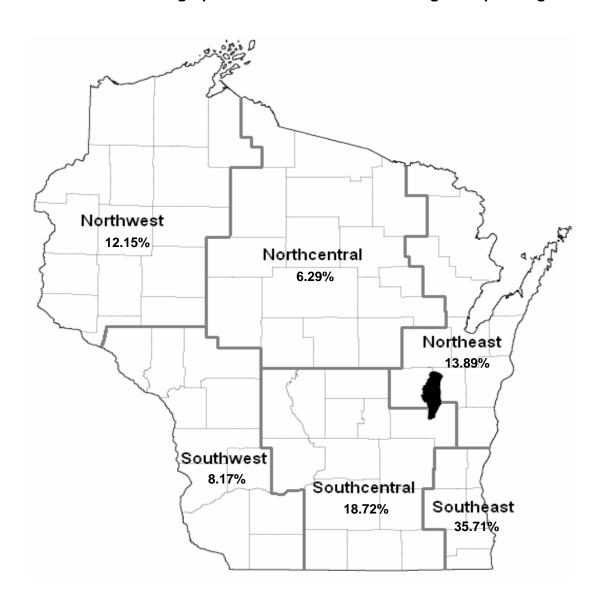
2006-2007PROGRAMS ADMINISTERED BY THE

HIGHER EDUCATIONAL AIDS BOARD*

PROGRAM ACADEMIC EXCELLENCE SCHOLARSHIP	DOLLARS SPENT \$3,166,711	NUMBER OF AWARDS 2,925	AVERAGE AWARD \$1,083
HEARING/VISUALLY HANDICAPPED STUDENT GRANT	\$108,540	66	\$1,645
INDIAN STUDENT ASSISTANCE GRANT	\$802,254	862	\$931
MINORITY UNDERGRADUATE RETENTION GRANT INDEPENDENT COLLEGES/UNIVERSITIES AND TRIBAL COLLEGES	\$378,767	304	\$1,246
MINORITY UNDERGRADUATE RETENTION GRANT - WTC SYSTEM	\$369,531	609	\$607
MINORITY TEACHER LOAN	\$211,000	91	\$2,319
NURSING STUDENT LOAN	\$386,653	241	\$1,604
TALENT INCENTIVE PROGRAM GRANT	\$5,816,232	4,622	\$1,258
TEACHER EDUCATION LOAN	\$212,925	79	\$2,695
TEACHER OF THE VISUALLY IMPAIRED	\$85,000	11	\$7,727
WISCONSIN HIGHER EDUCATION GRANT - TRIBAL COLLEGES	\$408,991	291	\$1,405
WISCONSIN HIGHER EDUCATION GRANT- UW SYSTEM	\$43,315,582	24,685	\$1,755
WISCONSIN HIGHER EDUCATION GRANT - WTC SYSTEM	\$16,684,004	23,945	\$697
WISCONSIN TUITION GRANT	\$22,757,518	9,146	\$2,488
TOTALS	\$94,703,708	67,877	\$1,395

^{*}With the exception of Dental Capitation, MCOW Capitation, MN-WI Reciprocity, ISG (Independent Student Grant), NSSL (Nursing Student Stipend Loan), Paul Douglas Scholarship and Wisconsin Health Education Assistance Loan.

2006-2007 Geographic Distribution of HEAB Program Spending



	Need-Based Aid				All Aid			
	Dollars	Number	Average	% of	Dollars	Number	Average	% of
Area	Spent	of Awards	Award	Total Spent	Spent	of Awards	Award	Total Spent
Northwest	\$11,240,980	8,700	\$1,292	12.35%	\$11,508,181	8,944	\$1,287	12.15%
Northcentral	\$5,867,137	5,026	\$1,167	6.45%	\$5,957,701	5,110	\$1,166	6.29%
Northeast	\$12,812,853	9,484	\$1,351	14.08%	\$13,151,852	9,741	\$1,350	13.89%
Southwest	\$7,452,935	5,383	\$1,385	8.19%	\$7,740,369	5,649	\$1,370	8.17%
Southcentral	\$15,935,504	11,180	\$1,425	17.51%	\$17,730,079	12,818	\$1,383	18.72%
Southeast	\$32,966,037	22,240	\$1,482	36.22%	\$33,819,338	22,835	\$1,481	35.71%
statewide *	\$4,743,717	2,753	\$1,723	5.21%	\$4,762,279	2,771	\$1,719	5.03%
out-of-state	\$8,910	5	\$1,782	0.01%	\$33,910	9	\$3,768	0.04%
TOTAL	\$91,028,073	64,771	\$1,405	100.00%	\$94,703,709	67,877	\$1,395	100.00%

^{*} The 2-year UW Colleges include 13 campuses throughout the state. HEAB spending for UW Colleges is not seperated by campus.

IEEAB Program Spending by School Solitor	2006-2007 Geographic Distribution of	Ī	Need-Ba	sed Aid			All	Aid	
Northwest Chippows Valley Technical College*	• ·	Dollars	Number	Average	% of	Dollars	Number	Average	% of
Chippowe Valley Technical College * 18.1987/US 2.205 \$725 1.79% \$1,600,0898 2.208 \$725 1.69% Lac Corus Ordino Glorige Community College \$370,021 1.67 32.523 0.41% \$373,021 1.55 \$2.451 0.40% \$100 4.50 \$370,021 1.67 \$2.523 0.41% \$373,021 1.55 \$2.451 0.40% \$100 4.50 \$370,021 1.60 \$370,021 1.60 \$370,021 1.60 \$370,021 1.60 \$370,021 1.60 \$370,021 1.60 \$370,021 1.60 \$370,021 1.60 \$370,021 1.60 \$370,021 1.60 \$370,021 1.60 \$370,021 1.60 \$370,021 1.60 \$370,021 1.60 \$370,021 1.60 \$370,021 1.60 \$370,021 1.60 \$370,021 1.60 \$370,021 1.60 \$370,021 1.60 \$370,021 1.60 \$370,021 1.60 \$370,021 1.60 \$370,021 1.60 \$370,021 1.60 \$370,021 1.60 \$370,021 1.60 \$370,021 1.60 \$370,021 1.60 \$370,021 1.60 \$370,021 1.60 \$370,021 1.60 \$370,021 1.60 \$370,021 1.60 \$370,021 1.60 \$370,021 1.60 \$370,021 1.60 \$370,021 1.60 \$370,021 1.60 \$370,021 1.60 \$370,021 1.60 \$370,021 1.60 \$370,021 1.60 \$370,021 1.60 \$370,021 1.60 \$370,021 1.60 \$370,021 1.60 \$370,021 1.60 \$370,021 1.60 \$370,021 1.60 \$370,021 1.60 \$370,021 1.60 \$370,021 1.60 \$370,021 1.60 \$370,021 1.60 \$370,021 1.60 \$370,021 1.60 \$370,021 1.60 \$370,021 1.60 \$370,021 1.60 \$370,021 1.60 \$370,021 1.60 \$370,021 1.60 \$370,021 1.60 \$370,021 1.60 \$370,021 1.60 \$370,021 1.60 \$370,021 1.60 \$370,021 1.60 \$370,021 1.60 \$370,021 1.60 \$370,021 1.60 \$370,021 1.60 \$370,021 1.60 \$370,021 1.60 \$370,021 1.60 \$370,021 1.60 \$370,021 1.60 \$370,021 1.60 \$370,021 1.60 \$370,021 1.60 \$370,021 1.60 \$370,021 1.60 \$370,021 1.60 \$370,021 1.60 \$370,021 1.60 \$370,021 1.60 \$370,021 1.60 \$370,021 1.60 \$370,021 1.60 \$370,021 1.60 \$370,021 1.60 \$370,021 1.60 \$370,021 1.60 \$370,021 1.60 \$370,021 1.60 \$370,021 1.60 \$370,021 1.60 \$370,021 1.60 \$370,021 1.60 \$370,021 1.60 \$370,021 1.60 \$370,021 1.60 \$370,021 1.60 \$370,021 1.60 \$370,021 1.60 \$370,021 1.60 \$370,021 1.60 \$370,021 1.60 \$370,021 1.60 \$370,021 1.60 \$370,021 1.60 \$370,021 1.60 \$370,021 1.60 \$370,021 1.60 \$370,021 1.60 \$370,021 1.60 \$370,021 1.60 \$370,021 1.60 \$370,021 1.60 \$370,021 1.60 \$370,021 1.60 \$370,021 1.60 \$370,021 1.60 \$370,021 1.60 \$370,021 1.60 \$370,021 1.60 \$370	College or University	Spent	of Awards	Award	Total Spent	Spent	of Awards	Award	Total Spent
Lac Course Orelines Ojlavas Community College S370.715 338 S1,145 0,479 NORThand College S370.721 1,470 S370.732 1,470 S370.733 S38 S1,145 S370.732 S38 S1,145 S370.732 S38 S1,145 S370.732 S38 S1,145 S370.732 S38 S1,146 S370.732 S38 S1,147 S370.732 S38 S1,147 S370.732 S38 S1,147 S370.732 S38 S1,147 S370.732 S1,147 S1	Northwest	\$11,240,980	8,700	\$1,292	12.35%	\$11,508,181	8,944	\$1,287	12.15%
Northand College \$370,921 147 \$2,253 0.41% \$379,921 158 \$3,2451 0.40% UV Beu Claime \$3,0072 1,952 3,1869 3,30% \$3,18002 1,942 3,147 1,62% UV Stort \$1,477,366 864 3,171 1,62% \$1,538,317 197 \$1,674 1,62% UV Stort \$1,537,709 50,000 3,173 1,14% \$1,52% \$2,25% \$2,400,850 1,446 3,171 1,62% \$1,538,317 197 \$1,674 1,62% UV Stort \$1,000 \$1,737 1,14% \$1,500 1,466 3,171 1,11% \$1,000 1,460 1,460 1,460 1,460 1,460 1,460 1,460 1,460 1,460 1,460 1,460 1,460 1,460 1,460 1,460 1,460 1,460 1,460 1,460 1,460 1,460 1,460 1,460 1,460 1,460 1,460 1,460 1,460 1,460 1,460 1,460 1,460 1,460 1,460 1,460 1,460 1,460 1,460 1,460 1,460 1,460 1,460 1,460 1,460 1,460 1,460 1,460 1,460 1,460 1,460 1,460 1,460 1,460 1,460 1,460 1,460 1,460 1,460 1,460 1,460 1,460 1,460 1,460 1,460 1,460 1,460 1,460 1,460 1,460 1,460 1,460 1,460 1,460 1,460 1,460 1,460 1,460 1,460 1,460 1,460 1,460 1,460 1,460 1,460 1,460 1,460 1,460 1,460 1,460 1,460 1,460 1,460 1,460 1,460 1,460 1,460 1,460 1,460 1,460 1,460 1,460 1,460 1,460 1,460 1,460 1,460 1,460 1,460 1,460 1,460 1,460 1,460 1,460 1,460 1,460 1,460 1,460 1,460 1,460 1,460 1,460 1,460 1,460 1,460 1,460 1,460 1,460 1,460 1,460 1,460 1,460 1,460 1,460 1,460 1,460 1,460 1,460 1,460 1,460 1,460 1,460 1,460 1,460 1,460 1,460 1,460 1,460 1,460 1,460 1,460 1,460 1,460 1,460 1,460 1,460 1,460 1,460 1,460 1,460 1,460 1,460 1,460 1,460 1,460 1,460 1,460 1,460 1,460 1,460 1,460 1,460 1,460 1,460 1,460 1,460 1,460 1,460 1,460 1,460 1,460 1,460 1,460 1,460 1,460 1,460 1,460 1,460 1,460 1,460 1,460 1,460 1,460 1,460 1,460 1,460 1,460 1,4	Chippewa Valley Technical College *	\$1,598,708	2,206	\$725	1.76%	\$1,600,958	2,208	\$725	1.69%
UVE Pauc Calesie UVE Neuer Fals \$1,477,366 \$86 \$1,770 \$1,007,370 \$1,007,370 \$1,007,370 \$1,007,370 \$1,007,370 \$1,007,370 \$1,007,370 \$1,007,370 \$1,007,370 \$1,007,370 \$1,007,370 \$1,007,370 \$1,007,370 \$1,007,370 \$1,007,370 \$1,007,370 \$1,007,370 \$1,007,370 \$1,007,370 \$1,007,370 \$1,007,370 \$1,007,370 \$1,007,370 \$1,007,370 \$1,007,370 \$1,007,370 \$1,007,370 \$1,007,370 \$1,007,370 \$1,007,370 \$1,007,370 \$1,007,370 \$1,007,370 \$1,007,370 \$1,007,370 \$1,007,370 \$1,007,370 \$1,007,370 \$1,007,370 \$1,007,370 \$1,007,370 \$1,007,370 \$1,007,370 \$1,007,370 \$1,007,370 \$1,007,370 \$1,007,370 \$1,007,370 \$1,007,370 \$1,007,370 \$1,007,370 \$1,007,370 \$1,007,370 \$1,007,370 \$1,007,370 \$1,007,370 \$1,007,370 \$1,007,370 \$1,007,370 \$1,007,370 \$1,007,370 \$1,007,370 \$1,007,370 \$1,007,370 \$1,007,370 \$1,007,370 \$1,007,370 \$1,007,370 \$1,007,370 \$1,007,370 \$1,007,370 \$1,007,370 \$1,007,370 \$1,007,370 \$1,007,370 \$1,007,370 \$1,007,370 \$1,007,370 \$1,007,370 \$1,007,370 \$1,007,370 \$1,007,370 \$1,007,370 \$1,007,370 \$1,007,370 \$1,007,370 \$1,007,370 \$1,007,370 \$1,007,370 \$1,007,370 \$1,007,370 \$1,007,370 \$1,007,370 \$1,007,370 \$1,007,370 \$1,007,370 \$1,007,370 \$1,007,370 \$1,007,370 \$1,007,370 \$1,007,370 \$1,007,370 \$1,007,370 \$1,007,370 \$1,007,370 \$1,007,370 \$1,007,370 \$1,007,370 \$1,007,370 \$1,007,370 \$1,007,370 \$1,007,370 \$1,007,370 \$1,007,370 \$1,007,370 \$1,007,370 \$1,007,370 \$1,007,370 \$1,007,370 \$1,007,370 \$1,007,370 \$1,007,370 \$1,007,370 \$1,007,370 \$1,007,370 \$1,007,370 \$1,007,370 \$1,007,370 \$1,007,370 \$1,007,370 \$1,007,370 \$1,007,370 \$1,007,370 \$1,007,370 \$1,007,370 \$1,007,370 \$1,007,370 \$1,007,370 \$1,007,370 \$1,007,370 \$1,007,370 \$1,007,370 \$1,007,370 \$1,007,370 \$1,007,370 \$1,007,370 \$1,007,370 \$1,007,370 \$1,007,370 \$1,007,370 \$1,007,370 \$1,007,370 \$1,007,370 \$1,007,370 \$1,007,370 \$1,007,370 \$1,007,370 \$1,007,370 \$1,007,370 \$1,007,370 \$1,007,370 \$1,007,370 \$1,007,370 \$1,007,370 \$1,007,370 \$1,007,3	Lac Courte Oreilles Ojibwa Community College	\$387,015	338	\$1,145	0.43%	\$387,015	338	\$1,145	0.41%
UN Placer Fails UN Stoud \$2,025,553 1.467 \$1,025,553 1.467 \$1,025,553 1.468 \$1,007,000 \$1,007,000 \$1,007,000 \$1,007,000 \$1,007,000 \$1,007,000 \$1,007,000 \$1,007,000 \$1,007,000 \$1,007,000 \$1,007,000 \$1,007,000 \$1,007,000 \$1,007,000 \$1,007,000 \$1,007,000 \$1,007,000 \$1,007,000 \$1,007,000 \$1,007,000 \$1,007,000 \$1,007,000 \$1,007,000 \$1,007,000 \$1,007,000 \$1,007,000 \$1,007,000 \$1,007,000 \$1,007,000 \$1,007,000 \$1,000 \$1,000 \$1,000 \$1,000 \$1,000 \$1,000 \$1,000 \$1,000 \$1,000 \$1,000 \$1,000 \$1,000 \$1,000 \$1,000 \$1,000 \$1,000 \$1,000 \$1,000 \$1,000 \$1,000 \$1,000 \$1,000 \$1,000 \$1,000 \$1,000 \$1,000 \$1,000 \$1,000 \$1,000 \$1,000 \$1,000 \$1,000 \$1,000 \$1,000 \$1,000 \$1,000 \$1,000 \$1,000 \$1,000 \$1,000 \$1,000 \$1,000 \$1,000 \$1,000 \$1,000 \$1,000 \$1,000 \$1,000 \$1,000 \$1,000 \$1,000 \$1,000 \$1,000 \$1,000 \$1,000 \$1,000 \$1,000 \$1,000 \$1,000 \$1,000 \$1,000 \$1,000 \$1,000 \$1,000 \$1,000 \$1,000 \$1,000 \$1,000 \$1,000 \$1,000 \$1,000 \$1,000 \$1,000 \$1,000 \$1,000 \$1,000 \$1,000 \$1,000 \$1,000 \$1,000 \$1,000 \$1,000 \$1,000 \$1,000 \$1,000 \$1,000 \$1,000 \$1,000 \$1,000 \$1,000 \$1,000 \$1,000 \$1,000 \$1,000 \$1,000 \$1,000 \$1,000 \$1,000 \$1,000 \$1,000 \$1,000 \$1,000 \$1,000 \$1,000 \$1,000 \$1,000 \$1,000 \$1,000 \$1,000 \$1,000 \$1,000 \$1,000 \$1,000 \$1,000 \$1,000 \$1,000 \$1,000 \$1,000 \$1,000 \$1,000 \$1,000 \$1,000 \$1,000 \$1,000 \$1,000 \$1,000 \$1,000 \$1,000 \$1,000 \$1,000 \$1,000 \$1,000 \$1,000 \$1,000 \$1,000 \$1,000 \$1,000 \$1,000 \$1,000 \$1,000 \$1,000 \$1,000 \$1,000 \$1,000 \$1,000 \$1,000 \$1,000 \$1,000 \$1,000 \$1,000 \$1,000 \$1,000 \$1,000 \$1,000 \$1,000 \$1,000 \$1,000 \$1,000 \$1,000 \$1,000 \$1,000 \$1,000 \$1,000 \$1,000 \$1,000 \$1,000 \$1,000 \$1,000 \$1,000 \$1,000 \$1,000 \$1,000 \$1,000 \$1,000 \$1,000 \$1,000 \$1,000 \$1,000 \$1,000 \$1,000 \$1,000 \$1,000 \$1,000 \$1,000 \$1,000 \$1,000 \$1,000 \$1,000 \$1,000 \$1,000 \$1,000 \$1,000 \$1,000 \$1,000 \$1,000 \$1,000 \$1,000 \$1,000 \$1,000 \$1,000 \$1	<u> </u>								
UNU Staude 1.00 Stapenior 1.00 Superior 1.00 Sup									
UNV Superior									
Wisconsin Information Technical College" \$979.867 1.302 \$773 1.09% \$981.012 1.303 \$773 1.04%		. , ,							
Northcentral	•								
Callege of the Menorminee Nation MisStata Technical College* \$714,627 985 \$726 \$729 \$728 \$733 \$0.37% \$341,865 466 \$724 \$0.29% \$744,944 \$94 \$95 \$748 \$0.27% \$341,865 466 \$724 \$0.29% \$744,944 \$95 \$95 \$748 \$0.27% \$341,865 466 \$724 \$0.29% \$748 \$0.27% \$744,945 \$96 \$748 \$0.27% \$744,945 \$96 \$748 \$0.27% \$744,945 \$96 \$748 \$0.27% \$744,945 \$96 \$748 \$0.27% \$744,945 \$96 \$748 \$0.27% \$744,945 \$96 \$748 \$0.27% \$744,945 \$96 \$748 \$0.27% \$744,945 \$96 \$748 \$0.27% \$744,945 \$96 \$748 \$0.27% \$744,945 \$96 \$748 \$0.27% \$744,945 \$96 \$748 \$0.27% \$744,945 \$96 \$748 \$0.27% \$744,945 \$96 \$748 \$0.27% \$744 \$1.380 \$748 \$0.27% \$744 \$1.380 \$748 \$0.27% \$744 \$1.380 \$748 \$0.27% \$744 \$1.380 \$748 \$0.27% \$744 \$1.380 \$748 \$0.27% \$744 \$1.380 \$748 \$0.27% \$744 \$1.380 \$748 \$0.27% \$744 \$1.380 \$748 \$0.27% \$744 \$1.380 \$748 \$0.27% \$748 \$1.380 \$748 \$0.27% \$748 \$1.380 \$748 \$0.27% \$748 \$1.380 \$748 \$1.380 \$748 \$1.380 \$748 \$1.380 \$748 \$1.380 \$748 \$1.380 \$748 \$1.380 \$748 \$1.380 \$748 \$1.380 \$748 \$1.380 \$748 \$1.380 \$748 \$1.380 \$748 \$1.380 \$748 \$1.380 \$748 \$1.380 \$748 \$1.380 \$748 \$1.380 \$748 \$1.380 \$748 \$1.380 \$748 \$1.380 \$748 \$1.380 \$748 \$1.380 \$748 \$1.380 \$748 \$1.380 \$748 \$1.380 \$748 \$1.380 \$748 \$1.380 \$748 \$1.380 \$748 \$1.380 \$748 \$1.380 \$748 \$1.380 \$748 \$1.380 \$748 \$1.380 \$748 \$1.380 \$748 \$1.380 \$748 \$1.380 \$748 \$1.380 \$748 \$1.380 \$748 \$1.380 \$748 \$1.380 \$748 \$1.380 \$748 \$1.380 \$748 \$1.380 \$748 \$1.380 \$748 \$1.380 \$748 \$1.380 \$748 \$1.380 \$748 \$1.380 \$748 \$1.380 \$748 \$1.380 \$748 \$1.380 \$748 \$1.380 \$748 \$1.380 \$748 \$1.380 \$748 \$1.380 \$748 \$1.380 \$748 \$1.380 \$748 \$1.380 \$748 \$1.380 \$748 \$1.3			· · · · · · · · · · · · · · · · · · ·						
Mis-State Technical College ' \$44,727 985 \$726 0.79% \$715,100 986 \$725 0.79% Northeantal Ceclinge ' \$44,740 485 \$733 0.37% \$44,894 995 \$748 0.22% \$745,157 986 \$748 0.29% \$746,000 \$16,000 \$16,000 \$1,000 \$1,000 \$1,000 \$1,000 \$1,000 \$1,000 \$1,000 \$1,000 \$1,000 \$1,000 \$1,000 \$1,000 \$1,000 \$1,000 \$1,000 \$1,000 \$1,000 \$1,000 \$1,000 \$1,000 \$1,000 \$1,000 \$1,000 \$1,000 \$1,000 \$1,000 \$1,000 \$1,000 \$1,000 \$1,000 \$1,000 \$1,000 \$1,000 \$1,000 \$1,000 \$1,000 \$1,000 \$1,000 \$1,000 \$1,000 \$1,000 \$1,000 \$1,000 \$1,000 \$1,000 \$1,000 \$1,000 \$1,000 \$1,000 \$1,000 \$1,000 \$1,000 \$1,000 \$1,000 \$1,000 \$1,000 \$1,000 \$1,000 \$1,000 \$1,000 \$1,000 \$1,000 \$1,000 \$1,000 \$1,000 \$1,000 \$1,000 \$1,000 \$1,000 \$1,000 \$1,000 \$1,000 \$1,000 \$1,000 \$1,000 \$1,000 \$1,000 \$1,000 \$1,000 \$1,000 \$1,000 \$1,000 \$1,000 \$1,000 \$1,000 \$1,000 \$1,000 \$1,000 \$1,000 \$1,000 \$1,000 \$1,000 \$1,000 \$1,000 \$1,000 \$1,000 \$1,000 \$1,000 \$1,000 \$1,000 \$1,000 \$1,000 \$1,000 \$1,000 \$1,000 \$1,000 \$1,000 \$1,000 \$1,000 \$1,000 \$1,000 \$1,000 \$1,000 \$1,000 \$1,000 \$1,000 \$1,000 \$1,000 \$1,000 \$1,000 \$1,000 \$1,000 \$1,000 \$1,000 \$1,000 \$1,000 \$1,000 \$1,000 \$1,000 \$1,000 \$1,000 \$1,000 \$1,000 \$1,000 \$1,000 \$1,000 \$1,000 \$1,000 \$1,000 \$1,000 \$1,000 \$1,000 \$1,000 \$1,000 \$1,000 \$1,000 \$1,000 \$1,000 \$1,000 \$1,000 \$1,000 \$1,000 \$1,000 \$1,000 \$1,000 \$1,000 \$1,000 \$1,000 \$1,000 \$1,000 \$1,000 \$1,000 \$1,000 \$1,000 \$1,000 \$1,000 \$1,000 \$1,000 \$1,000 \$1,000 \$1,000 \$1,000 \$1,000 \$1,000 \$1,000 \$1,000 \$1,000 \$1,000 \$1,000 \$1,000 \$1,000 \$1,000 \$1,000 \$1,000 \$1,000 \$1,000 \$1,000 \$1,000 \$1,000 \$1,000 \$1,000 \$1,000 \$1,000 \$1,000 \$1,000 \$1,000 \$1,000 \$1,000 \$1,000 \$1,000 \$1,000 \$1,000 \$1,000 \$1,000 \$1,000 \$1,000 \$1,000 \$1,000 \$1,000 \$1,000 \$1,000 \$1,000 \$1,000 \$1,000 \$1,000 \$1,000 \$1,000 \$1,000 \$1,000 \$1,000 \$1,000 \$1,000 \$1,000 \$1,000 \$1,000 \$1,000 \$1,000 \$1,000 \$1,000 \$1,000 \$1,000 \$1,000 \$1,000 \$1,000 \$1,000 \$1,000 \$1,000 \$1,000 \$1,000 \$1,000 \$1,000 \$1,000 \$1,000 \$1,000 \$1,000 \$1,000 \$1,000 \$1,000 \$1,000 \$1,000 \$1,000 \$1,000 \$1,000 \$1,000 \$1,000 \$1,000 \$1,000 \$1,000 \$1,000 \$1,000 \$1,000 \$1,000 \$1,000 \$1,000 \$1,			-				•		
Nicoler Area Technical College * \$44,954 95 \$734 0.32% \$734 0.32% \$744,954 95 \$748 0.32% \$745,957 95 \$748 0.32% \$745,957 95 \$748 0.32% \$745,957 95 \$748 0.32% \$745,957 95 \$748 0.32% \$745,957 95 \$748 0.32% \$745,957 95 \$748 0.32% \$745,957 95 \$748 0.32% \$745,957 95 \$748 0.32% \$745,957 95 \$748 0.32% \$745,957 95 \$748 0.32% \$745,957 95 \$748 0.32% \$745,957 95 \$748 0.32% \$745,957 95 \$748 0.32% \$745,957 95 \$748 0.32% \$745,957 95 \$748 0.32% \$745,957 95 \$748 0.32% \$745,957 95 \$748 0.32% \$745,957 95 \$748 0.32% \$745,957 95 \$748 0.32% \$745,957 95 \$748 0.32% \$745,957 95 \$748 0.32% \$745,957 95 \$748 0.32% \$745,957 95 \$748 0.32% \$745,957 95 \$748 0.32% \$745,957 95 \$748 0.32% \$745,957 95 \$748 0.32% \$745,957 95 \$748 0.32% \$745,957 95 \$748 0.32% \$745,957 95 \$748 0.32% \$745,957 95 \$748 0.32% \$745,957 95 \$748 0.32% \$745,957 95 \$748 0.32% \$745,957 95 \$748 0.32% \$745,957 95 \$748 0.32% \$745,957 95 \$748 0.32% \$745,957 95 \$748 0.32% \$745,957 95 \$748 0.32% \$745,957 95 \$748 0.32% \$745,957 95 \$748 0.32% \$745,957 95 \$748 0.32% \$745,957 95 \$745,957 95 \$745 0.32% \$745,957 95 \$745 0.32% \$745,957 95 \$745 0.32% \$745,957 95 \$745 0.32% \$745,957 95 \$745 0.32% \$745,957 95 \$745 0.32% \$745,957 95 \$745 0.32% \$745,957 95 \$745 0.32% \$745,957 95 \$745 0.32% \$745,957 95 \$745 0.32% \$745,957 95 \$745 0.32% \$745,957 95 \$745 0.32% \$745,957 95 \$745 0.32% \$745,957 95 \$745 0.32% \$745,957 95 \$745 0.32% \$745,957 95 \$745 0.32% \$745,957 95 \$745 0.32% \$745,957 95 \$745 0.32% \$745,957 95 \$745 0.32% \$745,957 95 \$745 0.32% \$745,957 95 \$745 0.32% \$745,957 95 \$745 0.32% \$745,957 95 \$745 0.32% \$745,957 95 \$745 0.32% \$745,957 95 \$745 0.32% \$745,957 95 \$745 0.32% \$745,957 95 \$745 0.32% \$745,957 95 \$745 0.32% \$745,957 95 \$745 0.32% \$745,957 95 \$745 0.32% \$745,957 95 \$745 0.32% \$745,957 95 \$745 0.32% \$745,957 95 \$745 0.32% \$745,957 95 \$745 0.32% \$745,957 95 \$745 0.32% \$745,957 95 \$745 0.32% \$745,957 95 \$745 0.32% \$745,957 95 \$745 0.32% \$745,957 95 \$745 0.32% \$745,957 95 \$745 0.32% \$745,957 95 \$745 0.32% \$745,957 95 \$745 0.32% \$745,957 95 \$745 0.32% \$745,957 95 \$745 0.32% \$745,957 95 \$	•								
Northeantal Technical College * \$744,504 995 \$748 0.22% \$745,157 996 \$748 0.27% \$100 \$100 \$100 \$100 \$100 \$100 \$100 \$10	-								
UW Stevens Polint	S S S S S S S S S S S S S S S S S S S							•	
Northeast	_							·	
Ballin College of Nursing \$112,917								. ,	
Bellin I WGB Fox Valley Fethnical College ' \$11,66,39 81,941 35 \$2,341 0,09% \$1,941 35 \$2,341 0,09% \$1,166,27 1,664 \$697 1,23% \$1,166,22 \$697 1,23% \$1,166,22 \$697 1,23% \$1,166,22 \$697 1,23% \$1,166,22 \$697 1,23% \$1,166,22 \$1,166,24 \$1,166 \$1,166 \$1,166 \$1,166 \$1,166 \$1,166 \$1,166 \$1,166 \$1,166 \$1,166 \$1,166 \$1,166 \$1,166 \$1,166 \$1,166 \$1,166 \$1,166 \$1,166 \$1,166 \$1,166 \$1,166 \$1,166 \$1,166 \$1,166 \$1,166 \$1,166 \$1,166 \$1,166 \$1,166 \$1,166 \$1,166 \$1,166 \$1,166 \$1,166 \$1,166 \$1,166 \$1,166 \$1,166 \$1,166 \$1,166 \$1,166 \$1,166 \$1,166 \$1,166 \$1,166 \$1,166 \$1,166 \$1,166 \$1,166 \$1,166 \$1,166 \$1,166 \$1,166 \$1,166 \$1,166 \$1,166 \$1,166 \$1,166 \$1,166 \$1,166 \$1,166 \$1,166 \$1,166 \$1,166 \$1,166 \$1,166 \$1,166 \$1,166 \$1,166 \$1,166 \$1,166 \$1,166 \$1,166 \$1,166 \$1,166 \$1,166 \$1,166 \$1,166 \$1,166 \$1,166 \$1,166 \$1,166 \$1,166 \$1,166 \$1,166 \$1,166 \$1,166 \$1,166 \$1,166 \$1,166 \$1,166 \$1,166 \$1,166 \$1,166 \$1,166 \$1,166 \$1,166 \$1,166 \$1,166 \$1,166 \$1,166 \$1,166 \$1,166 \$1,166 \$1,166 \$1,166 \$1,166 \$1,166 \$1,166 \$1,166 \$1,166 \$1,166 \$1,166 \$1,166 \$1,166 \$1,166 \$1,166 \$1,166 \$1,166 \$1,166 \$1,166 \$1,166 \$1,166 \$1,166 \$1,166 \$1,166 \$1,166 \$1,166 \$1,166 \$1,166 \$1,166 \$1,166 \$1,166 \$1,166 \$1,166 \$1,166 \$1,166 \$1,166 \$1,166 \$1,166 \$1,166 \$1,166 \$1,166 \$1,166 \$1,166 \$1,166 \$1,166 \$1,166 \$1,166 \$1,166 \$1,166 \$1,166 \$1,166 \$1,166 \$1,166 \$1,166 \$1,166 \$1,166 \$1,166 \$1,166 \$1,166 \$1,166 \$1,166 \$1,166 \$1,166 \$1,166 \$1,166 \$1,166 \$1,166 \$1,166 \$1,166 \$1,166 \$1,166 \$1,166 \$1,166 \$1,166 \$1,166 \$1,166 \$1,166 \$1,166 \$1,166 \$1,166 \$1,166 \$1,166 \$1,166 \$1,166 \$1,166 \$1,166 \$1,166 \$1,166 \$1,166 \$1,166 \$1,166 \$1,166 \$1,166 \$1,166 \$1,166 \$1,166 \$1,166 \$1,166 \$1,166 \$1,166 \$1,166 \$1,166 \$1,166 \$1,166 \$1,166 \$1,166 \$1,166 \$1,166 \$1,166 \$1,166 \$1,166 \$1,166 \$1,166 \$1,166 \$1,166 \$1,166 \$1,166 \$1,166 \$1,166 \$1,166 \$1,166 \$1,166 \$1,166 \$1,166 \$1,166 \$1,166 \$1,166 \$1,166 \$1,166 \$1,166 \$1,166 \$1,166 \$1,166 \$1,166 \$1,166 \$1,166 \$1,166 \$1,166 \$1,166 \$1,166 \$1,166 \$1,166 \$1,166 \$1,166 \$1,166 \$1,166 \$1,166 \$1,166 \$1,166 \$1,166 \$1,166 \$1,166 \$1,166 \$1,166 \$1,166 \$1,166 \$1,166 \$1			-				•		
Fox Valley Technical College									
Lakeland College Lakeland College A\$401.888 3881,93 381 \$2.463 \$0.98% \$893,131 365 \$2.447 \$0.94% Lakeshor Technical College ' \$461.888 316 \$2.585 \$0.90% \$862.820 357 \$2.417 \$0.91% Martins School of Hair Design \$1.100 \$1.100 \$0.00% \$1.538.686 \$2.05 \$729 \$1.62% Martins School of Hair Design \$1.477.426 \$677 \$2.518 \$1.57% \$1.547.866 \$2.105 \$729 \$1.62% Salik Norbard College ' \$1.427.426 \$677 \$2.518 \$1.57% \$1.547.866 \$2.105 \$729 \$1.62% Sliver Lake College \$24.2897 \$124 \$1.957 \$0.27% \$3.02.697 \$11 \$2.311 \$0.32% UW Green Bay \$2.133.526 \$1.279 \$1.688 \$2.34% \$2.191.461 \$1.332 \$1.645 \$2.32% UW Corel Bay \$3.053.022 \$2.330 \$1.697 \$4.34% \$3.065.709 \$2.428 \$1.675 \$4.29% Southwest \$7.452.935 \$5.333 \$1.895 \$1.81% \$7.740.808 \$7.400 \$1.000 UW La Crosse \$2.206.164 \$1.320 \$1.617 \$2.424 \$2.414 \$4.000 \$2.428 \$1.675 \$4.29% UW Patrowlie \$2.261.125 \$1.341 \$1.686 \$2.49% \$3.240.186 \$1.537 \$1.610 \$2.42% UW Fach Law \$3.045.341 \$1.686 \$2.49% \$3.040.818 \$72 \$7.10 \$0.43% UW Fach Law \$3.045.341 \$1.686 \$2.49% \$3.040.818 \$72 \$7.10 \$0.43% UW Fach Law \$3.045.341 \$1.476 \$7.07 \$1.15% \$1.504.104 \$1.477 \$7.07 \$1.10% UW Fach College \$3.05.663 \$1.31 \$2.486 \$0.30% \$3.053.08 \$1.42 \$2.381 \$0.30% Elachshawk Technical College ' \$3.02.663 \$1.118 \$1.680 \$2.49% \$3.104.104 \$1.477 \$7.07 \$1.10% Elachshawk Technical College ' \$3.02.663 \$1.31 \$2.486 \$0.30% \$3.030.80 \$1.2 \$2.381 \$0.30% Elachshawk Technical College ' \$1.24.294 \$1.48 \$0.398 \$1.593.994 \$1.593.994 \$1.593.994 \$1.593.994 \$1.593.994 \$1.593.994 \$1.593.994 \$1.593.994 \$1.593.994 \$1.593.994 \$1.593.994 \$1.593.994 \$1.593.994 \$1.593.994 \$1.593.994 \$1.593.994 \$1.604 \$1.477 \$1.70% \$1.496 \$1.494 \$1.494 \$1.494 \$1.494 \$1.494 \$1.494 \$1.494 \$1.494 \$1.494 \$1.494 \$1.494									
Lakeshor Technical College * 3461,888 654 5706 0.51% \$461,888 654 5708 0.49% Lawrence University \$816,883 316 \$2.585 0.90% \$862,835 397 \$2.417 0.91% Martin's School of Hair Design \$1,100 1 \$1,100 0.001% \$1,100 1 \$1,00 0.001% \$1,100 1 \$1,00 0.001% \$1,100 1.001% \$1,100 0.001% \$1,100 0.001% \$1,100 0.001% \$1,100 0.001% \$1,100 0.001% \$1,100 0.001% \$1,100 0.001% \$1,100 0.001% \$1,100 0.001% \$1,100 0.001% \$1,100 0.001% \$1,100 0.001% \$1,100 0.001% \$1,100 0.001% \$1,100 0.001% \$1,100 0.001% \$1,100 0.001% \$1,100 0.001% \$1,100 0.001% \$1,100 0.001% \$1,100 0.001% \$1,100 0.001% \$1,100 0.001% \$1,100 0.001% \$1,100 0.001% \$1,100 0.001% \$1,100 0.001% \$1,100 0.001% \$1,100 0.001% \$1,100 0.001% \$1,100 0.001% \$1,100 0.001% \$1,100 0.001% \$1,100 0.001% \$1,100 0.001% \$1,100 0.001% \$1,100 0.001% \$1,100 0.001% \$1,100 0.001% \$1,100 0.001% \$1,100 0.001% \$1,100 0.001% \$1,100 0.001% \$1,100 0.001% \$1,100 0.001% \$1,100 0.001% \$1,100 0.001% \$1,100 0.001% \$1,100 0.001% \$1,100 0.001% \$1,100 0.001% \$1,100 0.001% \$1,100 0.001% \$1,100 0.001% \$1,100 0.001% \$1,100 0.001% \$1,100 0.001% \$1,100 0.001% \$1,100 0.001% \$1,100 0.001% \$1,100 0.001% \$1,100 0.001% \$1,100 0.001% \$1,100 0.001% \$1,100 0.001% \$1,100 0.001% \$1,100 0.001% \$1,100 0.001% \$1,100 0.001% \$1,100 0.001% \$1,100 0.001% \$1,100 0.001% \$1,100 0.001% \$1,100 0.001% \$1,100 0.001% \$1,100 0.001% \$1,100 0.001% \$1,100 0.001% \$1,100 0.001% \$1,100 0.001% \$1,100 0.001% \$1,100 0.001% \$1,100 0.001% \$1,100 0.001% \$1,100 0.001% \$1,100 0.001% \$1,100 0.001% \$1,100 0.001% \$1,100 0.001% \$1,100 0.001% \$1,100 0.001% \$1,100 0.001% \$1,100 0.001% \$1,100 0.001% \$1,100 0.001% \$1,100 0.001% \$1,100 0.001% \$1,100 0.001% \$1,100 0.001% \$1,100 0.001% \$1,100 0.001% \$1,100 0.001% \$1,100 0.001% \$1,100 0.001% \$1,100 0.001% \$1,100 0.001% \$1,100 0.001% \$1,100 0.001% \$1,100 0.001% \$1,100 0.001% \$1,100 0.001% \$1,100 0.001% \$1,100 0.001% \$1,100 0.001% \$1,100 0.001% \$1,100 0.001% \$1,100 0.001% \$1,100 0.001% \$1,100 0.001% \$1,100 0.001% \$1,100 0.001% \$1,100 0.001% \$1,100 0.001% \$1,100 0.001% \$1,100 0.001% \$1,100 0.001% \$1,100 0.001% \$1,100	,							•	
Lawrence University	<u> </u>								
Martins School of Hair Design Northeast Wisconsian Technical College ' \$1,427,426 567 \$2,518 1,57% \$1,479,740 615 \$2,406 1,52% Saint Northert College \$1,427,426 567 \$2,518 1,57% \$1,479,740 615 \$2,406 1,52% Saint Northert College \$1,427,426 567 \$2,518 1,57% \$1,479,740 615 \$2,406 1,52% Saint Northert College \$1,427,426 567 \$2,518 1,57% \$1,479,740 615 \$2,406 1,52% UW Green Bay \$2,133,526 1,279 \$1,686 2,24% \$2,191,461 1,332 \$1,645 2,21% UW Cohkosh \$3,953,022 2,330 \$1,697 4,34% \$4,065,709 2,428 \$1,675 4,22% Southwest Wisconsin Technical College ' \$405,681 572 5710 0,43% Southwest Wisconsin Technical College ' \$2,061,644 1,320 \$1,671 2,42% \$2,414,286 1,511 \$1,586 2,55% UW La Crosse \$2,206,164 1,320 \$1,671 2,42% \$2,414,286 1,511 \$1,586 2,45% Viletho University \$1,536,224 674 \$2,279 1,69% \$1,555,912 692 \$2,248 1,64% Viletho University \$1,536,224 674 \$2,279 1,69% \$1,555,912 692 \$2,248 1,64% Viletho University \$1,536,224 674 \$2,279 1,69% \$1,555,912 692 \$2,248 1,64% Viletho University \$1,536,224 674 \$2,279 1,69% \$1,505,912 692 \$2,248 1,64% Vilethorical College ' \$1,034,51 1,476 \$7,077 1,10% \$1,044,104 1,477 \$7,077 1,10% Vilethorical College ' \$1,034,51 1,476 \$7,248 0,36% \$3,038 142 \$2,281 \$1,383 18,72% Vilethorical College ' \$1,245,55,504 1,140 \$1,425 17,51% \$1,519,404 0,476 \$2,239 1,69% Vilethorical College ' \$1,224,04 514 \$2,239 1,69% \$1,500,008 4,245 \$1,500,008 4,245 \$1,500,008 4,245 \$1,500,008 4,245 \$1,500,008 4,245 \$1,500,008 4,245 \$1,500,008 4,245 \$1,500,008 4,245 \$1,500,008 4,245 \$1,500,008 4,245 \$1,500,008 4,245 \$1,500,008 4,245 \$1,500,008 4,245 \$1,500,008 4,245 \$1,500,008 4,245 \$1,500,008 4,245 \$1,500,008 4,245 \$1,500,008 4,245 \$1,500,008 4,245 \$1,500,008 4,245	•							•	
Northeast Wisconsin Technical College	•								
Saint Norbert College SIAZ, 425 Sort Marchard College SIAZ, 426 Sort Marchard College SIAZ, 427 SIAS, 527 Sort Marchard College SIAZ, 427 Sort Marchard College SIAZ, 427 Sort Marchard College SIAZ, 428 SIAS, 428 SIAS	ğ								
Save Lake College								•	
UW Gehkosh	<u> </u>					. , ,			
Suthwest S7,852,925 S3,383 S1,885 S8,1987 S4,24% S4,065,709 2,428 S1,675 4,22% Southwest S7,652,935 S3,383 S1,385 S8,19% S7,700,859 S6,649 S1,370 S1,770 S0,45% S405,881 S72 S7,10 O,45% S4,05% S4	<u> </u>								
Southwest Wisconsin Technical College * \$405,881 572 \$710 0,45% \$405,881 572 \$710 0,45% \$405,881 572 \$710 0,45% \$405,881 572 \$710 0,45% \$405,881 572 \$710 0,45% \$405,881 572 \$710 0,45% \$405,881 572 \$710 0,45% \$405,881 572 \$710 0,45% \$405,881 572 \$710 0,45% \$405,881 572 \$710 0,45% \$405,881 572 \$710 0,45% \$405,881 572 \$710 0,45% \$405,881 572 \$710 0,45% \$405,881 572 \$710 0,45% \$405,881 572 \$710 0,45% \$405,881 572 \$710 0,45% \$405,881 572 \$710 0,45% \$405,881 572 \$710 0,45% \$405,881 572 \$710 0,45% \$405,881 572 \$710 0,45% \$405,881 572 \$710 0,45% \$405,881 572 \$710 0,45% \$405,881 572 \$710 0,45% \$405,881 572 \$710 0,45% \$405,881 572 \$710 0,45% \$405,881 572 \$710 0,45% \$405,881 572 \$710 0,45% \$405,881 572 \$710 0,45% \$405,881 572 \$710 0,45% \$405,881 572 \$710 0,45% \$405,881 572 \$710 0,45% \$405,881 572 \$710 0,45% \$405,881 572 \$710 0,45% \$405,881 572 \$710 0,45% \$405,881 572 \$710 0,45% \$405,881 572 \$710 0,45% \$405,881 572 \$710 0,45% \$405,881 572 \$710 0,45% \$405,881 572 \$710 0,45% \$405,881 572 \$710 0,45% \$405,881 572 \$710 0,45% \$405,881 572 \$710 0,45% \$405,881 572 \$710 0,45% \$405,881 572 \$710 0,45% \$405,881 572 \$710 0,45% \$405,881 572 \$710 0,45% \$405,881 572 \$710 0,45% \$405,881 572 \$710 0,45% \$405,881 572 \$710 0,45% \$405,881 572 \$710 0,45% \$405,881 572 \$710 0,45% \$405,881 572 \$710 0,45% \$405,881 572 \$710 0,45% \$405,881 572 \$710 0,45% \$405,881 572 \$710 0,45% \$405,881 572 \$710 0,45% \$405,881 572 \$710 0,45% \$405,881 572 \$710 0,45% \$405,881 572 \$710 0,45% \$405,881 572 \$710 0,45% \$405,881 572 \$710 0,45% \$405,881 572 \$710 0,45% \$405,881 572 \$710 0,45% \$405,881 572 \$710 0,45% \$405,881 572 \$710 0,45% \$405,881 572 \$710 0,45% \$405,881 572 \$710 0,45% \$405,881 572 \$710 0,45% \$405,881 572 \$710 0,45% \$405,881 572 \$710 0,45% \$405,881 572 \$710 0,45% \$405,881 572 \$710 0,45% \$405,881 572 \$710 0,45% \$405,881 572 \$710 0,45% \$405,881 572 \$710 0,45% \$405,881 572 \$710 0,45% \$405,881 572 \$710 0,45% \$405,881 572 \$710 0,45% \$405,881 572 \$710 0,45% \$405,881 572 \$710 0,45% \$405,881 572 \$710 0,45% \$405,881 572 \$710 0,45% \$405,881 572 \$710 0,45% \$405,881 572 \$	•								
Southwest Wisconsin Technical College * \$4,06,881 572 \$710 0.43% \$405,881 572 \$710 0.43% \$405,881 572 \$710 0.43% \$405,881 572 \$710 0.43% \$405,881 572 \$710 0.43% \$10 41 50 50 50 50 50 50 50 50 50 50 50 50 50									
UW La Crosse UP Plateuville	Southwest Wisconsin Technical College *		-				•		
UW Plattoville	•							·	
Vietbo University									
Southeasta	Viterbo University	\$1,536,224	674		1.69%	\$1,555,912	692	\$2,248	1.64%
Beloit College \$325,663 131 \$2,486 0.36% \$389,038 142 \$2,381 0.36% Blackhawk Technical College \$1,076 916 \$754 0.76% \$691,076 916 \$754 0.76% \$691,076 916 \$754 0.73% Balckhawk Technical College \$1,224,094 514 \$2,382 1.34% \$1,243,844 529 \$2,351 1.31% Madison Area Technical College \$1,0387 70 \$1,448 0.11% \$11,094 79 \$1,404 0.12% Marian College \$10,1387 70 \$1,448 0.11% \$11,094 79 \$1,404 0.12% Marian College \$10,1387 70 \$1,448 0.11% \$11,094 79 \$1,404 0.12% Marian College \$732,954 1,038 \$706 0.81% \$1,784,260 766 \$2,329 1.88% Moraine Park Technical College *\$939,029 376 \$2,641 1,09% \$10,2279 402 \$2,543 1.08% Rypon College \$939,029 376 \$2,641 1,09% \$1,022,279 402 \$2,543 1.08% UW Madison \$5,083,754 2,994 \$1,698 5.58% \$6,716,016 4,494 \$1,494 7.09% UW Whitewater \$33,11,452 1,914 \$1,730 3.64% \$3,396,641 1,983 \$1,713 3.59% Cardinal Stritch University \$800,747 370 \$2,264 2.49% \$2,284,88 1,143 \$2,011 2.43% Cardinal Stritch University \$800,747 370 \$2,164 0.88% \$80,247 374 \$2,153 0.85% Cardinal Stritch University Wisconsin \$1,386,323 \$629 \$2,204 1.68% \$3,531,933 \$2,248 \$0.97% Gateway Technical College *\$4,665,778 \$4,665,778 \$4,665,778 \$4,665,778 \$4,665,778 \$4,665,778 \$4,665,778 \$4,665,778 \$4,665,778 \$4,665,778 \$4,665,778 \$4,665,778 \$4,665,778 \$4,665,778 \$4,665,778 \$4,665,778 \$4,665,778 \$4,665,778 \$4,665,778 \$4,665,778 \$4,665,778 \$4,665,778 \$4,665,778 \$4,665,778 \$4,665,778 \$4,665,778 \$4,665,778 \$4,665,778 \$4,665,778 \$4,665,778 \$4,665,778 \$4,665,778 \$4,665,778 \$4,665,778 \$4,665,778 \$4,665,778 \$4,665,778 \$4,665,778 \$4,665,778 \$4,665,778 \$4,665,778 \$4,665,778 \$4,665,778 \$4,665,778 \$4,665,778 \$4,665,778 \$4,665,778 \$4,665,778 \$4,665,778 \$4,665,778 \$4,665,778 \$4,665,778 \$4,665,778 \$4,665,778 \$4,665,778 \$4,665,778 \$4,665,778 \$4,665,778 \$4,665,778 \$4,665,778 \$4,665,778 \$4,665,778 \$4,665,778 \$4,665,778 \$4,665,778 \$4,665,778 \$4,665,778 \$4,665,778 \$4,665,778 \$4,665,778 \$4,665,778 \$4,665,778 \$4,665,778 \$4,665,778 \$4,665,778 \$4,665,778 \$4,665,778 \$4,665,778 \$4,665,778 \$4,665,778 \$4,665,778 \$4,665,778 \$4,665,778 \$4,665,778 \$4,665,778 \$4,665,7	Western Technical College *	\$1,043,541	1,476	\$707	1.15%	\$1,044,104	1,477	\$707	1.10%
Blackhawk Technical College	Southcentral	\$15,935,504	11,180	\$1,425	17.51%	\$17,730,079	12,818	\$1,383	18.72%
Edgewood College	Beloit College	\$325,663	131	\$2,486	0.36%	\$338,038	142	\$2,381	0.36%
Madison Area Technical College * \$1,690,084 2,465 \$686 1.86% \$1,694,022 2,469 \$686 1.79% Maranatha Baptist Bible College \$101,387 70 \$1,448 0.11% \$110,949 79 \$1,404 0.12% Marian College \$1,782,011 762 \$2,339 1.99% \$1,784,260 766 \$2,329 1.88% Moraine Park Technical College * \$933,029 376 \$2,641 1.09% \$1,022,279 402 \$2,543 1.08% UW Madison \$5,083,754 2,994 \$1,698 \$5,58% \$6,716,016 4.494 \$1,494 7.09% UW Wittewater \$3,311,452 1,914 \$1,730 3.64% \$3,396,641 1,983 \$1,713 3.571% Alverno College \$2,269,800 1,127 \$2,014 2.49% \$2,288,488 1,143 \$2,011 2.43% Alverno College \$2,015,120 858 \$2,349 2.21% \$2,042,683 884 \$2,151 0.85% Carrilla College	Blackhawk Technical College *	\$691,076	916	\$754	0.76%	\$691,076	916	\$754	0.73%
Maranatha Baptist Bible College \$11,387 70 \$1,448 0.11% \$11,049 79 \$1,404 0.12% Marian College \$1,782,011 762 \$2,339 1.96% \$1,784,260 766 \$2,329 1.88% Moraine Park Technical College* \$93,029 376 \$2,641 1.09% \$1,022,279 402 \$2,543 1.08% UW Madison \$5,083,754 2.994 \$1,698 5.58% \$6,716,016 4,494 \$1,494 7.09% UW Whitewater \$3,311,452 1,914 \$1,730 3.64% \$3,395,641 1,983 \$1,713 3.59% Southeast \$32,966,037 22,240 \$1,482 36,229 \$33,819,338 22,835 \$1,481 35,714 Alverno College \$2,269,800 1,127 \$2,014 0.88% \$805,247 374 \$2,153 0.85% Carrioll College \$2,015,120 858 \$2,349 2.21% \$2,046,633 884 \$2,311 2.16% Carriol College \$2,015,120 </td <td>Edgewood College</td> <td>\$1,224,094</td> <td>514</td> <td>\$2,382</td> <td>1.34%</td> <td>\$1,243,844</td> <td>529</td> <td>\$2,351</td> <td>1.31%</td>	Edgewood College	\$1,224,094	514	\$2,382	1.34%	\$1,243,844	529	\$2,351	1.31%
Marian College \$1,782,011 762 \$2,339 1,96% \$1,784,260 766 \$2,329 1,88% Moraine Park Technical College* \$732,954 1,038 \$706 0.81% \$732,954 1,038 \$706 0.77% Ripon College \$993,029 376 \$2,641 1.09% \$1,022,279 402 \$2,543 1.08% UW Madison \$5,083,754 2,994 \$1,688 5.58% \$6,716,016 4,494 \$1,492 7.09% UW Whitewater \$3,311,452 1,914 \$1,773 3.64% \$33,396,641 1,983 \$1,713 3.59% Southeast \$32,966,937 22,244 \$1,482 36,22% \$33,819,338 22,835 \$1,481 35,71% Alverno College \$2,056,800 1,127 \$2,014 2.49% \$2,298,488 1,143 \$2,011 2.43% Carridl College \$2,015,120 858 \$2,349 2.21% \$2,042,683 884 \$2,311 2.16 2.00 \$2,042,683 884 \$2,	Madison Area Technical College *	\$1,690,084	2,465	\$686	1.86%	\$1,694,022	2,469	\$686	1.79%
Moraine Park Technical College	Maranatha Baptist Bible College	\$101,387	70	\$1,448	0.11%	\$110,949	79	\$1,404	0.12%
Ripon College	Marian College	\$1,782,011	762	\$2,339	1.96%	\$1,784,260	766	\$2,329	1.88%
UW Madison \$5,083,754 2,994 \$1,698 5.58% \$6,716,016 4,494 \$1,494 7.09% UW Whitewater \$3,311,452 1,914 \$1,730 3.64% \$3,396,641 1,983 \$1,713 3.59% Southeast \$2,296,800 1,127 \$2,014 2.49% \$2,298,488 1,143 \$2,011 2.43% Cardinal Stritch University \$800,747 370 \$2,164 0.88% \$805,247 374 \$2,153 0.85% Carroll College \$2,015,120 858 \$2,349 2.21% \$2,042,683 884 \$2,311 2.16% Carthage College \$897,505 371 \$2,419 0.99% \$920,588 392 \$2,348 0.97% Concordia University Wisconsin \$1,386,323 629 \$2,240 1.52% \$1,406,572 648 \$2,171 1.49% Gateway Technical College * \$1,534,945 2,152 \$713 1.69% \$1,537,195 2,154 \$714 1.62% Milwaukee Area Technical College *	Moraine Park Technical College *	\$732,954	1,038	\$706	0.81%	\$732,954	1,038	\$706	0.77%
UW Whitewater \$3,311,452 1,914 \$1,730 3.64% \$3,396,641 1,983 \$1,713 3.59% Southeast \$32,966,037 22,240 \$1,462 36,22% \$33,819,338 22,835 \$1,461 35,71% Alverno College \$2,269,800 1,127 \$2,014 2.49% \$2,298,488 1,143 \$2,011 2.43% Cardinal Stritch University \$800,747 370 \$2,164 0.88% \$805,247 374 \$2,153 0.85% Carroll College \$2,015,120 858 \$2,349 2.21% \$2,042,683 884 \$2,311 2.16% Carring College \$897,505 371 \$2,419 0.99% \$920,558 392 \$2,348 0.97% Carring College \$897,505 371 \$2,419 0.99% \$920,558 392 \$2,348 0.97% Gateway Technical College * \$1,386,323 629 \$2,204 1.52% \$1,406,572 648 \$2,111 1.49% Marquette University \$3,531,248<	Ripon College	\$993,029	376	\$2,641	1.09%	\$1,022,279	402	\$2,543	1.08%
Southeast \$32,966,037 \$22,240 \$1,482 \$36,22% \$33,819,338 \$22,835 \$1,481 \$35,71% \$1,481 \$1,482 \$1,482 \$2,935 \$1,481 \$35,71% \$1,481 \$1,482 \$1,482 \$1,483 \$1,483 \$1,481 \$1,481 \$1,481 \$1,481 \$1,481 \$1,481 \$1,481 \$1,481 \$1,481 \$1,481 \$1,481 \$1,481 \$1,481 \$1,481 \$1,481 \$1,481 \$1,481 \$1,481 \$1,481 \$1,481 \$1,481 \$1,481 \$1,481 \$1,481 \$1,481 \$1,481 \$1,481 \$1,481 \$1,481 \$1,481 \$1,481 \$1,481 \$1,481 \$1,481 \$1,481 \$1,481 \$1,481 \$1,481 \$1,481 \$1,481 \$1,481 \$1,481 \$1,481 \$1,481 \$1,481 \$1,481 \$1,481 \$1,481 \$1,481 \$1,481 \$1,481 \$1,481 \$1,481 \$1,481 \$1,481 \$1,481 \$1,481 \$1,481 \$1,481 \$1,481 \$1,481 \$1,481 \$1,481 \$1,481 \$1,481 \$1,481 \$1,481 \$1,481 \$1,481 \$1,481 \$1,481 \$1,481 \$1,481 \$1,481 \$1,481 \$1,481 \$1,481 \$1,481 \$1,481 \$1,481 \$1,481 \$1,481 \$1,481 \$1,481 \$1,481 \$1,481 \$1,481 \$1,481 \$1,481 \$1,481 \$1,481 \$1,481 \$1,481 \$1,481 \$1,481 \$1,481 \$1,481 \$1,481 \$1,481 \$1,481 \$1,481 \$1,481 \$1,481 \$1,481 \$1,481 \$1,481 \$1,481 \$1,481 \$1,481 \$1,481 \$1,481 \$1,481 \$1,481 \$1,481 \$1,481 \$1,481 \$1,481 \$1,481 \$1,481 \$1,481 \$1,481 \$1,481 \$1,481 \$1,481 \$1,481 \$1,481 \$1,481 \$1,481 \$1,481 \$1,481 \$1,481 \$1,481 \$1,481 \$1,481 \$1,481 \$1,481 \$1,481 \$1,481 \$1,481 \$1,481 \$1,481 \$1,481 \$1,481 \$1,481 \$1,481 \$1,481 \$1,481 \$1,481 \$1,481 \$1,481 \$1,481 \$1,481 \$1,481 \$1,481 \$1,481 \$1,481 \$1,481 \$1,481 \$1,481 \$1,481 \$1,481 \$1,481 \$1,481 \$1,481 \$1,481 \$1,481 \$1,481 \$1,481 \$1,481 \$1,481 \$1,481 \$1,481 \$1,481 \$1,481 \$1,481 \$1,481 \$1,481 \$1,481 \$1,481 \$1,481 \$1,481 \$1,481 \$1,481 \$1,481 \$1,481 \$1,481 \$1,481 \$1,481 \$1,481 \$1,481 \$1,481 \$1,481 \$1,481 \$1,481 \$1,481 \$1,481 \$1,481 \$1,481 \$1,481 \$1,481 \$1,481 \$1,481 \$1,481 \$1,481 \$1,481 \$			2,994	\$1,698	5.58%	\$6,716,016	4,494	\$1,494	7.09%
Alverno College \$2,269,800 1,127 \$2,014 2.49% \$2,298,488 1,143 \$2,011 2.43% Cardinal Stritch University \$800,747 370 \$2,164 0.88% \$805,247 374 \$2,153 0.85% Cardinal Stritch University \$2,015,120 858 \$2,349 2.21% \$2,042,683 884 \$2,311 2.16% Cardhage College \$897,505 371 \$2,419 0.99% \$920,568 392 \$2,348 0.97% Concordia University Wisconsin \$1,386,323 629 \$2,204 1.52% \$1,406,572 648 \$2,171 1.49% Gateway Technical College * \$1,534,945 2,152 \$713 1.69% \$1,537,195 2,154 \$714 1.62% Marquette University \$3,531,248 1,416 \$2,494 3.88% \$3,729,812 1,596 \$2,337 3.94% Milwaukee Area Technical College * \$4,865,778 6,449 \$755 5.35% \$4,882,093 6,666 \$755 5.16% Milwaukee Area Technical College * \$1,483,693 605 \$2,452 1.63% \$1,514,068 632 \$2,396 1.60% Milwaukee Teacher Education Center \$0 0 0 0 0.00% \$212,925 79 \$2,695 0.22% Milwaukee Teacher Education Center \$0 0 0 0 0.00% \$212,925 79 \$2,695 0.22% Milwaukee \$8,758,262 4,996 \$1,753 9.62% \$8,983,381 5,145 \$1,746 9.49% UW Parkside \$2,598,664 1,454 \$1,787 2.85% \$2,623,601 1,474 \$1,780 2.77% Waukesha County Technical College * \$610,483 241 \$2,533 0.67% \$630,985 260 \$2,427 0.67% UW Colleges (statewide, not divided by campus) \$4,743,717 2,753 \$1,723 5.21% \$4,762,279 2,771 \$1,719 5.03% Couchester Institute of Technology, Rochester, NY \$8,910 5 \$1,782 0.01% \$8,910 5 \$1,782 0.01% \$8,910 5 \$1,782 0.01% \$8,910 5 \$1,782 0.01% \$8,910 5 \$1,782 0.01%	UW Whitewater	\$3,311,452	1,914	\$1,730	3.64%	\$3,396,641	1,983	\$1,713	3.59%
Cardinal Stritch University \$800,747 370 \$2,164 0.88% \$805,247 374 \$2,153 0.85% Carroll College \$2,015,120 858 \$2,349 2.21% \$2,042,683 884 \$2,311 2.16% Carthage College \$897,505 371 \$2,419 0.99% \$920,568 392 \$2,348 0.97% Concordia University Wisconsin \$1,386,323 629 \$2,204 1.52% \$1,406,572 648 \$2,171 1.49% Gateway Technical College * \$1,534,945 2,152 \$713 1.69% \$1,537,195 2,154 \$714 1.62% Marquette University \$3,531,248 1,416 \$2,494 3.88% \$3,729,812 1,596 \$2,337 3.94% Milwaukee Area Technical College * \$4,865,778 6,449 \$755 5.35% \$4,882,093 6,466 \$755 5.16% Milwaukee Institute of Art and Design \$525,696 215 \$2,445 0.58% \$52,9071 218 \$2,427 0.56%		\$32,966,037			36.22%		22,835		
Carroll College \$2,015,120 858 \$2,349 2.21% \$2,042,683 884 \$2,311 2.16% Carthage College \$897,505 371 \$2,419 0.99% \$920,568 392 \$2,348 0.97% Concordia University Wisconsin \$1,386,323 629 \$2,204 1.52% \$1,406,572 648 \$2,171 1.49% Gateway Technical College * \$1,534,945 2,152 \$713 1.69% \$1,537,195 2,154 \$714 1.62% Marquette University \$3,531,248 1,416 \$2,494 3.88% \$3,729,812 1,596 \$2,337 3.94% Milwaukee Area Technical College * \$4,865,778 6,449 \$755 5.35% \$4,882,093 6,466 \$755 5.16% Milwaukee Institute of Art and Design \$525,696 215 \$2,452 0.58% \$529,071 218 \$2,427 0.56% Milwaukee School of Engineering \$1,483,693 605 \$2,452 1.63% \$1,140,68 632 \$2,396 1.60% <tr< td=""><td>Alverno College</td><td>\$2,269,800</td><td>1,127</td><td></td><td>2.49%</td><td>\$2,298,488</td><td>1,143</td><td></td><td></td></tr<>	Alverno College	\$2,269,800	1,127		2.49%	\$2,298,488	1,143		
Carthage College \$897,505 371 \$2,419 0.99% \$920,568 392 \$2,348 0.97% Concordia University Wisconsin \$1,386,323 629 \$2,204 1.52% \$1,406,572 648 \$2,171 1.49% Gateway Technical College * \$1,534,945 2,152 \$713 1.69% \$1,537,195 2,154 \$714 1.62% Marquette University \$3,531,248 1,416 \$2,494 3.88% \$3,729,812 1,596 \$2,337 3.94% Milwaukee Area Technical College * \$4,865,778 6,449 \$755 5.35% \$4,882,093 6,466 \$755 5.16% Milwaukee Institute of Art and Design \$525,696 215 \$2,445 0.58% \$529,071 218 \$2,427 0.56% Milwaukee School of Engineering \$1,483,693 605 \$2,452 1.63% \$1,514,068 632 \$2,396 1.60% Milwaukee Teacher Education Center \$0 0 \$0 0.00% \$212,925 79 \$2,695 0.22%	Cardinal Stritch University	\$800,747	370		0.88%	\$805,247	374		0.85%
Concordia University Wisconsin \$1,386,323 629 \$2,204 1.52% \$1,406,572 648 \$2,171 1.49% Gateway Technical College * \$1,534,945 2,152 \$713 1.69% \$1,537,195 2,154 \$714 1.62% Marquette University \$3,531,248 1,416 \$2,494 3.88% \$3,729,812 1,596 \$2,337 3.94% Milwaukee Area Technical College * \$4,865,778 6,449 \$755 5.35% \$4,882,093 6,466 \$755 5.16% Milwaukee Institute of Art and Design \$525,696 215 \$2,445 0.58% \$529,071 218 \$2,427 0.56% Milwaukee School of Engineering \$1,483,693 605 \$2,452 1.63% \$1,514,068 632 \$2,396 1.60% Milwaukee Teacher Education Center \$0 0 \$0 0.00% \$212,925 79 \$2,695 0.22% Mount Mary College \$1,117,374 528 \$2,116 1.23% \$1,128,312 537 \$2,101 1.19% <td><u> </u></td> <td></td> <td></td> <td></td> <td></td> <td></td> <td></td> <td></td> <td></td>	<u> </u>								
Gateway Technical College * \$1,534,945 2,152 \$713 1.69% \$1,537,195 2,154 \$714 1.62% Marquette University \$3,531,248 1,416 \$2,494 3.88% \$3,729,812 1,596 \$2,337 3.94% Milwaukee Area Technical College * \$4,865,778 6,449 \$755 5.35% \$4,882,093 6,466 \$755 5.16% Milwaukee Institute of Art and Design \$525,696 215 \$2,445 0.58% \$529,071 218 \$2,427 0.56% Milwaukee School of Engineering \$1,483,693 605 \$2,452 1.63% \$1,514,068 632 \$2,396 1.60% Milwaukee Teacher Education Center \$0 0 \$0 0.00% \$212,925 79 \$2,695 0.22% Mount Mary College \$1,117,374 528 \$2,116 1.23% \$1,128,312 537 \$2,101 1.19% UW Milwaukee \$8,758,262 4,996 \$1,753 9.62% \$8,983,381 5,145 \$1,746 9.49%									
Marquette University \$3,531,248 1,416 \$2,494 3.88% \$3,729,812 1,596 \$2,337 3.94% Milwaukee Area Technical College * \$4,865,778 6,449 \$755 5.35% \$4,882,093 6,466 \$755 5.16% Milwaukee Institute of Art and Design \$525,696 215 \$2,445 0.58% \$529,071 218 \$2,427 0.56% Milwaukee School of Engineering \$1,483,693 605 \$2,452 1.63% \$1,514,068 632 \$2,396 1.60% Milwaukee Teacher Education Center \$0 0 \$0 0.00% \$212,925 79 \$2,695 0.22% Mount Mary College \$1,117,374 528 \$2,116 1.23% \$1,128,312 537 \$2,101 1.19% UW Parkside \$8,758,262 4,996 \$1,753 9.62% \$8,983,381 5,145 \$1,746 9.49% UW Parkside \$2,598,664 1,454 \$1,787 2.85% \$2,623,601 1,474 \$1,780 2.77% Wisc									
Milwaukee Area Technical College * \$4,865,778 6,449 \$755 5.35% \$4,882,093 6,466 \$755 5.16% Milwaukee Institute of Art and Design \$525,696 215 \$2,445 0.58% \$529,071 218 \$2,427 0.56% Milwaukee School of Engineering \$1,483,693 605 \$2,452 1.63% \$1,514,068 632 \$2,396 1.60% Milwaukee Teacher Education Center \$0 0 \$0 0.00% \$212,925 79 \$2,695 0.22% Mount Mary College \$1,117,374 528 \$2,116 1.23% \$1,128,312 537 \$2,101 1.19% UW Milwaukee \$8,758,262 4,996 \$1,753 9.62% \$8,983,381 5,145 \$1,746 9.49% UW Parkside \$2,598,664 1,454 \$1,787 2.85% \$2,623,601 1,474 \$1,780 2.77% Waukesha County Technical College * \$570,399 829 \$688 0.63% \$574,337 833 \$689 0.61%	,								
Milwaukee Institute of Art and Design \$525,696 215 \$2,445 0.58% \$529,071 218 \$2,427 0.56% Milwaukee School of Engineering \$1,483,693 605 \$2,452 1.63% \$1,514,068 632 \$2,396 1.60% Milwaukee Teacher Education Center \$0 0 \$0 0.00% \$212,925 79 \$2,695 0.22% Mount Mary College \$1,117,374 528 \$2,116 1.23% \$1,128,312 537 \$2,101 1.19% UW Milwaukee \$8,758,262 4,996 \$1,753 9.62% \$8,983,381 5,145 \$1,746 9.49% UW Parkside \$2,598,664 1,454 \$1,787 2.85% \$2,623,601 1,474 \$1,780 2.77% Waukesha County Technical College * \$570,399 829 \$688 0.63% \$574,337 833 \$689 0.61% Wisconsin Lutheran College \$610,483 241 \$2,533 0.67% \$630,985 260 \$2,427 0.67% UW Colleges	·								
Milwaukee School of Engineering \$1,483,693 605 \$2,452 1.63% \$1,514,068 632 \$2,396 1.60% Milwaukee Teacher Education Center \$0 0 \$0 0.00% \$212,925 79 \$2,695 0.22% Mount Mary College \$1,117,374 528 \$2,116 1.23% \$1,128,312 537 \$2,101 1.19% UW Milwaukee \$8,758,262 4,996 \$1,753 9.62% \$8,983,381 5,145 \$1,746 9.49% UW Parkside \$2,598,664 1,454 \$1,787 2.85% \$2,623,601 1,474 \$1,780 2.77% Waukesha County Technical College * \$570,399 829 \$688 0.63% \$574,337 833 \$689 0.61% Wisconsin Lutheran College \$610,483 241 \$2,533 0.67% \$630,985 260 \$2,427 0.67% UW Colleges (statewide, not divided by campus) \$4,743,717 2,753 \$1,723 5.21% \$4,762,279 2,771 \$1,719 5.03%	-	. , ,							
Milwaukee Teacher Education Center \$0 0 \$0 0.00% \$212,925 79 \$2,695 0.22% Mount Mary College \$1,117,374 528 \$2,116 1.23% \$1,128,312 537 \$2,101 1.19% UW Milwaukee \$8,758,262 4,996 \$1,753 9.62% \$8,983,381 5,145 \$1,746 9.49% UW Parkside \$2,598,664 1,454 \$1,787 2.85% \$2,623,601 1,474 \$1,780 2.77% Waukesha County Technical College * \$570,399 829 \$688 0.63% \$574,337 833 \$689 0.61% Wisconsin Lutheran College \$610,483 241 \$2,533 0.67% \$630,985 260 \$2,427 0.67% UW Colleges (statewide, not divided by campus) \$4,743,717 2,753 \$1,723 5.21% \$4,762,279 2,771 \$1,719 5.03% Out-of-State (Handicapped Grant or TVI Loan only) \$8,910 5 \$1,782 0.01% \$33,910 9 \$3,768 0.04%	9								
Mount Mary College \$1,117,374 528 \$2,116 1.23% \$1,128,312 537 \$2,101 1.19% UW Milwaukee \$8,758,262 4,996 \$1,753 9.62% \$8,983,381 5,145 \$1,746 9.49% UW Parkside \$2,598,664 1,454 \$1,787 2.85% \$2,623,601 1,474 \$1,780 2.77% Waukesha County Technical College * \$570,399 829 \$688 0.63% \$574,337 833 \$689 0.61% Wisconsin Lutheran College \$610,483 241 \$2,533 0.67% \$630,985 260 \$2,427 0.67% UW Colleges (statewide, not divided by campus) \$4,743,717 2,753 \$1,723 5.21% \$4,762,279 2,771 \$1,719 5.03% Out-of-State (Handicapped Grant or TVI Loan only) \$8,910 5 \$1,782 0.01% \$33,910 9 \$3,768 0.04% Northern Illinois University, DeKalb, IL \$0 0 \$0 0.00% \$25,000 4 \$6,250 0.03% <									
UW Milwaukee \$8,758,262 4,996 \$1,753 9.62% \$8,983,381 5,145 \$1,746 9.49% UW Parkside \$2,598,664 1,454 \$1,787 2.85% \$2,623,601 1,474 \$1,780 2.77% Waukesha County Technical College * \$570,399 829 \$688 0.63% \$574,337 833 \$689 0.61% Wisconsin Lutheran College \$610,483 241 \$2,533 0.67% \$630,985 260 \$2,427 0.67% UW Colleges (statewide, not divided by campus) \$4,743,717 2,753 \$1,723 5.21% \$4,762,279 2,771 \$1,719 5.03% Out-of-State (Handicapped Grant or TVI Loan only) \$8,910 5 \$1,782 0.01% \$33,910 9 \$3,768 0.04% Northern Illinois University, DeKalb, IL \$0 0 \$0 0.00% \$25,000 4 \$6,250 0.03% Rochester Institute of Technology, Rochester, NY \$8,910 5 \$1,782 0.01% \$8,910 5 \$1,782 0.01% <td></td> <td></td> <td></td> <td></td> <td></td> <td></td> <td></td> <td></td> <td></td>									
UW Parkside \$2,598,664 1,454 \$1,787 2.85% \$2,623,601 1,474 \$1,780 2.77% Waukesha County Technical College * \$570,399 829 \$688 0.63% \$574,337 833 \$689 0.61% Wisconsin Lutheran College \$610,483 241 \$2,533 0.67% \$630,985 260 \$2,427 0.67% UW Colleges (statewide, not divided by campus) \$4,743,717 2,753 \$1,723 5.21% \$4,762,279 2,771 \$1,719 5.03% Out-of-State (Handicapped Grant or TVI Loan only) \$8,910 5 \$1,782 0.01% \$33,910 9 \$3,768 0.04% Northern Illinois University, DeKalb, IL \$0 0 \$0 0.00% \$25,000 4 \$6,250 0.03% Rochester Institute of Technology, Rochester, NY \$8,910 5 \$1,782 0.01% \$8,910 5 \$1,782 0.01% TOTAL \$91,028,073 64,771 \$1,405 100.00% \$94,703,709 67,877 \$1,395 100.00%	, ,								
Waukesha County Technical College * \$570,399 829 \$688 0.63% \$574,337 833 \$689 0.61% Wisconsin Lutheran College \$610,483 241 \$2,533 0.67% \$630,985 260 \$2,427 0.67% UW Colleges (statewide, not divided by campus) \$4,743,717 2,753 \$1,723 5.21% \$4,762,279 2,771 \$1,719 5.03% Out-of-State (Handicapped Grant or TVI Loan only) \$8,910 5 \$1,782 0.01% \$33,910 9 \$3,768 0.04% Northern Illinois University, DeKalb, IL \$0 0 \$0 0.00% \$25,000 4 \$6,250 0.03% Rochester Institute of Technology, Rochester, NY \$8,910 5 \$1,782 0.01% \$8,910 5 \$1,782 0.01% TOTAL \$91,028,073 64,771 \$1,405 100.00% \$94,703,709 67,877 \$1,395 100.00%									
Wisconsin Lutheran College \$610,483 241 \$2,533 0.67% \$630,985 260 \$2,427 0.67% UW Colleges (statewide, not divided by campus) \$4,743,717 2,753 \$1,723 5.21% \$4,762,279 2,771 \$1,719 5.03% Out-of-State (Handicapped Grant or TVI Loan only) \$8,910 5 \$1,782 0.01% \$33,910 9 \$3,768 0.04% Northern Illinois University, DeKalb, IL \$0 0 \$0 0.00% \$25,000 4 \$6,250 0.03% Rochester Institute of Technology, Rochester, NY \$8,910 5 \$1,782 0.01% \$8,910 5 \$1,782 TOTAL \$91,028,073 64,771 \$1,405 100.00% \$94,703,709 67,877 \$1,395 100.00%									
UW Colleges (statewide, not divided by campus) \$4,743,717 2,753 \$1,723 5.21% \$4,762,279 2,771 \$1,719 5.03% Out-of-State (Handicapped Grant or TVI Loan only) \$8,910 5 \$1,782 0.01% \$33,910 9 \$3,768 0.04% Northern Illinois University, DeKalb, IL \$0 0 \$0 0.00% \$25,000 4 \$6,250 0.03% Rochester Institute of Technology, Rochester, NY \$8,910 5 \$1,782 0.01% \$8,910 5 \$1,782 0.01% TOTAL \$91,028,073 64,771 \$1,405 100.00% \$94,703,709 67,877 \$1,395 100.00%	,								
Out-of-State (Handicapped Grant or TVI Loan only) \$8,910 5 \$1,782 0.01% \$33,910 9 \$3,768 0.04% Northern Illinois University, DeKalb, IL \$0 0 \$0 0.00% \$25,000 4 \$6,250 0.03% Rochester Institute of Technology, Rochester, NY \$8,910 5 \$1,782 0.01% \$8,910 5 \$1,782 0.01% TOTAL \$91,028,073 64,771 \$1,405 100.00% \$94,703,709 67,877 \$1,395 100.00%									
Northern Illinois University, DeKalb, IL \$0 0 \$0 0.00% \$25,000 4 \$6,250 0.03% Rochester Institute of Technology, Rochester, NY \$8,910 5 \$1,782 0.01% \$8,910 5 \$1,782 0.01% TOTAL \$91,028,073 64,771 \$1,405 100.00% \$94,703,709 67,877 \$1,395 100.00%									
Rochester Institute of Technology, Rochester, NY \$8,910 5 \$1,782 0.01% \$8,910 5 \$1,782 0.01% TOTAL \$91,028,073 64,771 \$1,405 100.00% \$94,703,709 67,877 \$1,395 100.00%	The state of the s								
TOTAL \$91,028,073 64,771 \$1,405 100.00% \$94,703,709 67,877 \$1,395 100.00%	_								
	* Primary Campus location for Wisconsin Technical Co		64,771	\$1,405	100.00%	\$94,703,709	67,877	\$1,395	100.00%

TOTAL \$91,028,073
* Primary Campus location for Wisconsin Technical Colleges

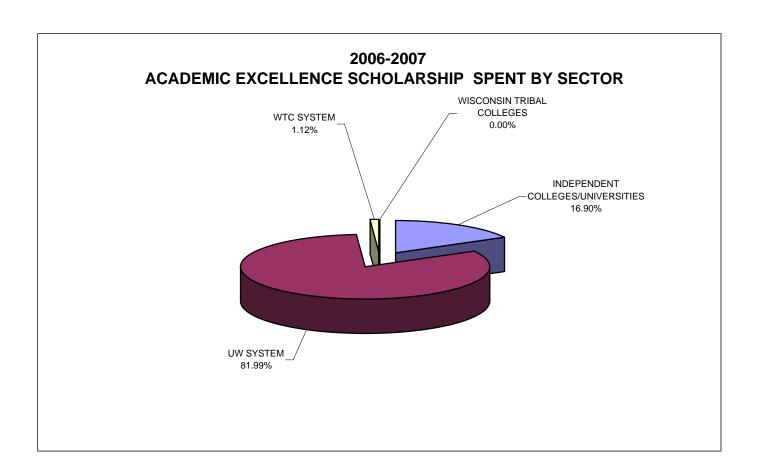
2006-07 ACADEMIC EXCELLENCE SCHOLARSHIP

	DOLLARS	NUMBER OF	AVERAGE	PERCENTAGE OF
COLLEGES OR UNIVERSITIES	SPENT	SCHOLARS	AWARD	TOTAL DOLLARS SPENT
ALVERNO COLLEGE	6,188	6	\$1,031	0.21%
BELOIT COLLEGE	12,375	11	\$1,125	0.38%
BELLIN COLLEGE	3,375	3	\$1,125	0.10%
CARDINAL STRITCH UNIVERSITY	4,500	4	\$1,125	0.14%
CARROLL COLLEGE	27,563	26	\$1,060	0.89%
CARTHAGE COLLEGE	23,063	21	\$1,098	0.72%
CHIPPEWA VALLEY TECHNICAL COLLEGE	2,250	2	\$1,125	0.07%
CONCORDIA UNIVERSITY	20,249	19	\$1,066	0.65%
EDGEWOOD COLLEGE	13,500	12	\$1,125	0.41%
FOX VALLEY TECHNICAL COLLEGE	1,688	2	\$844	0.07%
GATEWAY TECHNICAL COLLEGE	2,250	2	\$1,125	0.07%
INDIANHEAD TECHNICAL COLLEGE	1,125	1	\$1,125	0.03%
LAKELAND COLLEGE	3,938	4	\$985	0.14%
LAWRENCE UNIVERSITY	45,937	41	\$1,120	1.40%
MADISON AREA TECHNICAL COLLEGE	3,938	4	\$985	0.14%
MARANATHA COLLEGE	9,562	9	\$1,062	0.31%
MARIAN COLLEGE	2,249	4	\$562	0.14%
MARQUETTE UNIVERSITY	191,814	177	\$1,084	6.05%
MIDSTATE TECHNICAL COLLEGE	563	1	\$563	0.03%
MILWAUKEE AREA TECHNICAL COLLEGE	16,315	17	\$960	0.58%
MILWAUKEE INSTITUTE OF ART AND DESIGN	3,375	3	\$1,125	0.10%
MILWAUKEE SCHOOL OF ENGINEERING	30,375	27	\$1,125	0.92%
MOUNT MARY COLLEGE	8,438	8	\$1,055	0.27%
NICOLET AREA TECHNICAL COLLEGE	1,125	1	\$1,125	0.03%
NORTHCENTRAL TECHNICAL COLLEGE	563	1	\$563	0.03%
NORTHEAST TECHNICAL COLLEGE	1,125	1	\$1,125	0.03%
NORTHLAND COLLEGE	9,000	8	\$1,125	0.27%
RIPON COLLEGE	29,250	26	\$1,125	0.89%
ST NORBERT COLLEGE	52,314	48	\$1,090	1.64%
UW COLLEGES	18,562	18	\$1,031	0.62%
UW EAU CLAIRE	153,000	140	\$1,093	4.79%
UW GREEN BAY	57,935	53	\$1,093	1.81%
UW LA CROSSE	208,122	191	\$1,090	6.53%
UW MADISON	1,622,262	1,496	\$1,084	51.15%
UW MILWAUKEE	100,119	96	\$1,043	3.28%
UW OSHKOSH	105,187	95	\$1,107	3.25%
UW PARKSIDE	17,437	17	\$1,026	0.58%
UW PLATTEVILLE	59,061	56	\$1,055	1.91%
UW RIVER FALLS	57,951	53	\$1,093	1.81%
UW STEVENS POINT	88,313	81	\$1,090	2.77%
UW STOUT	27,000	24	\$1,125	0.82%
UW SUPERIOR	16,875	16	\$1,055	0.55%
UW WHITEWATER	64,689	59	\$1,096	2.02%
VITERBO COLLEGE	19,688	18	\$1,094	0.62%
WAUKESHA COUNTY TECHNICAL COLLEGE	3,938	4	\$985	0.14%
WESTERN TECHNICAL COLLEGE	563	1	\$563	0.03%
WISCONSIN LUTHERAN COLLEGE	18,002	18	\$1,000	0.62%
TOTAL	3,166,711	2,925	\$1,083	100.00%
19171	0,100,711	2,323	Ψ1,000	100.0070

2006-2007 ACADEMIC EXCELLENCE SCHOLARSHIP

		INDEPENDENT	PERCENTAGE OF	
YEAR IN SCHOOL	UW SYSTEM	COLLEGES/UNIVERSITIES	WTC SYSTEM	TOTAL DOLLARS SPENT
FRESHMEN	613	150	14	26.56%
SOPHOMORES	596	113	10	24.58%
JUNIORS	568	116	9	23.69%
SENIORS	618	114	4	25.16%
TOTAL	2,395	493	37	100.00%

	DOLLARS	NUMBER OF	AVERAGE	PERCENTAGE OF
SECTOR	SPENT	AWARDS	AWARD	TOTAL DOLLARS SPENT
INDEPENDENT COLLEGES/UNIVERSITIES	\$534,755	493	\$1,085	16.89%
UW SYSTEM	\$2,596,513	2,395	\$1,084	81.99%
WTC SYSTEM	\$35,443	37	\$958	1.12%
WISCONSIN TRIBAL COLLEGES	\$0	0	\$0	0.00%
TOTAL	\$3,166,711	2,925	\$1,083	100.00%



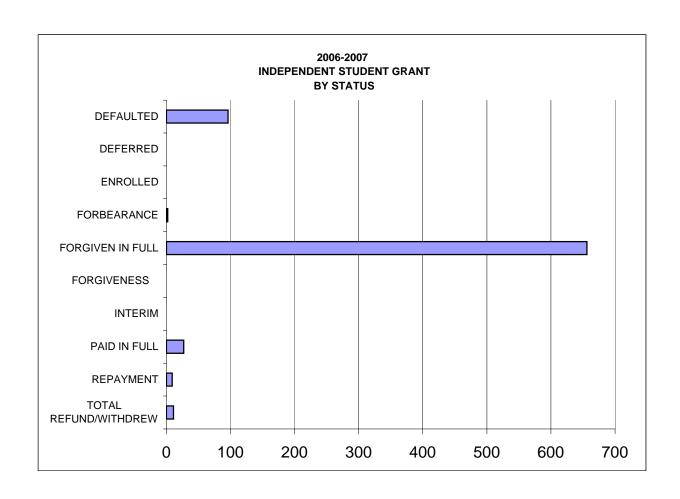
Previous year refunds and rounding difference affect the dollar amounts.

2006-2007 HEARING/VISUALLY HANDICAPPED STUDENT GRANT

	DOLLARS	NUMBER	AVERAGE	PERCENTAGE
COLLEGE OR UNIVERSITY	SPENT	OF AWARDS	AWARD	OF DOLLARS SPENT
CARDINAL STRITCH UNIVERSITY	\$1,800	1	\$1,800	1.66%
CARTHAGE COLLEGE	\$5,400	3	\$1,800	4.98%
CHIPPEWA VALLEY TECHNICAL COLLEGE	\$9,000	5	\$1,800	8.29%
CONCORDIA UNIVERSITY	\$1,800	1	\$1,800	1.66%
EDGEWOOD COLLEGE	\$1,800	1	\$1,800	1.66%
FOX VALLEY TECHINICAL COLLEGE	\$3,600	2	\$1,800	3.32%
LAKELAND COLLEGE	\$900	1	\$900	0.83%
MARANATHA BIBLE COLLEGE	\$1,800	1	\$1,800	1.66%
MARIAN COLLEGE	\$1,800	1	\$1,800	1.66%
MARQUETTE UNIVERSITY	\$3,600	2	\$1,800	3.32%
MILWAUKEE AREA TECHNICAL COLLEGE	\$5,400	4	\$1,350	4.98%
NORTHCENTRAL TECHNICAL COLLEGE	\$6,300	4	\$1,575	5.80%
NORTHEAST WISCONSIN TECHNICAL COLLEG	. ,	2	\$1,800	3.32%
RIPON COLLEGE	\$1,800	1	\$1,800	1.66%
ROCHESTER INSTITUTE OF TECHNOLOGY	\$8,910	5	\$1,782	8.21%
UW COLLEGES	\$4,500	3	\$1,500	4.15%
UW MILWAUKEE	\$12,363	7	\$1,766	11.39%
UW OSHKOSH	\$9,000	5	\$1,800	8.29%
UW PLATTEVILLE	\$5,207	4	\$1,302	4.80%
UW STEVENS POINT	\$5,020	3	\$1,673	4.63%
UW STOUT	\$5,040	4	\$1,260	4.64%
UW SUPERIOR	\$1,800	1	\$1,800	1.66%
UW WHITEWATER	\$2,700	2	\$1,350	2.49%
VITERBO UNIVERSITY	\$1,800	1	\$1,800	1.66%
WAUKESHA COUNTY TECHNICAL	\$1,800	1	\$1,800	1.66%
WESTERN TECHNICAL	\$1,800	1	\$1,800	1.66%
TOTAL	\$108,540	66	\$1,645	100.00%
	DOLLARS	NUMBER	AVERAGE	PERCENTAGE
SECTOR	SPENT	OF AWARDS	AWARD	OF DOLLARS SPENT
INDEPENDENT COLLEGES/UNIVERSITIES	\$22,500	13	\$1,731	20.73%
OTHER	\$8,910	5	\$1,782	8.21%
UW SYSTEM	\$45,630	29	\$1,573	42.04%
WTC SYSTEM	\$31,500	19	\$1,658	29.02%
WISCONSIN TRIBAL COLLEGES	\$0	0	\$0	0.00%
TOTAL	\$108,540	66	\$1,645	100.00%
	DOLLARS	NUMBER	AVERAGE	PERCENTAGE
YEAR IN SCHOOL	SPENT	OF AWARDS	AWARD	OF DOLLARS SPENT
FRESHMEN	\$27,000	16	\$1,308	24.88%
SOPHOMORES	\$28,607	18	\$1,306 \$1,276	26.36%
JUNIORS	\$24,513	15	\$1,327	22.58%
SENIORS	\$18,900	11	\$1,32 <i>1</i> \$1,312	17.41%
5th YEAR	\$9,520	6	\$1,312 \$1,203	8.77%
TOTAL	\$9,520 \$ 108,540	66	\$1,203 \$1,645	100.00%
IOIAL	φ 100,340	00	φ1,043	100.00%

2006-2007 INDEPENDENT STUDENT GRANT

STATUS OF RECIPIENTS	NUMBER OF RECIPIENTS	PERCENTAGE OF RECIPIENTS
DEFAULTED	96	11.99%
DEFERRED	0	0.00%
ENROLLED	0	0.00%
FORBEARANCE	2	0.25%
FORGIVENESS	0	0.00%
FORGIVEN IN FULL	656	81.90%
INTERIM	0	0.00%
PAID IN FULL	27	3.37%
REPAYMENT	9	1.12%
TOTAL REFUND/WITHDREW	11	1.37%
TOTAL	801	100.00%

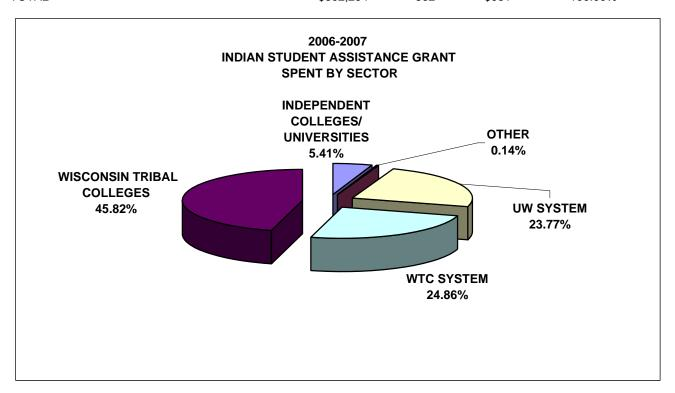


2006-2007 INDIAN STUDENT ASSISTANCE GRANT

	DOLLARS	NUMBER OF	AVERAGE	PERCENTAGE
COLLEGE OR UNIVERSITY	SPENT	AWARDS		OF DOLLARS SPENT
ALVERNO COLLEGE	\$2,200	3	\$733	0.27%
CARTHAGE COLLEGE	\$1,100	1	\$1,100	0.14%
CHIPPEWA VALLEY TECHNICAL COLLEGE	\$15,878	20	\$794	1.98%
COLLEGE OF THE MENOMINEE NATION	\$220,762	243	\$908	27.52%
CONCORDIA UNIVERSITY	\$2,288	5	\$458	0.29%
EDGEWOOD COLLEGE	\$1,100	1	\$1,100	0.14%
FOX VALLEY TECHNICAL COLLEGE	\$12,619	14	\$901	1.57%
GATEWAY TECHNICAL COLLEGE	\$1,100	1	\$1,100	0.14%
INDIANHEAD TECHNICAL COLLEGE	\$23,650	25	\$946	2.95%
LAKELAND COLLEGE	\$3,300	3	\$1,100	0.41%
LAKESHORE TECHNICAL COLLEGE	\$3,850	5	\$770	0.48%
LAC COURTE OREILLES	\$146,850	154	\$954	18.30%
LAWRENCE UNIVERSITY	\$1,100	1	\$1,100	0.14%
MADISON AREA TECHNICAL COLLEGE	\$7,605	9	\$845	0.95%
MARIAN COLLEGE	\$2,750	3	\$917	0.34%
MARQUETTE UNIVERSITY	\$6,050	6	\$1,008	0.75%
MARTIN SCHOOL OF HAIR - MANITOWOC	\$1,100	1	\$1,100	0.14%
MIDSTATE TECHNICAL COLLEGE	\$11,000	10	\$1,100	1.37%
MILWAUKEE AREA TECHNICAL COLLEGE	\$39,600	47	\$843	4.94%
MILWAUKEE INSTITUTE OF ART AND DESIGN	\$550	1	\$550	0.07%
MILWAUKEE SCHOOL OF ENGINEERING	\$1,100	1	\$1,100	0.14%
MORAINE PARK TECHNICAL COLLEGE	\$3,850	4	\$963	0.48%
MT MARY COLLEGE	\$3,300	3	\$1,100	0.41%
NICOLET TECHNICAL COLLEGE	\$8,250	11	\$750	1.03%
NORTHCENTRAL TECHNICAL COLLEGE	\$9,34 5	9	\$1,038	1.16%
NORTHEAST WISCONSIN TECHNICAL COLLEGE	\$53,900	56	\$963	6.72%
NORTHLAND COLLEGE	\$2,200	2	\$1,100	0.27%
RIPON COLLEGE	\$3,300	3	\$1,100	0.41%
ST NORBERT	\$4,300	4	\$1,075	0.54%
SILVER LAKE COLLEGE	\$8,800	9	\$978	1.10%
UW COLLEGES	\$4,400	5	\$880	0.55%
UW EAU CLAIRE	\$8,494	10	\$849	1.06%
UW GREEN BAY	\$27,873	29	\$961	3.47%
UW LA CROSSE	\$8,800	10	\$880	1.10%
UW MADISON	\$22,550	21	\$1,074	2.81%
UW MILWAUKEE	\$31,900	31	\$1,029	3.98%
UW OSHKOSH	\$31, 5 00 \$21,517	24	\$897	2.68%
UW PARKSIDE	\$2,200	2	\$1,100	0.27%
UW PLATTEVILLE	\$4,400	4	\$1,100	0.55%
UW RIVER FALLS				
	\$2,832 \$15,400	3 16	\$944 \$063	0.35%
UW STEVENS POINT	\$15,400 \$17,770	16 18	\$963 \$087	1.92%
UW STOUT	\$17,770 \$15,050	18 19	\$987 \$996	2.22%
UW SUPERIOR	\$15,950 \$6,600	18	\$886	1.99%
UW WHITEWATER	\$6,600 \$4,400	6	\$1,100 \$4,400	0.82%
WAUKESHA COUNTY TECHNICAL COLLEGE	\$1,100 \$7,674	1	\$1,100	0.14%
WESTERN TECHNICAL COLLEGE	\$7,671	9	\$852	0.96%
TOTAL	\$802,254	862	\$931	100.00%

2006-2007 INDIAN STUDENT ASSISTANCE GRANT

	DOLLARS	NUMBER OF	AVERAGE	PERCENTAGE
SECTOR	SPENT	AWARDS	AWARD	OF DOLLARS SPENT
INDEPENDENT COLLEGES/UNIVERSITIES	\$43,438	46	\$944	5.41%
OTHER	\$1,100	1	\$1,100	0.14%
UW SYSTEM	\$190,686	197	\$968	23.77%
WTC SYSTEM	\$199,418	221	\$902	24.86%
WISCONSIN TRIBAL COLLEGES	\$367,612	397	\$926	45.82%
TOTAL	\$802,254	862	\$931	100.00%



	DOLLARS	NUMBER OF	AVERAGE	PERCENTAGE
TOP FIVE COLLEGES/UNIVERSITIES	SPENT	AWARDS	AWARD	OF DOLLARS SPENT
COLLEGE OF THE MENOMINEE NATION	\$220,762	243	\$908	21.30%
LAC COURTE OREILLES	\$146,850	154	\$954	17.17%
NORTHEAST WISCONSIN TECHNICAL COLLEGE	\$53,900	56	\$963	6.72%
MILWAUKEE AREA TECHNICAL COLLEGE	\$39,600	47	\$843	8.94%
UW MILWAUKEE	\$31,900	31	\$1,029	4.67%
	\$493.012	531	\$772	58.80%

2006-2007 MINORITY TEACHER LOAN

	DOLLARS	NUMBER	AVERAGE	PERCENTAGE OF
COLLEGE OR UNIVERSITY	SPENT	OF AWARDS	AWARD	DOLLARS SPENT
ALVERNO COLLEGE	\$22,500	10	\$2,250	10.66%
EDGEWOOD COLLEGE	\$6,250	3	\$2,083	2.96%
MARQUETTE UNIVERSITY	\$6,750	3	\$2,250	3.20%
MOUNT MARY COLLEGE	\$2,500	1	\$2,500	1.18%
UW MADISON	\$10,000	4	\$2,500	4.74%
UW MILWAUKEE	\$125,000	53	\$2,358	59.24%
UW OSHKOSH	\$7,500	3	\$2,500	3.55%
UW PARKSIDE	\$7,500	3	\$2,500	3.55%
UW WHITEWATER	\$20,500	10	\$2,050	9.72%
WISCONSIN LUTHERAN	\$2,500	1	\$2,500	1.18%
TOTAL	\$211,000	91	\$2,319	100.00%

	DOLLARS	NUMBER	AVERAGE	PERCENTAGE OF
SECTOR	SPENT	OF AWARDS	AWARD	DOLLARS SPENT
INDEPENDENT COLLEGES/UNIVERSITIES	\$40,500	18	\$2,250	19.19%
UW SYSTEM	\$170,500	73	\$2,336	80.81%
TOTAL	\$211,000	91	\$2,319	100.00%

NUMBER PERCENTAGE
STATUS OF RECIPIENTS OF RECIPIENTS

INACTIVE STATUS

INACTIVE STATUS: DEFAULTED AND

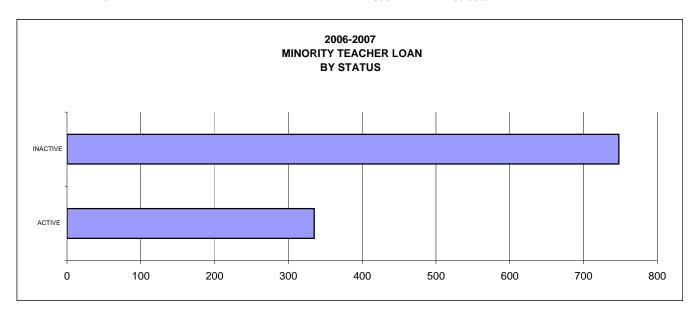
FORGIVEN IN FULL, PAID IN FULL, DECEASED 748 69.07%

ACTIVE STATUS

ENROLLED, MONTHLY PAYMENT FORBEARANCE, FORGIVENESS IN

 PROCESS, DEFERMENT AND ENROLLED.
 335
 30.93%

 TOTAL
 1083
 100.00%



2006-2007 MINORITY UNDERGRADUATE RETENTION GRANT INDEPENDENT COLLEGES/UNIVERSITIES AND TRIBAL COLLEGES

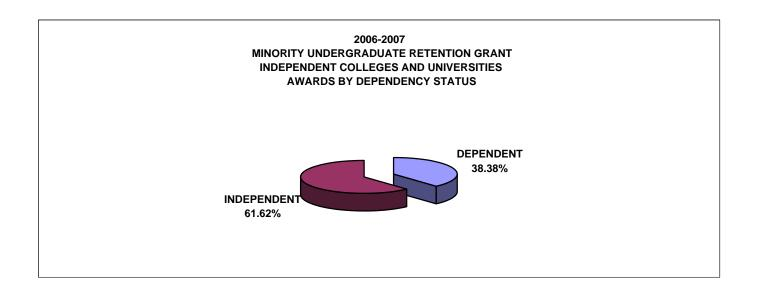
	DOLLARS	NUMBER	AVERAGE	PERCENTAGE
COLLEGE OR UNIVERSITY	SPENT	OF AWARDS	AWARD	OF DOLLARS SPENT
ALVERNO COLLEGE	\$145,485	118	\$1,233	38.41%
BELLIN COLLEGE	\$910	1	\$910	0.24%
BELOIT COLLEGE	\$1,500	3	\$500	0.40%
CARDINAL STRITCH UNIVERSITY	\$39,000	29	\$1,345	10.30%
CARROLL COLLEGE	\$13,150	12	\$1,096	3.47%
COLLEGE OF THE MENOMINEE NATION	\$33,300	31	\$1,074	8.79%
CONCORDIA UNIVERSITY	\$10,900	6	\$1,817	2.88%
EDGEWOOD COLLEGE	\$4,818	4	\$1,205	1.27%
LAC COURTE OREILLES	\$3,750	2	\$1,875	0.99%
LAKELAND COLLEGE	\$13,150	6	\$2,192	3.47%
LAWRENCE UNIVERSITY	\$3,479	3	\$1,160	0.92%
MARIAN COLLEGE	\$8,620	14	\$616	2.28%
MARQUETTE UNIVERSITY	\$37,800	16	\$2,363	9.98%
MILWAUKEE INSTITUTE OF ART AND DESIGN	\$5,340	5	\$1,068	1.41%
MILWAUKEE SCHOOL OF ENGINEERING	\$9,375	11	\$852	2.48%
MOUNT MARY COLLEGE	\$31,451	21	\$1,498	8.30%
NORTHLAND COLLEGE	\$1,660	1	\$1,660	0.44%
RIPON COLLEGE	\$2,875	2	\$1,438	0.76%
ST NORBERT COLLEGE	\$6,054	11	\$550	1.60%
SILVER LAKE COLLEGE	\$600	1	\$600	0.16%
VITERBO COLLEGE	\$4,550	4	\$1,138	1.20%
WISCONSIN LUTHERAN COLLEGE	\$1,000	3	\$333	0.26%
TOTAL	\$378,767	304	\$1,246	100.00%

	DOLLARS	NUMBER	AVERAGE	PERCENTAGE
YEAR IN SCHOOL	SPENT	OF AWARDS	AWARD	OF DOLLARS SPENT
SOPHOMORES	\$116,837	99	\$1,180	30.85%
JUNIORS	\$132,871	106	\$1,254	35.08%
SENIORS	\$94,966	75	\$1,266	25.07%
5TH YEAR STUDENTS	\$34,093	24	\$1,421	9.00%
TOTAL	\$378,767	304	\$1,246	100.00%

STATUS OF RECIPIENTS	DOLLARS SPENT	NUMBER OF AWARDS	AVERAGE AWARD	PERCENTAGE OF DOLLARS SPENT
DEPENDENT	\$145,378	117	\$1,243	38.38%
INDEPENDENT	\$233,389	187	\$1,248	61.62%
TOTAL	\$378.767	304	\$1.246	100.00%

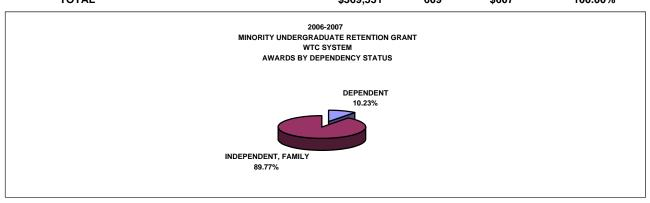
BY MINORIT	TY GROUP	DOLLARS SPENT	NUMBER OF AWARDS	AVERAGE AWARD	PERCENTAGE OF DOLLARS SPENT
A	AFRICAN-AMERICAN	\$224,294	173	\$1,296	59.22%
A	AMERICAN INDIAN	\$50,545	41	\$1,233	13.34%
A	ASIAN-AMERICAN	\$30,851	25	\$1,234	8.15%
H	HISPANIC	\$73,077	65	\$1,124	19.29%
٦	TOTAL	\$378,767	304	\$1,246	100.00%

	DOLLARS	NUMBER	AVERAGE	PERCENTAGE
BY SECTOR	SPENT	OF AWARDS	AWARD	OF DOLLARS SPENT
INDEPENDENT COLLEGES AND UNIVERSITIES	\$341,717	271	\$1,261	90.22%
TRIBAL COLLEGES	\$37,050	33	\$1,123	9.78%
TOTAL	\$378.767	304	\$1.246	100.00%



2006-2007 MINORITY UNDERGRADUATE RETENTION GRANT WTC SYSTEM

WICSTSIEW	DOLLARS	NUMBER	AVEDAGE	DEDCENTAGE
COLL FOE OF LINEVERSITY	DOLLARS	NUMBER	AVERAGE	PERCENTAGE
COLLEGE OR UNIVERSITY	SPENT	OF AWARDS	AWARD	OF DOLLARS SPENT
BLACKHAWK TECHNICAL COLLEGE	\$31,300 \$6,400	26	\$1,204	8.47%
CHIPPEWA VALLEY TECHNICAL COLLEGE	\$6,100 \$0,000	21	\$290 \$707	1.65%
FOX VALLEY TECHNICAL COLLEGE	\$9,900	14	• -	2.68%
GATEWAY TECHNICAL COLLEGE	\$29,000	67	\$433	7.85%
INDIANHEAD TECHNICAL COLLEGE	\$4,180	3	\$1,393	1.13%
LAKESHORE TECHNICAL COLLEGE	\$0	0	\$0 \$====	0.00%
MADISON AREA TECHNICAL COLLEGE	\$36,021	49	\$735	9.75%
MIDSTATE TECHNICAL COLLEGE	\$3,980	5	\$796	1.08%
MILWAUKEE AREA TECHNICAL COLLEGE	\$212,875	351	\$606	57.61%
MORAINE PARK TECHNICAL COLLEGE	\$4,800	3	\$1,600	1.30%
NICOLET AREA TECHNICAL COLLEGE	\$0	0	\$0	0.00%
NORTHEAST TECHNICAL COLLEGE	\$8,917	14	\$637	2.41%
NORTHCENTRAL TECHNICAL COLLEGE	\$4,700	13	\$362	1.27%
SOUTHWEST WISCONSIN TECHNICAL COLLEGE	\$410	1	\$0	0.11%
WAUKESHA COUNTY TECHNICAL COLLEGE	\$7,750	20	\$388	2.10%
WESTERN TECHNICAL COLLEGE	\$9,598	22	\$436	2.60%
TOTALS	\$369,531	609	\$607	100.00%
YEAR IN SCHOOL	DOLLARS	NUMBER	AVERAGE	PERCENTAGE
	SPENT	OF AWARDS	AWARD	OF DOLLARS SPENT
2ND YEAR	\$319,920	524	\$611	86.57%
3RD YEAR	\$35,343	60	\$589	9.56%
4TH YEAR	\$13,018	23	\$566	3.52%
5TH YEAR STUDENTS	\$1,250	2	\$0	0.34%
TOTAL	\$369,531	609	\$607	100.00%
	DOLLARS	NUMBER	AVERAGE	PERCENTAGE
STATUS OF RECIPIENTS	SPENT	OF AWARDS	AWARD	OF DOLLARS SPENT
DEPENDENT	\$37,809	64	\$591	10.23%
INDEPENDENT	\$331,722	545	\$609	89.77%
TOTAL	\$369,531	609	\$607	100.00%
	DOLLARS	NUMBER	AVERAGE	PERCENTAGE
MINORITY UNDERGRADUATE RETENTION GRANT BY GROUP	SPENT	OF AWARDS	AWARD	OF DOLLARS SPENT
AFRICAN- AMERICAN	\$230,974	365	\$633	62.50%
AMERICAN INDIAN	\$15,845	26	\$609	4.29%
ASIAN-AMERICAN	\$57,952	103	\$563	15.68%
HISPANIC	\$64,760	115	\$563	16.92%
TOTAL	\$369,531	609	\$607	100.00%



2006-2007				
NURSING STUDENT LOAN	DOLLARS	NUMBER	AVERAGE	PERCENTAGE OF
COLLEGE OR UNIVERSITY	SPENT	OF AWARDS	AWARD	DOLLARS SPENT
ALVERNO COLLEGE	\$11,250	7	\$1,607	2.91%
BELLIN COLLEGE	\$13,250	6	\$2,208	3.43%
BLACKHAWK TECHNICAL COLLEGE	\$13,235	10	\$1,324	3.42%
CARDINAL STRITCH UNIVERSITY	\$4,000	3	\$1,333	1.03%
CARROLL COLLEGE	\$13,125	5	\$2,625	3.39%
CHIPPEWA VALLEY TECHNICAL COLLEGE	\$13,230	10	\$1,323	3.42%
CONCORDIA UNIVERSITY	\$13,500	6	\$2,250	3.49%
EDGEWOOD COLLEGE	\$13,235	8	\$1,654	3.42%
FOX VALLEY TECHNICAL COLLEGE	\$13,235	9	\$1,471	3.42%
GATEWAY TECHNICAL COLLEGE	\$6,000	6	\$1,000	1.55%
INDIANHEAD TECHNICAL COLLEGE	\$13,235	5	\$2,647	3.42%
LAKESHORE TECHNICAL COLLEGE	\$7,750	11	\$705	2.00%
MADISON AREA TECHNICAL COLLEGE	\$13,235	8	\$1,654	3.42%
MARIAN COLLEGE	\$13,235	6	\$2,206	3.42%
MARQUETTE UNIVERSITY	\$14,735	5	\$2,947	3.81%
MIDSTATE TECHNICAL COLLEGE	\$13,235	16	\$827	3.42%
MILWAUKEE AREA TECHNICAL COLLEGE	\$14,507	21	\$691	3.75%
MILWAUKEE SCHOOL OF ENGINEERING	\$13,235	6	\$2,206	3.42%
MORAINE PARK TECHNICAL COLLEGE	\$12,472	6	\$2,079	3.23%
MT MARY COLLEGE	\$12,684	11	\$1,153	3.28%
NICOLET TECHNICAL COLLEGE	\$3,019	3	\$1,006	0.78%
NORTH CENTRAL TECHNICAL COLLEGE	\$13,200	7	\$1,886	3.41%
NORTHEAST TECHNICAL COLLEGE	\$13,234	6	\$2,206	3.42%
SOUTHWEST TECHNICAL COLLEGE	\$13,235	6	\$2,206	3.42%
UW EAU CLAIRE	\$13,235	5	\$2,647	3.42%
UW GREEN BAY	\$13,235	9	\$1,471	3.42%
UW MILWAUKEE	\$13,125	5	\$2,625	3.39%
UW OSHKOSH	\$9,235	4	\$2,309	2.39%
UW PARKSIDE	\$14,000	5	\$2,800	3.62%
VITERBO COLLEGE	\$12,017	6	\$2,003	3.11%

	DOLLARS	NUMBER	AVERAGE	PERCENTAGE OF
SECTOR	SPENT	OF AWARDS	AWARD	DOLLARS SPENT
INDEPENDENT COLLEGES/UNIVERSITIES	\$134,266	69	\$1,946	34.73%
UW SYSTEM	\$62,830	28	\$2,244	14.46%
WTC SYSTEM	\$189,557	144	\$1,316	49.03%
TOTAL	\$386,653	241	\$1,604	100.00%

\$13,500

\$13,235

\$386,653

9

11

241

\$1,500

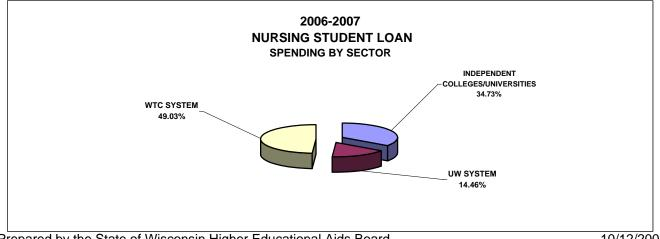
\$1,203

\$1,604

3.49%

3.42%

100.00%



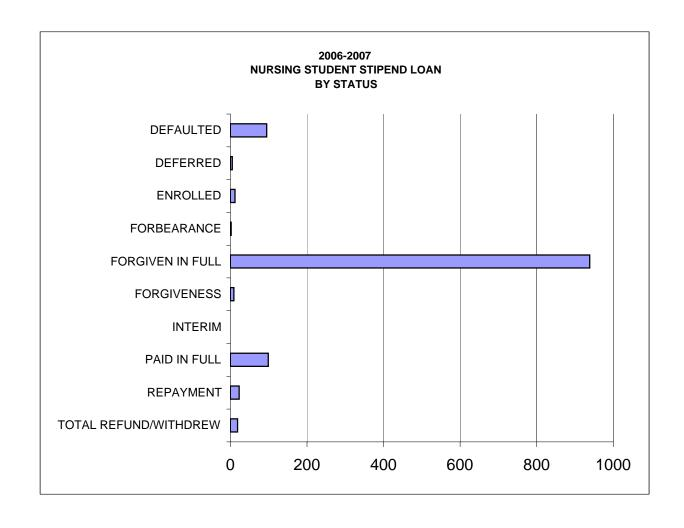
WAUKESHA COUNTY TECHNICAL COLLEGE

WESTERN TECHNICAL COLLEGE

TOTAL

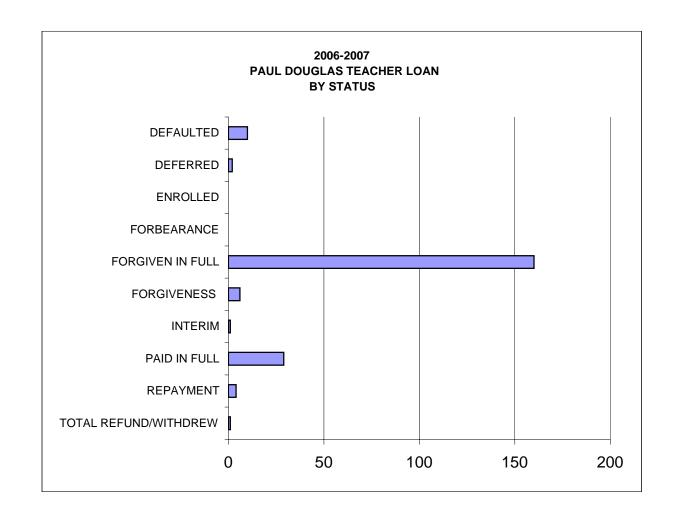
2006-2007 NURSING STUDENT STIPEND LOAN

STATUS OF RECIPIENTS	NUMBER OF RECIPIENTS	PERCENTAGE OF RECIPIENTS
DEFAULTED	95	7.90%
DEFERRED	5	0.42%
ENROLLED	12	1.00%
FORBEARANCE	2	0.17%
FORGIVENESS	9	0.75%
FORGIVEN IN FULL	938	78.04%
INTERIM	0	0.00%
PAID IN FULL	99	8.24%
REPAYMENT	23	1.91%
TOTAL REFUND/WITHDREW	19	1.58%
TOTAL	1202	100.00%



2006-2007 PAUL DOUGLAS TEACHER LOAN

	NUMBER OF	PERCENTAGE
STATUS OF RECIPIENTS	RECIPIENTS	OF RECIPIENTS
DEFAULTED	10	4.69%
DEFERRED	2	0.94%
ENROLLED	0	0.00%
FORBEARANCE	0	0.00%
FORGIVENESS	6	2.82%
FORGIVEN IN FULL	160	75.12%
INTERIM	1	0.47%
PAID IN FULL	29	13.62%
REPAYMENT	4	1.88%
TOTAL REFUND/WITHDREW	1	0.47%
TOTAL	213	100.00%



2006-2007 TALENT INCENTIVE PROGRAM GRANT

INOLITIVE I ROOMAIII OMAITI				
COLLEGE OR UNIVERSITY	DOLLARS SPENT	NUMBER OF AWARDS	AVERAGE AWARD	PERCENTAGE OF DOLLARS SPENT
ALVERNO COLLEGE	\$185,399	149	\$1,244	3.19%
BELLIN COLLEGE	\$3,500	3	\$1,167	0.06%
BELLIN GREEN BAY	\$1,800	2	\$900	0.03%
BELOIT COLLEGE	\$7,100	5	\$1,420	0.12%
BLACKHAWK TECHNICAL COLLEGE	\$71,984	55	\$1,309	1.24%
CARDINAL STRITCH UNIVERSITY	\$22,500	19	\$1,184	0.39%
CARROLL COLLEGE	\$64,962	52	\$1,104	1.12%
CARTHAGE COLLEGE	\$37,481	27	\$1,388	0.64%
CHIPPEWA VALLEY TECHNICAL COLLEGE	\$163,850	126	\$1,300	2.82%
COLLEGE OF MENOMINEE NATION	\$42,820	40	\$1,071	0.74%
CONCORDIA UNIVERSITY	\$32,000	30	\$1,067	0.55%
EDGEWOOD COLLEGE	\$26,200	20	\$1,310	0.45%
FOX VALLEY TECHNICAL COLLEGE	\$20,200 \$54,800	55	\$996	0.43%
GATEWAY TECHNICAL COLLEGE	\$66,600	53 51	\$1,306	
INDIANHEAD TECHNICAL COLLEGE	\$150,700	114	\$1,300 \$1,322	1.15%
				2.59%
LAC COURTE OREILLES LAKELAND COLLEGE	\$69,535 \$53,000	62	\$1,122 \$1,202	1.20%
LAKESHORE TECHNICAL COLLEGE	\$52,900 \$64.700	38	\$1,392 \$1,221	0.91%
	\$64,700 \$24,707	53	* *	1.11%
LAWRENCE UNIVERSITY	\$34,767	25	\$1,391 \$4,334	0.60%
MADANATUA COLLEGE	\$53,850 \$6,500	44	\$1,224 \$4,200	0.93%
MARIAN COLLEGE	\$6,500	5	\$1,300	0.11%
MARIAN COLLEGE	\$89,000	67	\$1,328	1.53%
MARQUETTE UNIVERSITY	\$255,200	181	\$1,410	4.39%
MIDSTATE TECHNICAL COLLEGE	\$66,800	64	\$1,044	1.15%
MILWAUKEE AREA TECHNICAL COLLEGE	\$549,700	452	\$1,216	9.45%
MILWAUKEE INSTITUTE OF ART AND DESIGN	\$33,400	25	\$1,336	0.57%
MILWAUKEE SCHOOL OF ENGINEERING	\$54,567	39	\$1,399	0.94%
MORAINE PARK TECHNICAL COLLEGE	\$71,800	78	\$921	1.23%
MT MARY COLLEGE	\$129,359	103	\$1,256	2.22%
NICOLET TECHNICAL COLLEGE	\$48,018	43	\$1,117	0.83%
NORTH CENTRAL TECHNICAL COLLEGE	\$30,800	26	\$1,185	0.53%
NORTHEAST TECHNICAL COLLEGE	\$72,900	64	\$1,139	1.25%
NORTHLAND COLLEGE	\$20,200	14	\$1,443	0.35%
RIPON COLLEGE	\$49,300	34	\$1,450	0.85%
ST NORBERT COLLEGE	\$52,500	39	\$1,346	0.90%
SILVER LAKE COLLEGE	\$27,600	20	\$1,380	0.47%
SOUTHWEST TECHNICAL COLLEGE	\$28,700	29	\$990	0.49%
UW COLLEGES	\$166,523	129	\$1,291	2.86%
UW EAU CLAIRE	\$246,357	183	\$1,346	4.24%
UW GREEN BAY	\$173,262	137	\$1,265	2.98%
UW LA CROSSE	\$158,750	133	\$1,194	2.73%
UW MADISON	\$363,024	263	\$1,380	6.24%
UW MILWAUKEE	\$456,200	353	\$1,292	7.84%
UW OSHKOSH	\$158,706	132	\$1,202	2.73%
UW PARKSIDE	\$257,135	209	\$1,230	4.42%
UW PLATTEVILLE	\$82,571	65	\$1,270	1.42%
UW RIVER FALLS	\$70,885	57	\$1,244	1.22%
UW STEVENS POINT	\$224,014	173	\$1,295	3.85%
UW STOUT	\$178,900	140	\$1,278	3.08%

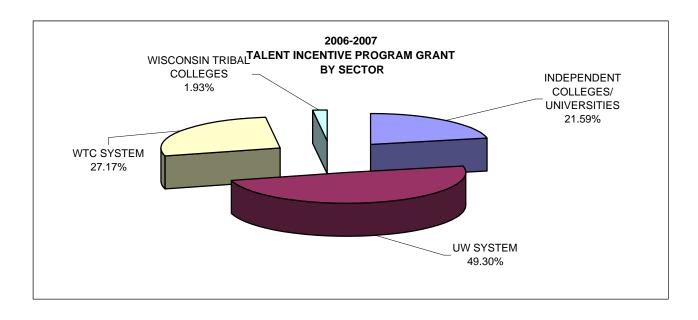
2006-2007 TALENT INCENTIVE PROGRAM GRANT

	DOLLARS	NUMBER	AVERAGE	PERCENTAGE OF
COLLEGE OR UNIVERSITY, con't	SPENT	OF AWARDS	AWARD	DOLLARS SPENT
UW SUPERIOR	\$69,427	59	\$1,177	1.19%
UW WHITEWATER	\$261,836	212	\$1,235	4.50%
VITERBO COLLEGE	\$60,150	42	\$1,432	1.03%
WAUKESHA COUNTY TECHNICAL COLLEGE	\$30,000	28	\$1,071	0.52%
WESTERN TECHNICAL COLLEGE	\$55,100	45	\$1,224	0.95%
WISCONSIN LUTHERAN COLLEGE	\$9,600	9	\$1,067	0.17%
TOTAL	5,816,232	4,622	\$1,258	100.00%

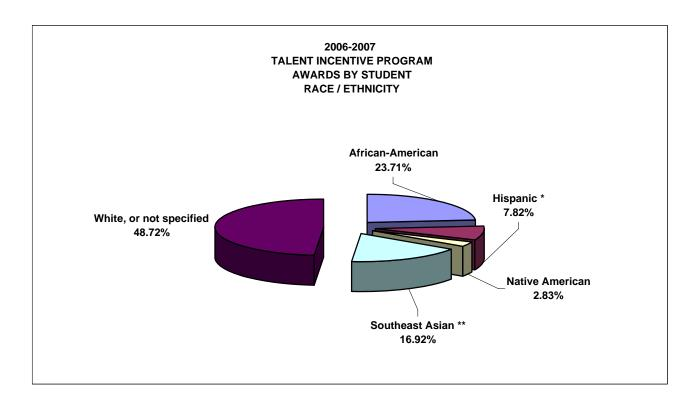
	DOLLARS	NUMBER	AVERAGE	PERCENTAGE OF
SECTOR	SPENT	OF AWARDS	AWARD	DOLLARS SPENT
INDEPENDENT COLLEGES/UNIVERSITIES	\$1,255,985	948	\$1,325	21.59%
UW SYSTEM	\$2,867,590	2,245	\$1,277	49.30%
WTC SYSTEM	\$1,580,302	1,327	\$1,191	27.17%
WISCONSIN TRIBAL COLLEGES	\$112,355	102	\$1,102	1.93%
TOTAL	\$5,816,232	4,622	\$1,258	100.00%

	DOLLARS	NUMBER	AVERAGE	PERCENTAGE OF
YEAR IN SCHOOL	SPENT	OF AWARDS	AWARD	DOLLARS SPENT
FRESHMEN	\$2,300,573	1,868	\$1,232	39.55%
SOPHOMORES	\$1,571,227	1,241	\$1,266	27.01%
JUNIORS	\$1,047,055	806	\$1,299	18.00%
SENIORS	\$648,177	499	\$1,299	9.33%
5th YEAR	\$249,200	208	\$1,198	4.28%
TOTAL	\$5,816,232	4,622	\$1,258	100.00%

	DOLLARS	NUMBER	AVERAGE	PERCENTAGE OF
STATUS OF RECIPIENTS	SPENT	OF AWARDS	AWARD	DOLLARS SPENT
DEPENDENT	\$3,882,645	3,016	\$1,287	66.76%
INDEPENDENT	1,933,587	1,606	\$1,204	33.24%
TOTAL	\$5,816,232	4,622	\$1,258	100.00%



2006-2007 TALENT INCENTIVE PROGRAM GRANT



Student	Amount	Number of	Average	% of Total
Race / Ethnicity	Spent	Recipients	Award	TIP Spent
African-American	\$1,379,003	1,096	\$1,258	23.71%
Hispanic *	\$455,058	355	\$1,282	7.82%
Native American	\$164,465	140	\$1,175	2.83%
Southeast Asian **	\$984,252	763	\$1,290	16.92%
White, or not specified	\$2,833,454	2,268	\$1,249	48.72%
Total	\$5,816,232	4,622	\$1,258	100.00%

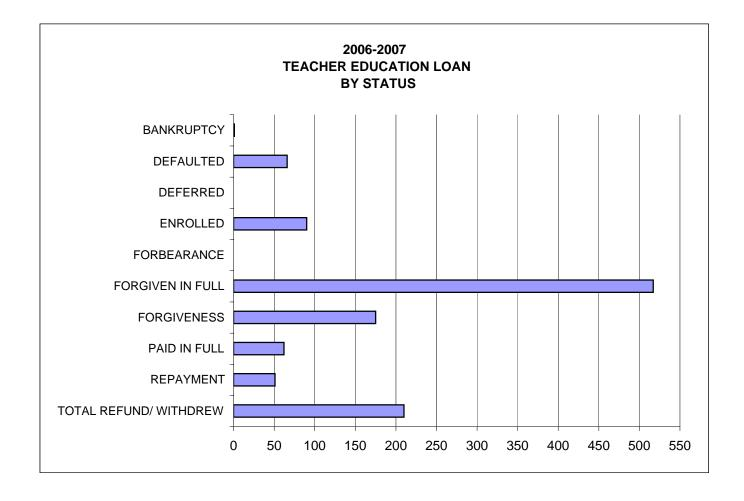
^{*} A person of any race whose ancestors originated in Mexico, Puerto Rico, Cuba, Central American or South America, or whose culture or orgin is Spanish.

^{**} A person who is admitted to the United States after December 31, 1975, and who either is a former citizen of Laos, Vietnam, or Cambodia or whose ancestor was or is a citizen of Laos, Vietnam, or Cambodia.

2006-2007 TEACHER EDUCATION LOAN

	DOLLARS	NUMBER	AVERAGE	PERCENTAGE OF
	SPENT	OF AWARDS	AWARD	DOLLARS SPENT
MILWAUKEE TEACHER EDUCATION CENTER	\$212,925	79	\$2,695	100%

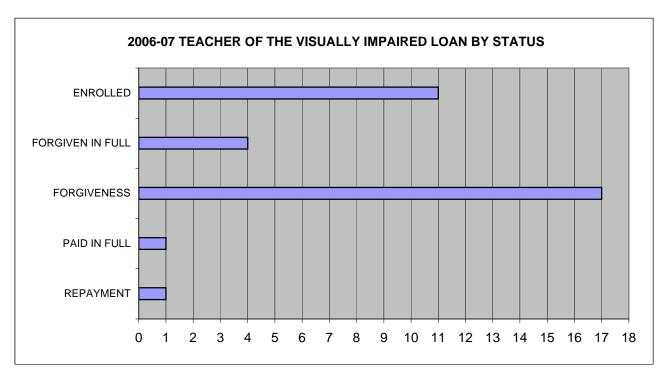
STATUS OF RECIPIENTS STATUS	NUMBER OF RECIPIENTS	PERCENTAGE OF OF RECIPIENTS
BANKRUPTCY	1	0.09%
DEFAULTED	66	5.63%
DEFERRED	0	0.00%
ENROLLED	90	7.68%
FORBEARANCE	0	0.00%
FORGIVEN IN FULL	517	44.11%
FORGIVENESS	175	14.93%
PAID IN FULL	62	5.29%
REPAYMENT	51	4.35%
TOTAL REFUND/ WITHDREW	210	17.92%
TOTAL	1,172	100.00%



2006-2007
TEACHER OF THE VISUALLY IMPAIRED LOAN

COLLEGE OR UNIVERSITY	DOLLARS SPENT	NUMBER OF AWARDS	AVERAGE AWARD	PERCENTAGE OF DOLLARS SPENT
NORTHERN ILLINOIS UNIVERSITY	\$25,000.00	4	\$6,250	29.41%
SILVER LAKE COLLEGE	\$60,000.00	7	\$8,571	70.59%
TOTAL	\$85,000.00	11	\$7,727	100.00%
	DOLLARS	NUMBER	AVERAGE	PERCENTAGE OF
DEPENDENCY STATUS	SPENT	OF AWARDS	AWARD	DOLLARS SPENT
DEPENDENT	\$0.00	0	\$0	0.00%
INDEPENDENT	\$85,000.00	11	\$7,727	100.00%
TOTALS	\$85,000.00	11	\$7,727	100.00%
	DOLLARS	NUMBER	AVERAGE	PERCENTAGE OF
GRADUATE/UNDERGRADUATE STUDENT	SPENT	OF AWARDS	AWARD	DOLLARS SPENT
GRADUATE STUDENT	\$75,000.00	9	\$8,333	88.24%
UNDERGRADUATE	\$10,000.00	2	\$5,000	11.76%
TOTALS	\$85,000.00	11	\$7,727	100.00%

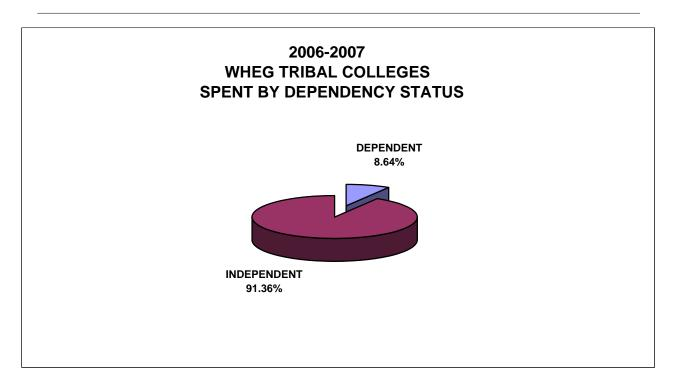
	NUMBER OF	PERCENTAGE
STATUS OF RECIPIENTS	RECIPIENTS	OF RECIPIENTS
ENROLLED	11	32.35%
FORGIVEN IN FULL	4	11.76%
FORGIVENESS	17	50.00%
PAID IN FULL	1	2.94%
REPAYMENT	1	2.94%
TOTAL	34	100.00%



2006-2007 WISCONSIN HIGHER EDUCATION GRANT (WHEG) TRIBAL COLLEGES

	DOLLARS	NUMBER OF	AVERAGE	PERCENTAGE
WISCONSIN TRIBAL COLLEGES	SPENT	AWARDS	AWARD	OF DOLLARS SPENT
COLLEGE OF THE MENOMINEE NATION	\$242,111	171	\$1,416	59.20%
LAC COURTE OREILLES OJIBWA	\$166,880	120	\$1,391	40.80%
TOTAL	\$408,991	291	\$1,405	100.00%

	DOLLARS	NUMBER OF	AVERAGE	PERCENTAGE
YEAR IN SCHOOL	SPENT	AWARDS	AWARD	OF DOLLARS SPENT
FRESHMEN	\$190,711	137	\$1,392	46.63%
SOPHOMORES	\$178,832	125	\$1,431	38.55%
JUNIORS	\$28,754	21	\$1,369	7.03%
SENIORS	\$9,794	7	\$1,399	2.39%
FIFTH	\$900	1	\$900	0.22%
TOTAL	\$408,991	291	\$1,405	94.82%

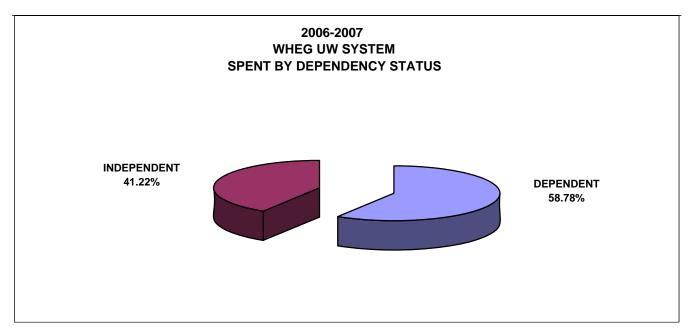


	DOLLARS	NUMBER OF	AVERAGE	PERCENTAGE
STATUS OF RECIPIENTS	SPENT	AWARDS	AWARD	OF DOLLARS SPENT
DEPENDENT	\$35,319	32	\$1,104	8.64%
INDEPENDENT	\$373,672	259	\$1,443	91.36%
TOTAL	\$408,991	291	\$1,405	100.00%

2006-2007
WISCONSIN HIGHER EDUCATION GRANT (WHEG)
UNIVERSITY OF WISCONSIN SYSTEM

	DOLLARS	NUMBER OF	AVERAGE	PERCENTAGE
UNIVERSITY	SPENT	AWARDS	AWARD	OF DOLLARS SPENT
UW COLLEGES	\$4,568,294	2,616	\$1,746	10.55%
UW EAU CLAIRE	\$2,738,936	1,604	\$1,708	6.32%
UW GREEN BAY	\$1,919,156	1,104	\$1,738	4.43%
UW LA CROSSE	\$2,038,614	1,177	\$1,732	4.71%
UW MADISON	\$4,698,180	2,710	\$1,734	10.85%
UW MILWAUKEE	\$8,244,674	4,600	\$1,792	19.03%
UW OSHKOSH	\$3,754,564	2,165	\$1,734	8.67%
UW PARKSIDE	\$2,325,329	1,238	\$1,878	5.37%
UW PLATTEVILLE	\$2,168,947	1,268	\$1,711	5.01%
UW RIVER FALLS	\$1,403,649	804	\$1,746	3.24%
UW STEVENS POINT	\$3,283,749	1,904	\$1,725	7.58%
UW STOUT	\$2,181,143	1,280	\$1,704	5.04%
UW SUPERIOR	\$950,031	521	\$1,823	2.20%
UW WHITEWATER	\$3,040,316	1,694	\$1,795	7.02%
TOTAL	\$43,315,582	24,685	\$1,755	100%

YEAR IN SCHOOL	DOLLARS SPENT	NUMBER OF AWARDS	AVERAGE AWARD	PERCENTAGE OF DOLLARS SPENT
FRESHMEN	\$11,281,266	6,535	\$1,726	26.04%
SOPHOMORES	\$9,866,384	5,556	\$1,776	23.08%
JUNIORS	\$9,953,953	5,491	\$1,813	22.98%
SENIORS	\$7,367,177	4,150	\$1,775	17.01%
5TH YEAR STUDENTS	\$4,846,802	2,953	\$1,641	11.19%
TOTAL	\$43,315,582	24,685	\$1,755	100.00%

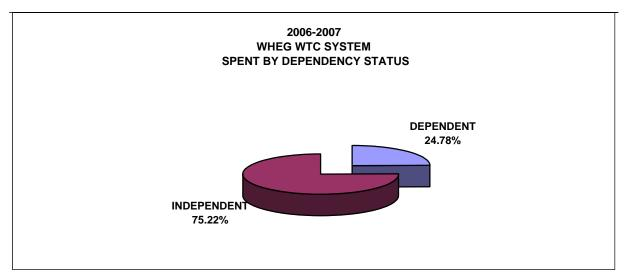


	DOLLARS	NUMBER OF	AVERAGE	PERCENTAGE
STATUS OF RECIPIENTS	SPENT	AWARDS	AWARD	OF DOLLARS SPENT
DEPENDENT	\$25,461,644	15,032	\$1,694	58.78%
INDEPENDENT	\$17,853,938	9,653	\$1,850	41.22%
TOTAL	\$43,315,582	24,685	\$1,755	100.00%

2006-2007 WISCONSIN HIGHER EDUCATION GRANT (WHEG) WISCONSIN TECHNICAL COLLEGE SYSTEM

	DOLLARS	NUMBER	AVERAGE	PERCENTAGE OF
COLLEGE	SPENT	OF AWARDS	AWARD	DOLLARS SPENT
BLACKHAWK TECHNICAL COLLEGE	\$574,557	825	\$696	3.44%
CHIPPEWA VALLEY TECHNICAL COLLEGE	\$1,390,650	2,024	\$687	8.34%
FOX VALLEY TECHNICAL COLLEGE	\$1,051,335	1,563	\$673	6.30%
GATEWAY TECHNICAL COLLEGE	\$1,432,245	2,027	\$707	8.58%
INDIANHEAD TECHNICAL COLLEGE	\$788,122	1,155	\$682	4.72%
LAKESHORE TECHNICAL COLLEGE	\$385,568	585	\$659	2.31%
MADISON AREA TECHNICAL COLLEGE	\$1,579,373	2,355	\$671	9.47%
MIDSTATE TECHNICAL COLLEGE	\$619,612	890	\$696	3.71%
MILWAUKEE AREA TECHNICAL COLLEGE	\$4,043,696	5,574	\$725	24.24%
MORAINE PARK TECHNICAL COLLEGE	\$640,032	947	\$676	3.84%
NICOLET TECHNICAL COLLEGE	\$281,453	408	\$690	1.69%
NORTHCENTRAL TECHNICAL COLLEGE	\$680,249	936	\$727	4.08%
NORTHEAST WISCONSIN TECHNICAL	\$1,381,190	1,962	\$704	8.28%
SOUTHWEST TECHNICAL COLLEGE	\$363,536	536	\$678	2.18%
WAUKESHA COUNTY TECHNICAL COLLEGE	\$516,249	770	\$670	3.09%
WESTERN TECHNICAL COLLEGE	\$956,137	1,388	\$689	5.73%
TOTAL	\$16,684,004	23,945	\$697	100.00%

	DOLLARS	NUMBER	AVERAGE	PERCENTAGE OF
YEAR IN SCHOOL	SPENT	OF AWARDS	AWARD	DOLLARS SPENT
FIRST	\$9,512,046	13,854	\$687	57.01%
SECOND	\$5,218,847	7,239	\$721	31.28%
THIRD	\$1,387,764	1,966	\$706	8.32%
FOURTH	\$432,520	673	\$643	2.59%
FIFTH	\$132,827	213	\$624	0.80%
TOTAL	\$16,684,004	23,945	\$697	100.00%

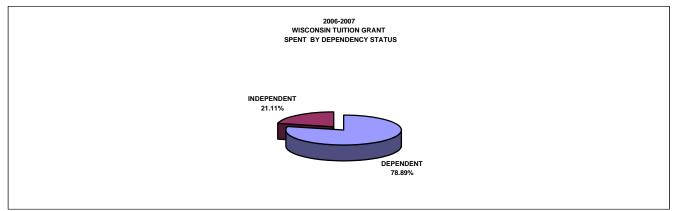


	DOLLARS	NUMBER	AVERAGE	PERCENTAGE OF
STATUS OF RECIPIENTS	SPENT	OF AWARDS	AWARD	DOLLARS SPENT
DEPENDENT	\$4,134,829	6,361	\$650	24.78%
INDEPENDENT	\$12,549,175	17,584	\$714	75.22%
TOTAL	\$16,684,004	23,945	\$697	100.00%

2006-2007 WISCONSIN TUITION GRANT

	DOLLARS	NUMBER	AVERAGE	PERCENTAGE OF
COLLEGE OR UNIVERSITY	SPENT	OF AWARDS	AWARD	DOLLARS SPENT
ALVERNO COLLEGE	\$1,925,466	850	\$2,265	8.46%
BELLIN COLLEGE	\$95,257	41	\$2,323	0.42%
BELLIN GREEN BAY	\$80,141	33	\$2,429	0.35%
BELOIT COLLEGE	\$317,063	123	\$2,578	1.39%
CARDINAL STRITCH UNIVERSITY	\$733,447	318	\$2,306	3.22%
CARROLL COLLEGE	\$1,923,883	789	\$2,438	8.45%
CARTHAGE COLLEGE	\$853,524	340	\$2,510	3.75%
CONCORDIA UNIVERSITY	\$1,325,835	581	\$2,282	5.83%
EDGEWOOD COLLEGE	\$1,176,941	480	\$2,452	5.17%
FOX VALLEY AVIATION	\$13,050	5	\$2,610	0.06%
LAKELAND COLLEGE	\$818,943	313	\$2,616	3.60%
LAWRENCE UNIVERSITY	\$777,537	287	\$2,709	3.42%
MARANATHA COLLEGE	\$93,087	64	\$1,454	0.41%
MARIAN COLLEGE	\$1,666,606	671	\$2,484	7.32%
MARQUETTE UNIVERSITY	\$3,213,863	1,206	\$2,665	14.12%
MILWAUKEE INSTITUTE OF ART & DESIGN	\$486,406	184	\$2,644	2.14%
MILWAUKEE SCHOOL OF ENGINEERING	\$1,405,416	548	\$2,565	6.18%
MT MARY COLLEGE	\$940,580	390	\$2,412	4.13%
NORTHLAND COLLEGE	\$346,861	130	\$2,668	1.52%
RIPON COLLEGE	\$935,754	336	\$2,785	4.11%
ST NORBERT COLLEGE	\$1,364,572	513	\$2,660	6.00%
SILVER LAKE COLLEGE	\$205,697	94	\$2,188	0.90%
VITERBO COLLEGE	\$1,457,707	621	\$2,347	6.41%
WISCONSIN LUTHERAN COLLEGE	\$599,883	229	\$2,620	2.64%
TOTAL	\$22,757,519	9,146	\$2,488	100.00%
	DOLLARS	NUMBER	AVERAGE	PERCENTAGE OF
YEAR IN SCHOOL	SPENT	OF AWARDS	AWARD	DOLLARS SPENT
EDECUMEN	\$6 549 206	2 501	¢2 527	29 770/

	DOLLARS	NUMBER	AVERAGE	PERCENTAGE OF
YEAR IN SCHOOL	SPENT	OF AWARDS	AWARD	DOLLARS SPENT
FRESHMEN	\$6,548,296	2,591	\$2,527	28.77%
SOPHOMORES	\$5,255,604	2,080	\$2,527	23.09%
JUNIORS	\$5,808,087	2,347	\$2,475	25.52%
SENIORS	\$4,170,188	1,687	\$2,472	18.30%
5TH YEAR STUDENTS	\$975,344	441	\$2,212	4.29%
TOTAL	\$22,757,519	9,146	\$2,488	100.00%



	DOLLARS	NUMBER	AVERAGE	PERCENTAGE OF
STATUS OF RECIPIENTS	SPENT	OF AWARDS	AWARD	DOLLARS SPENT
DEPENDENT	\$17,953,790	6,883	\$2,608	78.89%
INDEPENDENT	\$4,803,729	2,263	\$2,123	21.11%
TOTAL	\$22,757,519	9,146	\$2,488	100.00%