INFORMATION October 15, 2004

HIGHER EDUCATIONAL AIDS BOARD

BOARD REPORT #05-06

STUDENT AID EXPENDITURES FOR 2003-2004

2003-2004 PROGRAMS ADMINISTERED BY THE HIGHER EDUCATIONAL AIDS BOARD*

		тот	AL BY PROGRAM	Λ		
	DOLLARS	CARRIED BACK	FUNDS	VOUCHERED	REFUNDED	NET
		FROM 04-05		* 0.470.057	00.004	SPENT
ACADEMIC EXCELLENCE SCHOLARSHIP	\$3,146,500	\$0	\$3,146,500	\$3,170,957	26,284	\$3,144,673
HANDICAPPED STUDENT GRANT	\$123,800	\$0	\$123,800	\$130,230	6,430	\$123,800
INDIAN STUDENT ASSISTANCE GRANT	\$787,600	\$0	\$787,600	\$818,429	41,101	\$777,328
MINORITY UNDERGRADUATE RETENTION GRANT	\$378,450	\$0	\$378,450	\$370,766	5,889	\$364,877
INDEPENDENT COLLEGES/UNIVERSITIES AND TRIBAL COLLEGES MINORITY UNDERGRADUATE RETENTION GRANT - WTC SYSTEM	\$378,450	\$0	\$378,450	\$397,840	20,859	\$376,981
MINORITY TEACHER LOAN	\$262,100	\$0	\$262,100	\$226,412	1,250	\$225,162
NURSING STUDENT LOAN	\$450,000	\$0	\$450,000	\$385,932	6,446	\$379,486
TALENT INCENTIVE PROGRAM GRANT	\$5,891,140	\$0	\$5,891,140	\$6,040,626	198,957	\$5,841,669
TEACHER EDUCATION LOAN	\$275,000	\$0	\$275,000	\$239,750	0	\$239,750
TEACHER OF THE VISUALLY IMPAIRED	\$100,000	\$0	\$100,000	\$92,127	0	\$92,127
WISCONSIN HIGHER EDUCATION GRANT - TRIBAL COLLEGES	\$404,000	\$0	\$404,000	\$413,626	11,426	\$402,200
WISCONSIN HIGHER EDUCATION GRANT- UW SYSTEM	\$27,199,600	\$2,200,000	\$29,399,600	\$29,030,143	678,012	\$28,352,131
WISCONSIN HIGHER EDUCATION GRANT - WTC SYSTEM	\$14,874,000	\$0	\$14,874,000	\$15,588,745	791,765	\$14,796,980
WISCONSIN TUITION GRANT	\$22,103,700	\$0	\$22,103,700	\$22,852,557	1,113,572	\$21,738,985
TOTALS	\$76,374,340	\$2,200,000	\$78,574,340	\$79,758,140	2,901,991	\$76,856,149

*With the exception of Dental Capitation, MCOW Capitation, MN-WI Reciprocity, ISG (Independent Student Grant),

NSSL (Nursing Student Stipend Loan), Paul Douglas Scholarship and Wisconsin Health Education Assistance Loan.

TIP GRANT figures include \$1,387,340 of Federal LEAP/SLEAP funds.

WHEG UW figures include \$2,200,000 of funds carried back from 2004-05.

Prepared by the Higher Educational Aids Board

2003-2004 PROGRAMS ADMINISTERED BY THE HIGHER EDUCATIONAL AIDS BOARD*

PROGRAM ACADEMIC EXCELLENCE SCHOLARSHIP	DOLLARS SPENT \$3,144,673	NUMBER OF AWARDS 2,911	AVERAGE AWARD \$1,080
HANDICAPPED STUDENT GRANT	\$123,800	76	\$1,629
INDIAN STUDENT ASSISTANCE GRANT	\$777,328	851	\$913
MINORITY UNDERGRADUATE RETENTION GRANT INDEPENDENT COLLEGES/UNIVERSITIES AND TRIBAL COLLEGES	\$364,877	272	\$1,341
MINORITY UNDERGRADUATE RETENTION GRANT - WTC SYSTEM	\$376,981	368	\$1,024
MINORITY TEACHER LOAN	\$225,162	98	\$2,298
NURSING LOAN PROGRAM	\$379,486	242	\$1,568
TALENT INCENTIVE PROGRAM GRANT	\$5,841,669	4,497	\$1,299
TEACHER EDUCATION LOAN	\$239,750	90	\$2,664
TEACHER OF THE VISUALLY IMPAIRED	\$92,127	13	\$7,087
WISCONSIN HIGHER EDUCATION GRANT - TRIBAL COLLEGES	\$402,200	281	\$1,431
WISCONSIN HIGHER EDUCATION GRANT- UW SYSTEM	\$28,352,131	22,820	\$1,242
WISCONSIN HIGHER EDUCATION GRANT - WTC SYSTEM	\$14,796,980	20,232	\$731
WISCONSIN TUITION GRANT	\$21,738,985	10,392	\$2,092
TOTALS	\$76,856,149	63,143	\$1,217

*With the exception of Dental Capitation, MCOW Capitation, MN-WI Reciprocity, ISG (Independent Student Grant), NSSL (Nursing Student Stipend Loan), Paul Douglas Scholarship and Wisconsin Health Education Assistance Loan.



	Need-Based Aid				All Aid			
	Dollars	Number	Average	% of	Dollars	Number	Average	% of
Area	Spent	of Awards	Award	Total Spent	Spent	of Awards	Award	Total Spent
Northwest	\$8,799,658	8,108	\$1,085	12.03%	\$9,073,958	8,360	\$1,085	11.81%
Northcentral	\$4,742,933	4,701	\$1,009	6.48%	\$4,845,182	4,798	\$1,010	6.30%
Northeast	\$9,098,069	7,874	\$1,155	12.44%	\$9,426,162	8,141	\$1,158	12.26%
Southwest	\$6,467,332	5,499	\$1,176	8.84%	\$6,721,015	5,736	\$1,172	8.74%
Southcentral	\$12,634,190	10,441	\$1,210	17.27%	\$14,450,031	12,092	\$1,195	18.80%
Southwest	\$28,228,083	20,806	\$1,357	38.59%	\$29,094,877	21,393	\$1,360	37.86%
statewide *	\$3,167,972	2,597	\$1,220	4.33%	\$3,183,724	2,613	\$1,218	4.14%
out-of-state	\$16,200	9	\$1,800	0.02%	\$61,200	14	\$4,371	0.08%
TOTAL	\$73,154,437	60,035	\$1,219	100.00%	\$76,856,149	63,147	\$1,217	100.00%

* The 2-year UW Colleges include 13 campuses throughout the state. HEAB spending for UW Colleges is not seperated by campus.

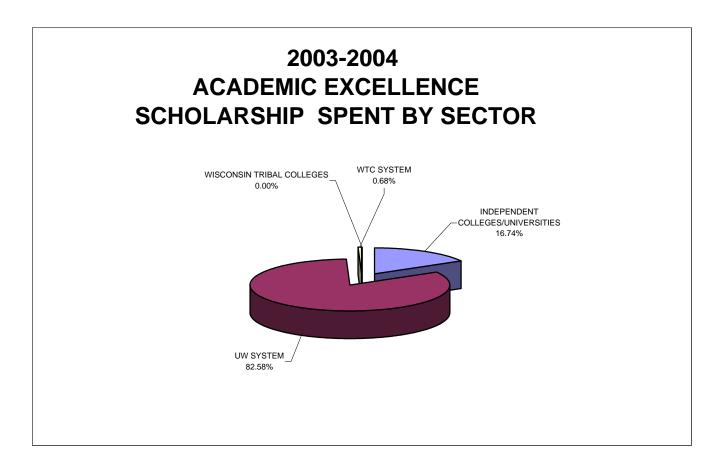
College or UniversityNorthwest\$6Chippewa Valley Technical College *\$1Lac Courte Oreilles Ojibwa Community College\$2Northland College\$2UW Eau Claire\$2UW River Falls\$1UW Stout\$1UW Stout\$1UW Stout\$1UW Superior\$2Wisconsin Indianhead Technical College *\$4College of the Menominee Nation\$4Morthcentral\$4College of the Menominee Nation\$2Northcentral Technical College *\$5Northcentral Technical College *\$2UW Stevens Point\$2Northeast\$2Bellin College of Nursing\$2Bellin / UWGB\$2Fox Valley Technical College *\$3Martin's School of Hair Design\$4Lawrence University\$3Northeast Wisconsin Technical College *\$4Silver Lake College\$4Southwest\$6Southwest\$6Southwest\$6Southwest Wisconsin Technical College *\$1Western Wisconsin Technical College *\$1Western Wisconsin Technical College *\$1Western Wisconsin Technical College *\$1Beloit College\$1Western Wisconsin Technical College *\$1Beloit College\$1Beloit College\$1Beloit College\$1Maranatha Baptist Bible College\$1Maranatha Baptist Bible College\$1<	Dollars <u>Spent</u> 8,799,658 1,442,620 \$503,477 \$336,962 2,163,032 \$969,598 1,759,520 \$677,210 \$947,239 4,742,933 \$440,550 \$649,333 \$440,550 \$649,333 \$440,550 \$649,333 \$440,550 \$649,333 \$440,550 \$550 \$5513,667 \$939,52 \$939,52 \$550 \$513,667 \$697,970 1,151,268 \$1,100 1,564,974 \$338,154 1,295,721 2,421,245 6,467,332 \$466,621 1,693,059 1,585,965	Number of Awards 8,108 1,910 408 165 1,748 753 1,446 544 1,134 4,701 372 876 547 859 2,047 7,874 43 45 1,333 1 665 306 1,482 1 707 194 1,095 2,002 5,499 605	Average Award \$1,085 \$755 \$1,234 \$2,042 \$1,237 \$1,248 \$1,217 \$1,245 \$835 \$1,009 \$1,173 \$741 \$805 \$779 \$1,244 \$1,175 \$1,925 \$2,088 \$703 \$550 \$772 \$2,281 \$777 \$1,100 \$2,214 \$1,743 \$1,183 \$1,209	% of Total Spent 12.03% 1.97% 0.69% 0.46% 2.96% 1.33% 2.41% 0.93% 1.29% 6.48% 0.60% 0.89% 0.60% 0.92% 3.48% 12.44% 0.11% 0.13% 1.28% 0.00% 0.70% 0.95% 1.57% 0.00% 2.14% 0.46%	Dollars Spent \$9,073,958 \$1,443,544 \$503,477 \$345,400 \$2,325,032 \$1,023,036 \$1,788,770 \$692,960 \$951,739 \$4,845,182 \$436,302 \$650,458 \$440,550 \$671,045 \$2,646,827 \$9,426,162 \$85,013 \$93,952 \$938,955 \$550 \$513,667 \$748,220 \$1,152,860 \$1,100 \$1,638,100	Number of Awards 8,360 1,911 408 173 1,896 802 1,474 558 1,138 4,798 372 877 547 861 2,141 8,141 46 45 1,335 1 665 351 1,484 1 773	Average Award \$1,085 \$755 \$1,234 \$1,997 \$1,226 \$1,276 \$1,276 \$1,214 \$1,242 \$836 \$1,010 \$1,173 \$742 \$805 \$779 \$1,236 \$1,158 \$1,848 \$2,088 \$703 \$550 \$772 \$2,132 \$777 \$1,100 \$2,119	% of Total Spent 11.81% 1.88% 0.66% 0.45% 3.03% 1.33% 2.33% 0.90% 1.24% 6.30% 0.57% 0.85% 0.57% 0.85% 0.57% 0.85% 0.57% 0.87% 3.44% 1.22% 0.00% 0.67% 0.97% 1.50% 0.00%
Northwest\$6Chippewa Valley Technical College *\$1Lac Courte Oreilles Ojibwa Community College\$2Northland College\$2UW Eau Claire\$2UW River Falls\$1UW Stout\$1UW Stout\$1UW Superior\$2Wisconsin Indianhead Technical College *\$4College of the Menominee Nation\$4Morthcentral\$4College of the Menominee Nation\$2Northcentral Technical College *\$5Northcentral Technical College *\$2UW Stevens Point\$2Northeast\$5Bellin College of Nursing\$2Bellin College of Nursing\$2Bellin / UWGB\$2Fox Valley Technical College *\$3Martin's School of Hair Design\$4Lakeshore Technical College *\$4Saint Norbert College\$4Silver Lake College\$4UW Oshkosh\$2Southwest\$50Southwest Wisconsin Technical College *\$4Viterbo College\$4Witerob College\$4Western Wisconsin Technical College *\$4Southcentral\$4Beloit College\$4Southcentral\$4Beloit College\$4Maranatha Baptist Bible College\$4Maranatha Baptist Bible College\$4Southcentral\$4Southcentral\$4Southcentral\$4Southcentral\$4 <td< th=""><th>8,799,658 1,442,620 \$503,477 \$336,962 2,163,032 \$969,598 1,759,520 \$677,210 \$947,239 4,742,933 \$436,302 \$649,333 \$440,550 \$669,484 2,547,264 9,098,069 \$82,763 \$93,952 \$93,952 \$93,952 \$93,952 \$93,952 \$93,952 \$93,952 \$93,952 \$93,952 \$93,952 \$93,952 \$93,952 \$93,952 \$93,952 \$93,952 \$93,952 \$93,952 \$93,952 \$93,952 \$336,705 \$550 \$513,667 \$697,970 1,151,268 \$1,100 1,564,974 \$338,154 1,295,721 2,421,245 6,467,332 \$466,621 1,693,059</th><th>8,108 1,910 408 165 1,748 753 1,446 544 1,134 4,701 372 876 547 859 2,047 7,874 43 45 1,333 1 665 306 1,482 1 707 194 1,095 2,002 5,499</th><th>\$1,085 \$755 \$1,234 \$2,042 \$1,237 \$1,288 \$1,217 \$1,245 \$835 \$1,009 \$1,173 \$741 \$805 \$779 \$1,244 \$1,175 \$1,925 \$2,088 \$703 \$550 \$777 \$1,244 \$1,925 \$2,088 \$773 \$550 \$777 \$1,244 \$1,925 \$2,281 \$777 \$1,100 \$2,214 \$1,743 \$1,183 \$1,209</th><th>12.03% 1.97% 0.69% 0.46% 2.96% 1.33% 2.41% 0.93% 1.29% 6.48% 0.60% 0.92% 3.48% 12.44% 0.11% 0.13% 1.28% 0.00% 0.70% 0.95% 1.57% 0.00% 2.14% 0.46%</th><th>\$9,073,958 \$1,443,544 \$503,477 \$345,400 \$2,325,032 \$1,023,036 \$1,788,770 \$692,960 \$951,739 \$4,845,182 \$436,302 \$650,458 \$440,550 \$6671,045 \$2,646,827 \$9,426,162 \$85,013 \$93,952 \$938,955 \$550 \$513,667 \$748,220 \$1,152,860 \$1,100</th><th>8,360 1,911 408 173 1,896 802 1,474 558 1,138 4,798 372 877 547 861 2,141 8,141 46 45 1,335 1 665 351 1,484 1</th><th>\$1,085 \$755 \$1,234 \$1,997 \$1,226 \$1,276 \$1,214 \$1,242 \$836 \$1,010 \$1,173 \$742 \$805 \$779 \$1,236 \$1,158 \$1,848 \$2,088 \$703 \$550 \$772 \$2,132 \$777 \$1,100</th><th>11.81% 1.88% 0.66% 0.45% 3.03% 1.33% 2.33% 0.90% 1.24% 6.30% 0.57% 0.85% 0.57% 0.85% 0.57% 0.87% 3.44% 12.26% 0.11% 0.12% 1.22% 0.00% 0.67% 0.97% 1.50%</th></td<>	8,799,658 1,442,620 \$503,477 \$336,962 2,163,032 \$969,598 1,759,520 \$677,210 \$947,239 4,742,933 \$436,302 \$649,333 \$440,550 \$669,484 2,547,264 9,098,069 \$82,763 \$93,952 \$93,952 \$93,952 \$93,952 \$93,952 \$93,952 \$93,952 \$93,952 \$93,952 \$93,952 \$93,952 \$93,952 \$93,952 \$93,952 \$93,952 \$93,952 \$93,952 \$93,952 \$93,952 \$336,705 \$550 \$513,667 \$697,970 1,151,268 \$1,100 1,564,974 \$338,154 1,295,721 2,421,245 6,467,332 \$466,621 1,693,059	8,108 1,910 408 165 1,748 753 1,446 544 1,134 4,701 372 876 547 859 2,047 7,874 43 45 1,333 1 665 306 1,482 1 707 194 1,095 2,002 5,499	\$1,085 \$755 \$1,234 \$2,042 \$1,237 \$1,288 \$1,217 \$1,245 \$835 \$1,009 \$1,173 \$741 \$805 \$779 \$1,244 \$1,175 \$1,925 \$2,088 \$703 \$550 \$777 \$1,244 \$1,925 \$2,088 \$773 \$550 \$777 \$1,244 \$1,925 \$2,281 \$777 \$1,100 \$2,214 \$1,743 \$1,183 \$1,209	12.03% 1.97% 0.69% 0.46% 2.96% 1.33% 2.41% 0.93% 1.29% 6.48% 0.60% 0.92% 3.48% 12.44% 0.11% 0.13% 1.28% 0.00% 0.70% 0.95% 1.57% 0.00% 2.14% 0.46%	\$9,073,958 \$1,443,544 \$503,477 \$345,400 \$2,325,032 \$1,023,036 \$1,788,770 \$692,960 \$951,739 \$4,845,182 \$436,302 \$650,458 \$440,550 \$6671,045 \$2,646,827 \$9,426,162 \$85,013 \$93,952 \$938,955 \$550 \$513,667 \$748,220 \$1,152,860 \$1,100	8,360 1,911 408 173 1,896 802 1,474 558 1,138 4,798 372 877 547 861 2,141 8,141 46 45 1,335 1 665 351 1,484 1	\$1,085 \$755 \$1,234 \$1,997 \$1,226 \$1,276 \$1,214 \$1,242 \$836 \$1,010 \$1,173 \$742 \$805 \$779 \$1,236 \$1,158 \$1,848 \$2,088 \$703 \$550 \$772 \$2,132 \$777 \$1,100	11.81% 1.88% 0.66% 0.45% 3.03% 1.33% 2.33% 0.90% 1.24% 6.30% 0.57% 0.85% 0.57% 0.85% 0.57% 0.87% 3.44% 12.26% 0.11% 0.12% 1.22% 0.00% 0.67% 0.97% 1.50%
Chippewa Valley Technical College *\$1Lac Courte Oreilles Ojibwa Community College\$Northland College\$UW Eau Claire\$2UW River Falls\$UW Stout\$1UW Stout\$1UW Stout\$1UW Superior\$Wisconsin Indianhead Technical College *\$Northcentral\$4College of the Menominee Nation\$Mid-State Technical College *\$Northcentral Technical College *\$Northcentral Technical College *\$Wistevens Point\$2Northeast\$Bellin College of Nursing\$Bellin College of Nursing\$Bellin College of Nursing\$Bellin College of Nursing\$Stavence University\$Northeast Wisconsin Technical College *\$Saint Norbert College\$Silver Lake College\$Silver Lake College\$Southwest\$Southwest\$Southwest\$Witerbo College\$Witerbo College\$Beloit College\$Suthcentral\$Beloit College\$Suthwest Wisconsin Technical College *\$Suthcentral\$Beloit College\$Beloit College\$Maranatha Baptist Bible College\$	1,442,620 \$503,477 \$336,962 2,163,032 \$969,598 1,759,520 \$677,210 \$947,239 4,742,933 \$436,302 \$649,333 \$440,550 \$669,484 2,547,264 9,098,069 \$82,763 \$93,952 \$93,952 \$93,952 \$93,952 \$93,952 \$93,952 \$93,952 \$93,952 \$93,952 \$93,952 \$93,952 \$93,952 \$93,952 \$93,952 \$93,952 \$93,952 \$93,952 \$93,952 \$93,952 \$513,667 \$550 \$513,667 \$697,970 1,151,268 \$1,100 1,564,974 \$338,154 1,295,721 2,421,245 6,467,332 \$466,621 1,693,059	1,910 408 165 1,748 753 1,446 544 1,134 4,701 372 876 547 859 2,047 7,874 43 45 1,333 1 665 306 1,482 1 707 194 1,095 2,002 5,499	\$755 \$1,234 \$2,042 \$1,237 \$1,288 \$1,217 \$1,245 \$835 \$1,009 \$1,173 \$741 \$805 \$779 \$1,244 \$1,155 \$1,925 \$2,088 \$703 \$550 \$7772 \$2,281 \$777 \$1,100 \$2,214 \$1,743 \$1,183 \$1,209	1.97% 0.69% 0.46% 2.96% 1.33% 2.41% 0.93% 1.29% 6.48% 0.60% 0.89% 0.60% 0.92% 3.48% 12.44% 0.11% 0.13% 1.28% 0.00% 0.70% 0.95% 1.57% 0.00% 2.14% 0.46%	\$1,443,544 \$503,477 \$345,400 \$2,325,032 \$1,023,036 \$1,788,770 \$692,960 \$951,739 \$4,845,182 \$436,302 \$650,458 \$440,550 \$671,045 \$2,646,827 \$9,426,162 \$85,013 \$93,952 \$938,955 \$550 \$513,667 \$748,220 \$1,152,860 \$1,100	1,911 408 173 1,896 802 1,474 558 1,138 4,798 372 877 547 861 2,141 8,141 46 45 1,335 1 665 351 1,484 1	\$755 \$1,234 \$1,997 \$1,226 \$1,276 \$1,214 \$1,242 \$836 \$1,010 \$1,173 \$742 \$805 \$779 \$1,236 \$1,158 \$1,848 \$2,088 \$703 \$550 \$772 \$2,132 \$777 \$1,100	1.88% 0.66% 0.45% 3.03% 1.33% 2.33% 0.90% 1.24% 6.30% 0.57% 0.85% 0.57% 0.87% 0.87% 0.87% 0.87% 0.11% 0.12% 1.22% 0.00% 0.67% 0.97% 1.50%
Lac Courte Oreilles Ojibwa Community College\$Northland College\$UW Eau Claire\$UW River Falls\$UW Stout\$1UW Stout\$1UW Superior\$Wisconsin Indianhead Technical College *\$Northcentral\$College of the Menominee Nation\$Mid-State Technical College *\$Northcentral Technical College *\$Northcentral Technical College *\$Sellin College of Nursing\$Bellin College of Nursing\$Bellin / UWGB\$Fox Valley Technical College *\$Sill-Tech Academy of Hair Design\$Lakeshore Technical College *\$Saint Norbert College\$Silver Lake College\$Southwest\$Southwest\$Southwest\$Southwest\$Southwest Wisconsin Technical College *\$UW Dakkosh\$Southwest\$Southwest Wisconsin Technical College *\$UW La Crosse\$UW Platteville\$UW Platteville\$Southwest Wisconsin Technical College *\$Southwest Wisconsin Technical College *\$South	\$503,477 \$336,962 2,163,032 \$969,598 1,759,520 \$677,210 \$947,239 4,742,933 \$436,302 \$649,333 \$440,550 \$669,484 2,547,264 9,098,069 \$82,763 \$93,952 \$93,952 \$93,952 \$93,952 \$93,952 \$93,952 \$93,952 \$93,952 \$93,952 \$93,952 \$93,952 \$93,952 \$93,952 \$93,952 \$93,952 \$550 \$1,151,268 \$1,100 1,554,974 \$338,154 1,295,721 2,421,245 6,467,332 \$466,621 1,693,059	408 165 1,748 753 1,446 544 1,134 4,701 372 876 547 859 2,047 7,874 43 45 1,333 1 665 306 1,482 1 707 194 1,095 2,002 5,499	\$1,234 \$2,042 \$1,237 \$1,288 \$1,217 \$1,245 \$835 \$1,009 \$1,173 \$741 \$805 \$779 \$1,244 \$1,155 \$1,925 \$2,088 \$703 \$550 \$772 \$2,281 \$777 \$1,100 \$2,214 \$1,743 \$1,183 \$1,209	0.69% 0.46% 2.96% 1.33% 2.41% 0.93% 1.29% 6.48% 0.60% 0.89% 0.60% 0.92% 3.48% 0.11% 0.13% 1.28% 0.00% 0.70% 0.95% 1.57% 0.00% 2.14% 0.46%	\$503,477 \$345,400 \$2,325,032 \$1,023,036 \$1,788,770 \$692,960 \$951,739 \$4,845,182 \$436,302 \$650,458 \$440,550 \$671,045 \$2,646,827 \$9,426,162 \$85,013 \$93,952 \$938,955 \$550 \$513,667 \$748,220 \$1,152,860 \$1,100	408 173 1,896 802 1,474 558 1,138 4,798 372 877 547 861 2,141 8,141 46 45 1,335 1 665 351 1,484 1	\$1,234 \$1,997 \$1,226 \$1,276 \$1,214 \$1,242 \$836 \$1,010 \$1,173 \$742 \$805 \$779 \$1,236 \$1,158 \$1,848 \$2,088 \$703 \$550 \$772 \$2,132 \$777 \$1,100	0.66% 0.45% 3.03% 1.33% 2.33% 0.90% 1.24% 6.30% 0.57% 0.85% 0.57% 0.87% 0.87% 3.44% 12.26% 0.11% 0.12% 1.22% 0.00% 0.67% 0.97% 1.50%
Northland College\$JW Eau Claire\$2JW Kiver Falls\$1JW Stout\$1JW Superior\$1Wisconsin Indianhead Technical College *\$1Vorthcentral\$2College of the Menominee Nation\$1Vid-State Technical College *\$1Vid-State Technical College *\$2Northcentral Technical College *\$2Northcentral Technical College *\$2JW Stevens Point\$2Northeast\$2Bellin College of Nursing\$2Bellin College of Nursing\$2Bellin College of Nursing\$2Southey Technical College *\$2Sill-Tech Academy of Hair Design\$2Lakeshore Technical College *\$1Lakeshore Technical College *\$1Salint Norbert College\$1Silver Lake College\$1JW Green Bay\$1JW Oshkosh\$2Southwest Wisconsin Technical College *\$1JW La Crosse\$1JW La Crosse\$1JW Platteville\$1JW Platteville\$1Seloit College\$2Southwest Wisconsin Technical College *\$1Southwest Wisconsin Technical College *\$1Beloit College\$1Beloit College\$1Backhawk Technical College *\$1Silackhawk Technical College *\$1Silackhawk Technical College *\$1Silackhawk Technical College *\$1Silackhawk Technical Co	\$336,962 2,163,032 \$969,598 1,759,520 \$677,210 \$947,239 4,742,933 \$436,302 \$649,333 \$440,550 \$669,484 2,547,264 9,098,069 \$82,763 \$93,952 \$93,952 \$93,952 \$93,952 \$93,952 \$93,952 \$13,667 \$550 \$1,151,268 \$1,100 1,564,974 \$338,154 1,295,721 2,421,245 6,467,332 \$466,621 1,693,059	165 1,748 753 1,446 544 1,134 4,701 372 876 547 859 2,047 7,874 43 45 1,333 1 665 306 1,482 1 707 194 1,095 2,002 5,499	\$2,042 \$1,237 \$1,288 \$1,217 \$1,245 \$835 \$1,009 \$1,173 \$741 \$805 \$779 \$1,244 \$1,155 \$1,925 \$2,088 \$773 \$1,925 \$2,088 \$773 \$550 \$772 \$2,281 \$777 \$1,100 \$2,214 \$1,743 \$1,183 \$1,209	0.46% 2.96% 1.33% 2.41% 0.93% 1.29% 6.48% 0.60% 0.89% 0.60% 0.92% 3.48% 12.44% 0.11% 0.13% 1.28% 0.00% 0.70% 0.95% 1.57% 0.00% 2.14% 0.46%	\$345,400 \$2,325,032 \$1,023,036 \$1,788,770 \$692,960 \$951,739 \$4,845,182 \$436,302 \$650,458 \$440,550 \$671,045 \$2,646,827 \$9,426,162 \$85,013 \$93,952 \$938,955 \$550 \$513,667 \$748,220 \$1,152,860 \$1,100	173 1,896 802 1,474 558 1,138 4,798 372 877 547 861 2,141 8,141 46 45 1,335 1 665 351 1,484 1	\$1,997 \$1,226 \$1,276 \$1,214 \$1,242 \$836 \$1,010 \$1,173 \$742 \$805 \$779 \$1,236 \$1,158 \$1,848 \$2,088 \$703 \$550 \$772 \$2,132 \$777 \$1,100	0.45% 3.03% 1.33% 2.33% 0.90% 1.24% 6.30% 0.57% 0.85% 0.57% 0.87% 0.87% 3.44% 12.26% 0.11% 0.12% 1.22% 0.00% 0.67% 0.97% 1.50%
JW Eau Claire \$2 JW River Falls \$1 JW Stout \$1 JW Stout \$1 JW Superior \$1 Nisconsin Indianhead Technical College * \$1 Vorthcentral \$1 College of the Menominee Nation \$1 Vid-State Technical College * \$1 Vid-State Technical College * \$1 Vid-State Technical College * \$1 Northcentral Technical College * \$2 Northeast \$2 Bellin College of Nursing \$2 Bellin College of Nursing \$2 Sellin College of Nursing \$2 Soutley Technical College * \$2 JW Northeast \$2 Sourtheast Wisconsin Technical College * \$1 Aurin's School of Hair Design \$2 Saint Norbert College \$1 JW Green Bay \$2 JW Carosse \$1 JW Platteville \$1 JW Platteville \$1 JW Platteville \$1 Southwest \$1 Southwest Technical College * <	2,163,032 \$969,598 1,759,520 \$677,210 \$947,239 4,742,933 \$440,550 \$649,333 \$440,550 \$669,484 2,547,264 9,098,069 \$82,763 \$93,952 \$93,952 \$93,952 \$93,952 \$93,952 \$93,952 \$93,952 \$93,952 \$93,952 \$93,952 \$93,952 \$93,952 \$93,952 \$93,952 \$93,952 \$93,952 \$93,952 \$550 \$513,667 \$697,970 1,151,268 \$1,100 1,564,974 \$338,154 1,295,721 2,421,245 6,467,332 \$466,621 1,693,059	1,748 753 1,446 544 1,134 4,701 372 876 547 859 2,047 7,874 43 45 1,333 1 665 306 1,482 1 707 194 1,095 2,002 5,499	\$1,237 \$1,288 \$1,217 \$1,245 \$835 \$1,009 \$1,173 \$741 \$805 \$779 \$1,244 \$1,155 \$1,925 \$2,088 \$703 \$550 \$772 \$2,281 \$777 \$1,100 \$2,214 \$1,743 \$1,183 \$1,209	2.96% 1.33% 2.41% 0.93% 1.29% 6.48% 0.60% 0.89% 0.60% 0.92% 3.48% 12.44% 0.11% 0.13% 1.28% 0.00% 0.70% 0.95% 1.57% 0.00% 2.14% 0.46%	\$2,325,032 \$1,023,036 \$1,788,770 \$692,960 \$951,739 \$4,845,182 \$436,302 \$650,458 \$440,550 \$671,045 \$2,646,827 \$9,426,162 \$85,013 \$93,952 \$938,955 \$550 \$513,667 \$748,220 \$1,152,860 \$1,100	1,896 802 1,474 558 1,138 4,798 372 877 547 861 2,141 8,141 46 45 1,335 1 665 351 1,484 1	\$1,226 \$1,276 \$1,214 \$1,242 \$836 \$1,010 \$1,173 \$742 \$805 \$779 \$1,236 \$1,158 \$1,848 \$2,088 \$703 \$550 \$772 \$2,132 \$777 \$1,100	3.03% 1.33% 2.33% 0.90% 1.24% 6.30% 0.57% 0.85% 0.57% 0.87% 3.44% 12.26% 0.11% 0.12% 1.22% 0.00% 0.67% 0.97% 1.50%
JW River Falls \$ JW Stout \$1 JW Stout \$1 JW Superior \$ Nisconsin Indianhead Technical College * \$ Northcentral \$ College of the Menominee Nation \$ Wid-State Technical College * \$ Vicolet Area Technical College * \$ Northcentral Technical College * \$ Vistoreast \$ Bellin College of Nursing \$ Bellin College of Nursing \$ Bellin / UWGB \$ Fox Valley Technical College * \$ JW Artin's School of Hair Design \$ Lawrence University \$ Northeast \$ Southwest \$ Southwest \$ Southwest \$ Southwest \$ Southwest \$ Southwest Wisconsin Technical College * \$ JW Datteville \$ JW Platteville \$ Vierbo College \$ Southwest \$ Southwest \$	\$969,598 1,759,520 \$677,210 \$947,239 4,742,933 \$436,302 \$649,333 \$440,550 \$669,484 2,547,264 9,098,069 \$82,763 \$93,952 \$936,705 \$550 \$550 \$513,667 \$697,970 1,151,268 \$1,100 1,564,974 \$338,154 1,295,721 2,421,245 6,467,332 \$466,621 1,693,059	753 1,446 544 1,134 4,701 372 876 547 859 2,047 7,874 43 45 1,333 1 665 306 1,482 1 707 194 1,095 2,002 5,499	\$1,288 \$1,217 \$1,245 \$835 \$1,009 \$1,173 \$741 \$805 \$779 \$1,244 \$1,155 \$1,925 \$2,088 \$703 \$550 \$772 \$2,281 \$777 \$1,100 \$2,214 \$1,743 \$1,183 \$1,209	1.33% 2.41% 0.93% 1.29% 6.48% 0.60% 0.89% 0.60% 0.92% 3.48% 12.44% 0.11% 0.13% 1.28% 0.00% 0.70% 0.95% 1.57% 0.00% 2.14% 0.46%	\$1,023,036 \$1,788,770 \$692,960 \$951,739 \$4,845,182 \$436,302 \$650,458 \$440,550 \$671,045 \$2,646,827 \$9,426,162 \$85,013 \$93,952 \$938,955 \$550 \$513,667 \$748,220 \$1,152,860 \$1,100	802 1,474 558 1,138 4,798 372 877 547 861 2,141 8,141 46 45 1,335 1 665 351 1,484 1	\$1,276 \$1,214 \$1,242 \$836 \$1,010 \$1,173 \$742 \$805 \$779 \$1,236 \$1,158 \$1,848 \$2,088 \$703 \$550 \$772 \$2,132 \$777 \$1,100	1.33% 2.33% 0.90% 1.24% 6.30% 0.57% 0.85% 0.57% 0.87% 3.44% 12.26% 0.11% 0.12% 1.22% 0.00% 0.67% 0.97% 1.50%
JW Stout \$1 JW Superior \$2 Nisconsin Indianhead Technical College * \$2 Northcentral \$4 College of the Menominee Nation \$3 Mid-State Technical College * \$5 Northcentral Technical College * \$5 Vorthcentral Technical College * \$5 Northcentral Technical College * \$5 JW Stevens Point \$2 Northeast \$5 Bellin College of Nursing \$5 Bellin College of College * \$5 Southey Technical College * \$5 Sourtheast Wisconsin Technical College * \$1 Aratin's School of Hair Design \$2 Saint Norbert College \$1 Suthwest \$2 Southwest \$2 Southwest \$1 Southwest \$1 Wisconsin Technical College * \$1 JW Datteville \$1 JW Platteville \$1	1,759,520 \$677,210 \$947,239 4,742,933 \$436,302 \$649,333 \$440,550 \$669,484 2,547,264 9,098,069 \$82,763 \$936,705 \$550 \$550 \$513,667 \$697,970 1,151,268 \$1,100 1,564,974 \$338,154 1,295,721 2,421,245 6,467,332 \$466,621 1,693,059	1,446 544 1,134 4,701 372 876 547 859 2,047 7,874 43 45 1,333 1 665 306 1,482 1 707 194 1,095 2,002 5,499	\$1,217 \$1,245 \$835 \$1,009 \$1,173 \$741 \$805 \$779 \$1,244 \$1,155 \$1,925 \$2,088 \$703 \$550 \$772 \$2,281 \$777 \$1,100 \$2,214 \$1,743 \$1,183 \$1,209	2.41% 0.93% 1.29% 6.48% 0.60% 0.89% 0.60% 0.92% 3.48% 12.44% 0.11% 0.13% 1.28% 0.00% 0.70% 0.95% 1.57% 0.00% 2.14% 0.46%	\$1,788,770 \$692,960 \$951,739 \$4,845,182 \$436,302 \$650,458 \$440,550 \$671,045 \$2,646,827 \$9,426,162 \$85,013 \$93,952 \$938,955 \$550 \$513,667 \$748,220 \$1,152,860 \$1,100	1,474 558 1,138 4,798 372 877 547 861 2,141 8,141 46 45 1,335 1 665 351 1,484 1	\$1,214 \$1,242 \$836 \$1,010 \$1,173 \$742 \$805 \$779 \$1,236 \$1,158 \$1,848 \$2,088 \$703 \$550 \$772 \$2,132 \$777 \$1,100	2.33% 0.90% 1.24% 6.30% 0.57% 0.85% 0.57% 0.87% 3.44% 0.11% 0.12% 1.22% 0.00% 0.67% 0.97% 1.50%
JW Superior \$ Nisconsin Indianhead Technical College * \$ Northcentral \$ College of the Menominee Nation \$ Mid-State Technical College * \$ Northcentral Technical College * \$ Northcentral Technical College * \$ Vorthcentral Technical College * \$ JW Stevens Point \$ Northeast \$ Bellin College of Nursing \$ Sellin - College of Nursing \$ Sall-Tech Academy of Hair Design \$ _akeshore Technical College * \$ _awrence University \$ Northeast Wisconsin Technical College * \$ Silver Lake College \$ JW Qereen Bay \$ JW A Crosse \$ JW La Crosse \$ JW Platteville \$ Vierbo College \$ Nestern Wisconsin Technical College * \$ <	\$677,210 \$947,239 4,742,933 \$436,302 \$649,333 \$440,550 \$669,484 2,547,264 9,098,069 \$82,763 \$936,705 \$550 \$513,667 \$697,970 1,151,268 \$1,100 1,564,974 \$338,154 1,295,721 2,421,245 6,467,332 \$466,621 1,693,059	544 1,134 4,701 372 876 547 859 2,047 7,874 43 45 1,333 1 665 306 1,482 1 707 194 1,095 2,002 5,499	\$1,245 \$835 \$1,009 \$1,173 \$741 \$805 \$779 \$1,244 \$1,155 \$1,925 \$2,088 \$703 \$550 \$772 \$2,281 \$777 \$1,100 \$2,214 \$1,743 \$1,183 \$1,209	0.93% 1.29% 6.48% 0.60% 0.89% 0.60% 0.92% 3.48% 12.44% 0.11% 0.13% 1.28% 0.00% 0.70% 0.95% 1.57% 0.00% 2.14% 0.46%	\$692,960 \$951,739 \$4,845,182 \$436,302 \$650,458 \$440,550 \$671,045 \$2,646,827 \$9,426,162 \$85,013 \$93,952 \$938,955 \$550 \$513,667 \$748,220 \$1,152,860 \$1,100	558 1,138 4,798 372 877 547 861 2,141 8,141 46 45 1,335 1 665 351 1,484 1	\$1,242 \$836 \$1,010 \$1,173 \$742 \$805 \$779 \$1,236 \$1,158 \$1,848 \$2,088 \$703 \$550 \$772 \$2,132 \$777 \$1,100	0.90% 1.24% 6.30% 0.57% 0.85% 0.57% 0.87% 3.44% 0.11% 0.12% 1.22% 0.00% 0.67% 0.97% 1.50%
Wisconsin Indianhead Technical College * \$ Northcentral \$4 College of the Menominee Nation \$ Mid-State Technical College * \$ Northcentral Technical College * \$ JW Stevens Point \$ Northeast \$ Bellin College of Nursing \$ Bellin / UWGB \$ Fox Valley Technical College * \$ Jakeshore Technical College * \$ _awrence University \$ Northeast Wisconsin Technical College * \$ Sillver Lake College \$ Silver Lake College \$ JW Gshkosh \$ Southwest \$ Southwest Wisconsin Technical College * \$ JW La Crosse \$ JW Platteville \$ Viterbo College \$ Mestern Wisconsin Technical College * \$ Southcentral \$ Beloit College \$	\$947,239 4,742,933 \$436,302 \$649,333 \$440,550 \$669,484 2,547,264 9,098,069 \$82,763 \$93,952 \$936,705 \$530 \$513,667 \$697,970 1,151,268 \$1,100 1,564,974 \$338,154 1,295,721 2,421,245 6,467,332 \$466,621 1,693,059	1,134 4,701 372 876 547 859 2,047 7,874 43 45 1,333 1 665 306 1,482 1 707 194 1,095 2,002 5,499	\$835 \$1,009 \$1,173 \$741 \$805 \$779 \$1,244 \$1,155 \$1,925 \$2,088 \$703 \$550 \$772 \$2,281 \$777 \$1,100 \$2,214 \$1,743 \$1,183 \$1,209	1.29% 6.48% 0.60% 0.89% 0.60% 0.92% 3.48% 12.44% 0.11% 0.13% 1.28% 0.00% 0.70% 0.95% 1.57% 0.00% 2.14% 0.46%	\$951,739 \$4,845,182 \$436,302 \$650,458 \$440,550 \$671,045 \$2,646,827 \$9,426,162 \$85,013 \$93,952 \$938,955 \$550 \$513,667 \$748,220 \$1,152,860 \$1,100	1,138 4,798 372 877 547 861 2,141 8,141 46 45 1,335 1 665 351 1,484 1	\$836 \$1,010 \$1,173 \$742 \$805 \$779 \$1,236 \$1,158 \$1,848 \$2,088 \$703 \$550 \$772 \$2,132 \$777 \$1,100	1.24% 6.30% 0.57% 0.85% 0.57% 0.87% 3.44% 0.11% 0.12% 1.22% 0.00% 0.67% 0.97% 1.50%
Northcentral \$2 College of the Menominee Nation \$ Vid-State Technical College * \$ Northcentral Technical College * \$ Northcentral Technical College * \$ JW Stevens Point \$ Northeast \$ Bellin College of Nursing \$ Bellin College of Nursing \$ Bellin / UWGB \$ Fox Valley Technical College * \$ Jakeshore Technical College * \$ _akershore Technical College * \$ _awrence University \$ Northeast Wisconsin Technical College * \$ Silver Lake College \$ JW Green Bay \$ JW Oshkosh \$ Southwest Wisconsin Technical College * \$ JW Datateville \$ Viterbo College \$ Western Wisconsin Technical College * \$ Southwest Wisconsin Technical College * \$ Southwest Wisconsin Technical College * \$ JW Platteville \$ Viterbo College \$ Beloit College \$	4,742,933 \$436,302 \$649,333 \$440,550 \$669,484 2,547,264 9,098,069 \$82,763 \$93,952 \$936,705 \$550 \$513,667 \$697,970 1,151,268 \$1,100 1,564,974 \$338,154 1,295,721 2,421,245 6,467,332 \$466,621 1,693,059	4,701 372 876 547 859 2,047 7,874 43 45 1,333 1 665 306 1,482 1 707 194 1,095 2,002 5,499	\$1,009 \$1,173 \$741 \$805 \$779 \$1,244 \$1,155 \$1,925 \$2,088 \$703 \$550 \$772 \$2,281 \$777 \$1,100 \$2,214 \$1,743 \$1,183 \$1,209	6.48% 0.60% 0.89% 0.60% 0.92% 3.48% 12.44% 0.11% 0.13% 1.28% 0.00% 0.95% 1.57% 0.00% 2.14% 0.46%	\$4,845,182 \$436,302 \$650,458 \$440,550 \$671,045 \$2,646,827 \$9,426,162 \$85,013 \$93,952 \$938,955 \$550 \$513,667 \$748,220 \$1,152,860 \$1,100	4,798 372 877 547 861 2,141 8,141 46 45 1,335 1 665 351 1,484 1	\$1,010 \$1,173 \$742 \$805 \$779 \$1,236 \$1,158 \$1,848 \$2,088 \$703 \$550 \$772 \$2,132 \$777 \$1,100	6.30% 0.57% 0.85% 0.57% 0.87% 3.44% 12.26% 0.11% 0.12% 1.22% 0.00% 0.67% 0.97% 1.50%
College of the Menominee Nation\$Mid-State Technical College *\$Nicolet Area Technical College *\$Northcentral Technical College *\$JW Stevens Point\$Northeast\$Bellin College of Nursing\$Bellin College of Nursing\$Bellin / UWGB\$Fox Valley Technical College *\$Sill-Tech Academy of Hair Design\$_akeshore Technical College *\$_awrence University\$Northeast Wisconsin Technical College *\$Sillver Lake College\$JW Oshkosh\$Southwest\$Southwest\$Southwest Wisconsin Technical College *\$JW Platteville\$JW Platteville\$JW Platteville\$Southcentral\$Beloit College\$Slochcentral\$Seloit College\$Matison Area Technical College *\$Maison Area Technical College *\$Maranatha Baptist Bible College\$	\$436,302 \$649,333 \$440,550 \$669,484 2,547,264 9,098,069 \$82,763 \$93,952 \$936,705 \$550 \$513,667 \$697,970 1,151,268 \$1,100 1,564,974 \$338,154 1,295,721 2,421,245 6,467,332 \$466,621 1,693,059	372 876 547 859 2,047 7,874 43 45 1,333 1 665 306 1,482 1 707 194 1,095 2,002 5,499	\$1,173 \$741 \$805 \$779 \$1,244 \$1,155 \$1,925 \$2,088 \$703 \$550 \$772 \$2,281 \$777 \$1,100 \$2,214 \$1,743 \$1,183 \$1,209	0.60% 0.89% 0.60% 0.92% 3.48% 0.11% 0.13% 1.28% 0.00% 0.70% 0.95% 1.57% 0.00% 2.14% 0.46%	\$436,302 \$650,458 \$440,550 \$671,045 \$2,646,827 \$9,426,162 \$85,013 \$93,952 \$938,955 \$550 \$513,667 \$748,220 \$1,152,860 \$1,100	372 877 547 861 2,141 46 45 1,335 1 665 351 1,484 1	\$1,173 \$742 \$805 \$779 \$1,236 \$1,158 \$1,848 \$2,088 \$703 \$550 \$772 \$2,132 \$777 \$1,100	0.57% 0.85% 0.57% 0.87% 3.44% 12.26% 0.11% 0.12% 1.22% 0.00% 0.67% 0.97% 1.50%
Wid-State Technical College * \$ Nicolet Area Technical College * \$ Northcentral Technical College * \$ JW Stevens Point \$2 Northeast \$ Bellin College of Nursing \$ Bellin / UWGB \$ Fox Valley Technical College * \$ Sill-Tech Academy of Hair Design \$ Lakeshore Technical College * \$ awrence University \$ Northeast Wisconsin Technical College * \$ Sillver Lake College \$ JW Green Bay \$ JW Oshkosh \$ Southwest Wisconsin Technical College * \$ Southwest Wisconsin Technical College * \$ JW Platteville \$ JW Platteville \$ Vierbo College \$ Southwest Wisconsin Technical College * \$ Southeemetral \$ <tr< td=""><td>\$649,333 \$440,550 \$669,484 2,547,264 9,098,069 \$82,763 \$93,952 \$936,705 \$550 \$513,667 \$697,970 1,151,268 \$1,100 1,564,974 \$338,154 1,295,721 2,421,245 6,467,332 \$466,621 1,693,059</td><td>876 547 859 2,047 7,874 43 45 1,333 1 665 306 1,482 1 707 194 1,095 2,002 5,499</td><td>\$741 \$805 \$779 \$1,244 \$1,155 \$1,925 \$2,088 \$703 \$550 \$772 \$2,281 \$777 \$1,100 \$2,214 \$1,743 \$1,183 \$1,209</td><td>0.89% 0.60% 0.92% 3.48% 0.11% 0.13% 1.28% 0.00% 0.70% 0.95% 1.57% 0.00% 2.14% 0.46%</td><td>\$650,458 \$440,550 \$671,045 \$2,646,827 \$9,426,162 \$85,013 \$93,952 \$938,955 \$550 \$513,667 \$748,220 \$1,152,860 \$1,100</td><td>877 547 861 2,141 46 45 1,335 1 665 351 1,484 1</td><td>\$742 \$805 \$779 \$1,236 \$1,158 \$1,848 \$2,088 \$703 \$550 \$772 \$2,132 \$777 \$1,100</td><td>0.85% 0.57% 0.87% 3.44% 12.26% 0.11% 0.12% 1.22% 0.00% 0.67% 0.97% 1.50%</td></tr<>	\$649,333 \$440,550 \$669,484 2,547,264 9,098,069 \$82,763 \$93,952 \$936,705 \$550 \$513,667 \$697,970 1,151,268 \$1,100 1,564,974 \$338,154 1,295,721 2,421,245 6,467,332 \$466,621 1,693,059	876 547 859 2,047 7,874 43 45 1,333 1 665 306 1,482 1 707 194 1,095 2,002 5,499	\$741 \$805 \$779 \$1,244 \$1,155 \$1,925 \$2,088 \$703 \$550 \$772 \$2,281 \$777 \$1,100 \$2,214 \$1,743 \$1,183 \$1,209	0.89% 0.60% 0.92% 3.48% 0.11% 0.13% 1.28% 0.00% 0.70% 0.95% 1.57% 0.00% 2.14% 0.46%	\$650,458 \$440,550 \$671,045 \$2,646,827 \$9,426,162 \$85,013 \$93,952 \$938,955 \$550 \$513,667 \$748,220 \$1,152,860 \$1,100	877 547 861 2,141 46 45 1,335 1 665 351 1,484 1	\$742 \$805 \$779 \$1,236 \$1,158 \$1,848 \$2,088 \$703 \$550 \$772 \$2,132 \$777 \$1,100	0.85% 0.57% 0.87% 3.44% 12.26% 0.11% 0.12% 1.22% 0.00% 0.67% 0.97% 1.50%
Nicolet Area Technical College * \$ Northcentral Technical College * \$ JW Stevens Point \$ Northeast \$ Bellin College of Nursing \$ Bellin Lollege of Nursing \$ Bellin / UWGB \$ Fox Valley Technical College * \$ Sill-Tech Academy of Hair Design \$ Lakeshore Technical College * \$ Southeast Wisconsin Technical College * \$ Martin's School of Hair Design \$ Saint Norbert College \$ Silver Lake College \$ JW Oshkosh \$ Southwest \$ Southwest Wisconsin Technical College * \$ JW Platteville \$ JW Platteville \$ Vestern Wisconsin Technical College * \$ Southcentral \$ Seloit College \$ Baloit College \$ Slackhawk Technical College * \$ Stacknawk Technical College * \$ Stackhawk Technical College * \$ Marison Area Technical College * \$ </td <td>\$440,550 \$669,484 2,547,264 9,098,069 \$82,763 \$93,952 \$93,952 \$936,705 \$550 \$550 \$550 \$513,667 \$697,970 1,151,268 \$1,100 1,564,974 \$338,154 1,295,721 2,421,245 6,467,332 \$466,621 1,693,059</td> <td>547 859 2,047 7,874 43 45 1,333 1 665 306 1,482 1 707 194 1,095 2,002 5,499</td> <td>\$805 \$779 \$1,244 \$1,155 \$1,925 \$2,088 \$703 \$550 \$772 \$2,281 \$777 \$1,100 \$2,214 \$1,743 \$1,183 \$1,209</td> <td>0.60% 0.92% 3.48% 12.44% 0.11% 0.13% 1.28% 0.00% 0.70% 0.95% 1.57% 0.00% 2.14% 0.46%</td> <td>\$440,550 \$671,045 \$2,646,827 \$9,426,162 \$85,013 \$93,952 \$938,955 \$550 \$513,667 \$748,220 \$1,152,860 \$1,100</td> <td>547 861 2,141 46 45 1,335 1 665 351 1,484 1</td> <td>\$805 \$779 \$1,236 \$1,158 \$1,848 \$2,088 \$703 \$550 \$772 \$2,132 \$777 \$1,100</td> <td>0.57% 0.87% 3.44% 12.26% 0.11% 0.12% 1.22% 0.00% 0.67% 0.97% 1.50%</td>	\$440,550 \$669,484 2,547,264 9,098,069 \$82,763 \$93,952 \$93,952 \$936,705 \$550 \$550 \$550 \$513,667 \$697,970 1,151,268 \$1,100 1,564,974 \$338,154 1,295,721 2,421,245 6,467,332 \$466,621 1,693,059	547 859 2,047 7,874 43 45 1,333 1 665 306 1,482 1 707 194 1,095 2,002 5,499	\$805 \$779 \$1,244 \$1,155 \$1,925 \$2,088 \$703 \$550 \$772 \$2,281 \$777 \$1,100 \$2,214 \$1,743 \$1,183 \$1,209	0.60% 0.92% 3.48% 12.44% 0.11% 0.13% 1.28% 0.00% 0.70% 0.95% 1.57% 0.00% 2.14% 0.46%	\$440,550 \$671,045 \$2,646,827 \$9,426,162 \$85,013 \$93,952 \$938,955 \$550 \$513,667 \$748,220 \$1,152,860 \$1,100	547 861 2,141 46 45 1,335 1 665 351 1,484 1	\$805 \$779 \$1,236 \$1,158 \$1,848 \$2,088 \$703 \$550 \$772 \$2,132 \$777 \$1,100	0.57% 0.87% 3.44% 12.26% 0.11% 0.12% 1.22% 0.00% 0.67% 0.97% 1.50%
Northcentral Technical College * \$ JW Stevens Point \$2 Northeast \$2 Bellin College of Nursing \$2 Bellin College of Nursing \$2 Bellin College of Nursing \$2 Bellin / UWGB \$2 Fox Valley Technical College * \$2 Sill-Tech Academy of Hair Design \$2 Lakeshore Technical College * \$1 Awrence University \$2 Northeast Wisconsin Technical College * \$1 Martin's School of Hair Design \$1 Saint Norbert College \$1 Silver Lake College \$1 JW Green Bay \$1 JW Oshkosh \$2 Southwest \$1 Southwest Wisconsin Technical College * \$1 JW Platteville \$1 Viterbo College \$1 Southcentral \$1 Beloit College \$1 Balckhawk Technical College * \$1 Baloit Area Technical College * \$1 Madison Area Technical College * \$1 Madison Area Technical College * \$1	\$669,484 2,547,264 9,098,069 \$82,763 \$93,952 \$936,705 \$550 \$513,667 \$697,970 1,151,268 \$1,100 1,564,974 \$338,154 1,295,721 2,421,245 6,467,332 \$466,621 1,693,059	859 2,047 7,874 43 45 1,333 1 665 306 1,482 1 707 194 1,095 2,002 5,499	\$779 \$1,244 \$1,155 \$2,088 \$703 \$550 \$772 \$2,281 \$777 \$1,100 \$2,214 \$1,743 \$1,183 \$1,209	0.92% 3.48% 12.44% 0.11% 0.13% 1.28% 0.00% 0.70% 0.95% 1.57% 0.00% 2.14% 0.46%	\$671,045 \$2,646,827 \$9,426,162 \$85,013 \$93,952 \$938,955 \$550 \$513,667 \$748,220 \$1,152,860 \$1,100	861 2,141 46 45 1,335 1 665 351 1,484 1	\$779 \$1,236 \$1,158 \$1,848 \$2,088 \$703 \$550 \$772 \$2,132 \$777 \$1,100	0.87% 3.44% 12.26% 0.11% 0.12% 1.22% 0.00% 0.67% 0.97% 1.50%
JW Stevens Point \$2 Northeast \$5 Bellin College of Nursing \$3 Bellin College of Nursing \$3 Bellin / UWGB \$3 Fox Valley Technical College * \$5 Gill-Tech Academy of Hair Design \$4 _akeshore Technical College * \$5 _awrence University \$5 Northeast Wisconsin Technical College * \$1 Saint Norbert College \$1 Saint Norbert College \$1 Southwest Offeen Bay \$1 JW Oshkosh \$2 Southwest Wisconsin Technical College * \$1 JW Darkossh \$2 Southwest Wisconsin Technical College * \$1 JW Platteville \$1 Viterbo College \$1 Western Wisconsin Technical College * \$1 Southcentral \$1 Beloit College \$1 Backhawk Technical College * \$1 Backhawk Technical College * \$1 Maranatha Baptist Bible College \$1	2,547,264 9,098,069 \$82,763 \$93,952 \$936,705 \$550 \$513,667 \$697,970 1,151,268 \$1,100 1,564,974 \$338,154 1,295,721 2,421,245 6,467,332 \$466,621 1,693,059	2,047 7,874 43 45 1,333 1 665 306 1,482 1 707 194 1,095 2,002 5,499	\$1,244 \$1,155 \$1,925 \$2,088 \$703 \$550 \$772 \$2,281 \$777 \$1,100 \$2,214 \$1,743 \$1,183 \$1,209	3.48% 12.44% 0.11% 0.13% 1.28% 0.00% 0.70% 0.95% 1.57% 0.00% 2.14% 0.46%	\$2,646,827 \$9,426,162 \$85,013 \$93,952 \$938,955 \$550 \$513,667 \$748,220 \$1,152,860 \$1,100	2,141 8,141 46 45 1,335 1 665 351 1,484 1	\$1,236 \$1,158 \$1,848 \$2,088 \$703 \$550 \$772 \$2,132 \$777 \$1,100	3.44% 12.26% 0.11% 0.12% 1.22% 0.00% 0.67% 0.97% 1.50%
Northeast \$\$ Bellin College of Nursing \$ Bellin College of Nursing \$ Bellin / UWGB \$ Fox Valley Technical College * \$ Lakeshore Technical College * \$ _awrence University \$ Northeast Wisconsin Technical College * \$ _awrence University \$ Northeast Wisconsin Technical College * \$ Saint Norbert College \$ Silver Lake College \$ JW Green Bay \$ JW Oshkosh \$ Southwest \$ Southwest \$ JW La Crosse \$ JW Platteville \$ Viterbo College \$ Western Wisconsin Technical College * \$ Southcentral \$ Beloit College \$ Blackhawk Technical College * \$ Blackhawk Technical College * \$ Matioon Area Technical College * \$ Mation Area Technical College * \$	9,098,069 \$82,763 \$93,952 \$936,705 \$550 \$513,667 \$697,970 1,151,268 \$1,100 1,564,974 \$338,154 1,295,721 2,421,245 6,467,332 \$466,621 1,693,059	7,874 43 45 1,333 1 665 306 1,482 1 707 194 1,095 2,002 5,499	\$1,155 \$1,925 \$2,088 \$703 \$550 \$772 \$2,281 \$777 \$1,100 \$2,214 \$1,743 \$1,183 \$1,209	12.44% 0.11% 0.13% 1.28% 0.00% 0.70% 0.95% 1.57% 0.00% 2.14% 0.46%	\$9,426,162 \$85,013 \$93,952 \$938,955 \$550 \$513,667 \$748,220 \$1,152,860 \$1,100	8,141 46 45 1,335 1 665 351 1,484 1	\$1,158 \$1,848 \$2,088 \$703 \$550 \$772 \$2,132 \$777 \$1,100	12.26% 0.11% 0.12% 1.22% 0.00% 0.67% 0.97% 1.50%
Bellin College of Nursing S Bellin / UWGB S Fox Valley Technical College * \$ Gill-Tech Academy of Hair Design Lakeshore Technical College * \$ _awrence University \$ Northeast Wisconsin Technical College * \$1 Saint Norbert College \$1 Saint Norbert College \$1 Silver Lake College \$1 JW Oshkosh \$2 Southwest \$6 Southwest Wisconsin Technical College * \$1 JW Usconsin Technical College * \$1 JW La Crosse \$1 JW Lat Crosse \$1 JW Platteville \$1 Viterbo College \$1 Southwest Wisconsin Technical College * \$1 Southcentral \$1 Beloit College \$1 Slackhawk Technical College * \$1 Stagewood College \$1 Madison Area Technical College * \$1 Maranatha Baptist Bible College \$1	\$82,763 \$93,952 \$936,705 \$550 \$513,667 \$697,970 1,151,268 \$1,100 1,564,974 \$338,154 1,295,721 2,421,245 6,467,332 \$466,621 1,693,059	43 45 1,333 1 665 306 1,482 1 707 194 1,095 2,002 5,499	\$1,925 \$2,088 \$703 \$550 \$772 \$2,281 \$777 \$1,100 \$2,214 \$1,743 \$1,183 \$1,209	0.11% 0.13% 1.28% 0.00% 0.70% 0.95% 1.57% 0.00% 2.14% 0.46%	\$85,013 \$93,952 \$938,955 \$550 \$513,667 \$748,220 \$1,152,860 \$1,100	46 45 1,335 1 665 351 1,484 1	\$1,848 \$2,088 \$703 \$550 \$772 \$2,132 \$777 \$1,100	0.11% 0.12% 1.22% 0.00% 0.67% 0.97% 1.50%
Bellin / UWGB S Fox Valley Technical College * \$ Gill-Tech Academy of Hair Design s Lakeshore Technical College * \$.awrence University \$ Northeast Wisconsin Technical College * \$ Martin's School of Hair Design \$ Saint Norbert College \$ Silver Lake College \$ JW Green Bay \$ JW Oshkosh \$ Southwest \$ Southwest Wisconsin Technical College * \$ JW Dakosh \$ Southwest Wisconsin Technical College * \$ JW Platteville \$ Vierbo College \$ Vestern Wisconsin Technical College * \$ Southcentral \$ Beloit College \$ Backhawk Technical College * \$ Maranatha Baptist Bible College \$	\$93,952 \$936,705 \$550 \$513,667 \$697,970 1,151,268 \$1,100 1,564,974 \$338,154 1,295,721 2,421,245 6,467,332 \$466,621 1,693,059	45 1,333 1 665 306 1,482 1 707 194 1,095 2,002 5,499	\$2,088 \$703 \$550 \$772 \$2,281 \$777 \$1,100 \$2,214 \$1,743 \$1,183 \$1,209	0.13% 1.28% 0.00% 0.70% 0.95% 1.57% 0.00% 2.14% 0.46%	\$93,952 \$938,955 \$550 \$513,667 \$748,220 \$1,152,860 \$1,100	45 1,335 1 665 351 1,484 1	\$2,088 \$703 \$550 \$772 \$2,132 \$777 \$1,100	0.12% 1.22% 0.00% 0.67% 0.97% 1.50%
Fox Valley Technical College * \$ Sill-Tech Academy of Hair Design \$ Lakeshore Technical College * \$ Lawrence University \$ Northeast Wisconsin Technical College * \$ Martin's School of Hair Design \$ Saint Norbert College \$ Sillver Lake College \$ JW Green Bay \$ JW Oshkosh \$ Southwest \$ Southwest Wisconsin Technical College * \$ JW La Crosse \$ JW Hatteville \$ //iterbo College \$ Southwest Wisconsin Technical College * \$ Southcentral \$ Beloit College \$ Blackhawk Technical College * \$ Adaison Area Technical College * \$ Maranatha Baptist Bible College \$	\$936,705 \$550 \$513,667 \$697,970 1,151,268 \$1,100 1,564,974 \$338,154 1,295,721 2,421,245 6,467,332 \$466,621 1,693,059	1,333 1 665 306 1,482 1 707 194 1,095 2,002 5,499	\$703 \$550 \$772 \$2,281 \$777 \$1,100 \$2,214 \$1,743 \$1,183 \$1,209	1.28% 0.00% 0.70% 0.95% 1.57% 0.00% 2.14% 0.46%	\$938,955 \$550 \$513,667 \$748,220 \$1,152,860 \$1,100	1,335 1 665 351 1,484 1	\$703 \$550 \$772 \$2,132 \$777 \$1,100	1.22% 0.00% 0.67% 0.97% 1.50%
Sill-Tech Academy of Hair Design \$ Lakeshore Technical College * \$ Lawrence University \$ Northeast Wisconsin Technical College * \$1 Martin's School of Hair Design \$1 Saint Norbert College \$1 Silver Lake College \$1 JW Green Bay \$1 JW Oshkosh \$2 Southwest \$6 Southwest Wisconsin Technical College * \$1 JW La Crosse \$1 JW Platteville \$1 /iterbo College \$1 Southwest Wisconsin Technical College * \$1 Southcentral \$1 Beloit College \$1 Backhawk Technical College * \$1 Mariason Area Technical College * \$1 Maranatha Baptist Bible College \$1	\$550 \$513,667 \$697,970 1,151,268 \$1,100 1,564,974 \$338,154 1,295,721 2,421,245 6,467,332 \$466,621 1,693,059	1 665 306 1,482 1 707 194 1,095 2,002 5,499	\$550 \$772 \$2,281 \$777 \$1,100 \$2,214 \$1,743 \$1,183 \$1,209	0.00% 0.70% 0.95% 1.57% 0.00% 2.14% 0.46%	\$550 \$513,667 \$748,220 \$1,152,860 \$1,100	1 665 351 1,484 1	\$550 \$772 \$2,132 \$777 \$1,100	0.00% 0.67% 0.97% 1.50%
Lakeshore Technical College * \$ Lawrence University \$ Northeast Wisconsin Technical College * \$1 Martin's School of Hair Design \$1 Saint Norbert College \$1 Silver Lake College \$1 JW Green Bay \$1 JW Oshkosh \$2 Southwest \$6 Southwest Wisconsin Technical College * \$1 JW La Crosse \$1 JW Platteville \$1 Viterbo College \$1 Southwest Wisconsin Technical College * \$1 Southcollege \$1 Western Wisconsin Technical College * \$1 Southcentral \$1 Beloit College \$1 Blackhawk Technical College * \$1 Adaison Area Technical College * \$1 Maranatha Baptist Bible College \$1	\$513,667 \$697,970 1,151,268 \$1,100 1,564,974 \$338,154 1,295,721 2,421,245 6,467,332 \$466,621 1,693,059	665 306 1,482 1 707 194 1,095 2,002 5,499	\$772 \$2,281 \$777 \$1,100 \$2,214 \$1,743 \$1,183 \$1,209	0.70% 0.95% 1.57% 0.00% 2.14% 0.46%	\$513,667 \$748,220 \$1,152,860 \$1,100	665 351 1,484 1	\$772 \$2,132 \$777 \$1,100	0.67% 0.97% 1.50%
Lawrence University \$ Northeast Wisconsin Technical College * \$1 Martin's School of Hair Design \$1 Saint Norbert College \$1 Silver Lake College \$1 JW Green Bay \$1 JW Oshkosh \$2 Southwest \$6 Southwest Wisconsin Technical College * \$1 JW La Crosse \$1 JW Platteville \$1 Vierbo College \$1 Southcentral \$1 Beloit College \$1 Blackhawk Technical College * \$1 Addison Area Technical College * \$1 Maranatha Baptist Bible College \$1	\$697,970 1,151,268 \$1,100 1,564,974 \$338,154 1,295,721 2,421,245 6,467,332 \$466,621 1,693,059	306 1,482 1 707 194 1,095 2,002 5,499	\$2,281 \$777 \$1,100 \$2,214 \$1,743 \$1,183 \$1,209	0.95% 1.57% 0.00% 2.14% 0.46%	\$748,220 \$1,152,860 \$1,100	351 1,484 1	\$2,132 \$777 \$1,100	0.97% 1.50%
Northeast Wisconsin Technical College * \$1 Martin's School of Hair Design \$1 Saint Norbert College \$1 Silver Lake College \$1 Silver Lake College \$1 JW Green Bay \$1 JW Oshkosh \$2 Southwest \$6 Southwest Wisconsin Technical College * \$1 JW Platteville \$1 JW Platteville \$1 Western Wisconsin Technical College * \$1 Southcentral \$1 Beloit College \$1 Backhawk Technical College * \$1 Madison Area Technical College * \$1 Maranatha Baptist Bible College \$1	1,151,268 \$1,100 1,564,974 \$338,154 1,295,721 2,421,245 6,467,332 \$466,621 1,693,059	1,482 1 707 194 1,095 2,002 5,499	\$777 \$1,100 \$2,214 \$1,743 \$1,183 \$1,209	1.57% 0.00% 2.14% 0.46%	\$1,152,860 \$1,100	1,484 1	\$777 \$1,100	1.50%
Martin's School of Hair Design \$1 Saint Norbert College \$1 Silver Lake College \$1 Silver Lake College \$1 JW Green Bay \$1 JW Oshkosh \$2 Southwest \$6 Southwest Wisconsin Technical College * \$1 JW Platteville \$1 JW Platteville \$1 Western Wisconsin Technical College * \$1 Southcentral \$1 Beloit College \$1 Backhawk Technical College * \$1 Salgewood College \$1 Madison Area Technical College * \$1 Maranatha Baptist Bible College \$1	\$1,100 1,564,974 \$338,154 1,295,721 2,421,245 6,467,332 \$466,621 1,693,059	1 707 194 1,095 2,002 5,499	\$1,100 \$2,214 \$1,743 \$1,183 \$1,209	0.00% 2.14% 0.46%	\$1,100	1	\$1,100	
Saint Norbert College \$1 Silver Lake College \$1 Silver Lake College \$1 JW Green Bay \$1 JW Oshkosh \$2 Southwest \$6 Southwest Wisconsin Technical College * \$1 JW Platteville \$1 JW Platteville \$1 Vestern Wisconsin Technical College * \$1 Southcentral \$1 Beloit College \$1 Backhawk Technical College * \$2 Edgewood College \$1 Madison Area Technical College * \$1 Maranatha Baptist Bible College \$1	1,564,974 \$338,154 1,295,721 2,421,245 6,467,332 \$466,621 1,693,059	707 194 1,095 2,002 5,499	\$2,214 \$1,743 \$1,183 \$1,209	2.14% 0.46%				
Silver Lake College JW Green Bay JW Oshkosh Southwest Southwest Wisconsin Technical College * JW La Crosse JW Platteville Viterbo College Nestern Wisconsin Technical College * Southcentral Beloit College Slackhawk Technical College * Sdgewood College Madison Area Technical College * Maranatha Baptist Bible College	\$338,154 1,295,721 2,421,245 6,467,332 \$466,621 1,693,059	194 1,095 2,002 5,499	\$1,743 \$1,183 \$1,209	0.46%	ψ1,000,100	110	5Z 119	2.13%
JW Green Bay \$1 JW Oshkosh \$2 Southwest \$6 Southwest Wisconsin Technical College * \$1 JW La Crosse \$1 JW Platteville \$1 /viterbo College \$1 Nestern Wisconsin Technical College * \$1 Southcentral \$1 Beloit College \$ Blackhawk Technical College * \$1 Sdgewood College \$1 Madison Area Technical College * \$1 Maranatha Baptist Bible College \$1	1,295,721 2,421,245 6,467,332 \$466,621 1,693,059	1,095 2,002 5,499	\$1,183 \$1,209		\$391,531	205	\$1,910	0.51%
JW Oshkosh \$2 Southwest \$6 Southwest Wisconsin Technical College * \$1 JW La Crosse \$1 JW Platteville \$1 /viterbo College \$1 Nestern Wisconsin Technical College * \$1 Southcentral \$1 Beloit College \$ Blackhawk Technical College * \$1 Edgewood College \$1 Madison Area Technical College * \$1 Maranatha Baptist Bible College \$1	2,421,245 6,467,332 \$466,621 1,693,059	2,002 5,499	\$1,209	1.77%	\$1,364,002	1,162	\$1,910	1.77%
Southwest \$6 Southwest Wisconsin Technical College * \$1 JW La Crosse \$1 JW Platteville \$1 /iterbo College \$1 Nestern Wisconsin Technical College * \$1 Southcentral \$1 Beloit College \$1 Baloit College \$1 Slackhawk Technical College * \$1 Edgewood College \$1 Madison Area Technical College * \$1 Maranatha Baptist Bible College \$1	6,467,332 \$466,621 1,693,059	5,499		3.31%	\$1,304,002 \$2,498,212	2,073	\$1,205	3.25%
Southwest Wisconsin Technical College * \$ JW La Crosse \$1 JW Platteville \$1 /iterbo College \$1 Nestern Wisconsin Technical College * \$1 Southcentral \$1 Beloit College \$1 Balackhawk Technical College * \$ Edgewood College \$1 Madison Area Technical College * \$1 Maranatha Baptist Bible College \$1	\$466,621 1,693,059		\$1,176	8.84%	\$6,721,015	5,736	\$1,203 \$1,172	8.74%
JW La Crosse \$1 JW Platteville \$1 JW Platteville \$1 Viterbo College \$1 Nestern Wisconsin Technical College * \$1 Southcentral \$1 Beloit College \$ Blackhawk Technical College * \$ Edgewood College \$1 Madison Area Technical College * \$1 Maranatha Baptist Bible College \$1	1,693,059	005	\$771	0.64%	\$466,621	605	\$771	0.61%
JW Platteville \$1 /iterbo College \$1 Nestern Wisconsin Technical College * \$1 Southcentral \$1 Beloit College \$ Blackhawk Technical College * \$ Edgewood College \$1 Madison Area Technical College * \$1 Maranatha Baptist Bible College \$1		1,382	\$1,225	2.31%	\$400,021 \$1,857,868	1,532	\$1,213	2.42%
//iterbo College \$1 Nestern Wisconsin Technical College * \$1 Southcentral \$1 Beloit College \$ Blackhawk Technical College * \$ Edgewood College \$1 Madison Area Technical College * \$1 Maranatha Baptist Bible College \$1	1,303,903	1,362	\$1,223 \$1,243	2.31%	\$1,661,339	1,350	\$1,213	2.42%
Western Wisconsin Technical College * \$1 Southcentral \$1 Beloit College \$ Blackhawk Technical College * \$ Edgewood College \$1 Madison Area Technical College * \$1 Maranatha Baptist Bible College \$1	1,580,461	778	\$2,031	2.17%	\$1,593,961	791	\$2,015	2.10%
Southcentral \$1 Beloit College \$ Blackhawk Technical College * \$ Edgewood College \$1 Madison Area Technical College * \$1 Maranatha Baptist Bible College \$1	1,141,226	1,458	\$783	1.56%		1,458	\$783	1.48%
Beloit College \$ Blackhawk Technical College * \$ Edgewood College \$1 Madison Area Technical College * \$1 Maranatha Baptist Bible College \$1	1,141,220 2,634,190	10,441	\$1,210	17.27%	\$1,141,226 \$14,450,031	12,092	\$1,195	18.80%
Blackhawk Technical College * \$ Edgewood College \$1 Madison Area Technical College * \$1 Maranatha Baptist Bible College \$1	\$269,580	119	\$2,265	0.37%	\$282,518	131	\$1,1 5 5 \$2,157	0.37%
Edgewood College \$1 Madison Area Technical College * \$1 Maranatha Baptist Bible College \$	\$638,145	799	\$799	0.87%	\$639,131	800	\$799	0.83%
Madison Area Technical College * \$1 Maranatha Baptist Bible College \$	1,255,199	614	\$2,044	1.72%	\$1,274,762	628	\$2,030	1.66%
Varanatha Baptist Bible College \$		2,203	\$724	2.18%	\$1,597,120	2,205	\$724	2.08%
	1,594,952 \$223,900	2,203		0.31%	\$232,900	2,205	\$724 \$1,563	0.30%
	1,486,063	736	\$1,588 \$2,019	2.03%	\$232,900 \$1,488,875	739		1.94%
-	\$563,784	787	\$716	0.77%	\$563,784	787	\$2,015 \$716	0.73%
5	\$868,046	392	\$2,214	1.19%	\$901,796	422		1.17%
	3,531,007		\$2,214 \$1,224	4.83%	\$5,192,881	422 4,407	\$2,137	
	2,203,514	2,884 1,766			\$2,276,264	4,407	\$1,178 \$1,248	6.76% 2.06%
		-	\$1,248	3.01%			\$1,248	2.96%
•	28,228,083	20,806	\$1,357	38.59%	\$29,094,877	21,393	\$1,360 ©1 797	37.86%
3	2,158,665	1,210	\$1,784 \$1,508	2.95%	\$2,192,040 \$1,007,168	1,227	\$1,787 \$1,502	2.85%
-	1,089,543 1,707,668	682 846	\$1,598 \$2,019	1.49% 2.33%	\$1,097,168 \$1,742,704	689 877	\$1,592 \$1,087	1.43% 2.27%
•		846 379	\$2,019 \$2,077	2.33% 1.08%	\$1,742,794 \$798,387		\$1,987 \$2,052	
0 0	\$787,137 1,303,774	379 648	\$2,077 \$2,012	1.08%	\$798,387 \$1,324,386	389 665	\$2,052 \$1,992	1.04% 1.72%
			\$2,012 \$734	1.39%		1,388	\$734	1.33%
	1,018,979	1,388		1.08%	\$1,018,979 \$706,226			
5	\$789,476	423	\$1,866 \$2,424		\$796,226	429	\$1,856 \$2,042	1.04%
	3,386,878	1,587 5,551	\$2,134 \$816	4.63%	\$3,553,367 \$4,537,748	1,739	\$2,043 \$816	4.62%
3	4,531,350	5,551 267	\$816 \$2,115	6.19% 0.77%	\$4,537,748 \$565,716	5,558	\$816 \$2,111	5.90% 0.74%
5	\$564,591	267 694	\$2,115 \$2,147	0.77%	\$565,716 \$1,536,067	268 737	\$2,111 \$2,085	0.74%
o o o	1,490,092 \$0	694	\$2,147 \$0	2.04%	\$1,536,967 \$220,750	737	\$2,085 \$2,664	2.00%
Allwaukee Teacher Education Center	\$0 * 976 729	0	\$0 \$1 965	0.00%	\$239,750 \$992,175	90 475	\$2,664 \$1,850	0.31%
, ,	\$876,738 5 952 112	470	\$1,865 \$1,202	1.20%	\$883,175	475	\$1,859 \$1,208	1.15%
	5,852,112	4,530	\$1,292 \$1,225	8.00%	\$6,082,219 \$1,626,701	4,685	\$1,298 \$1,222	7.91%
	1,605,721	1,203	\$1,335	2.19%	\$1,636,721	1,229	\$1,332	2.13%
	\$470,509	652	\$722	0.64%	\$470,509	652	\$722	0.61%
	\$594,850	276	\$2,155	0.81%	\$618,725	296	\$2,090	0.81%
	3,167,972	2,597	\$1,220	4.33%	\$3,183,724	2,613	\$1,218	4.14%
	\$16,200	9	\$1,800	0.02%	\$61,200	14	\$4,371	0.08%
	\$5,400	3	\$1,800	0.01%	\$5,400	3	\$1,800	0.01%
Northern Illinois University, DeKalb, IL	\$0	0	\$0	0.00%	\$45,000	5	\$9,000	0.06%
Rochester Institute of Technology, Rochester, NY STOTAL \$7	\$10,800	6 60,035	\$1,800 \$1,219	0.01% 100.00%	\$10,800 \$76,856,149	6 63,147	\$1,800 \$1,217	0.01% 100.00%

2003-2004 ACADEMIC EXCELLENCE SCHOLARSHIP

	DOLLARS	NUMBER OF	AVERAGE	PERCENTAGE OF
COLLEGES OR UNIVERSITIES	SPENT	SCHOLARS	AWARD	TOTAL DOLLARS SPENT
ALVERNO COLLEGE	\$3,375	3	\$1,125	0.11%
BELOIT COLLEGE	\$12,938	12	\$1,078	0.41%
BELLIN COLLEGE	\$2,250	3	\$750	0.07%
	\$986 \$5.005	1 5	\$986	0.03%
CARDINAL STRITCH UNIVERSITY CARROLL COLLEGE	\$5,625 \$32,626	5 30	\$1,125 \$1,088	0.18% 1.04%
CARROLL COLLEGE	\$32,020 \$11,250	30 10	\$1,000 \$1,125	0.36%
CARTHAGE COLLEGE CHIPPEWA VALLEY TECHNICAL COLLEGE	\$924	1	\$1,125 \$924	0.03%
CONCORDIA UNIVERSITY	\$924 \$16,312	15	\$924 \$1,087	0.52%
EDGEWOOD COLLEGE	\$9,563	10	\$956	0.32%
FOX VALLEY TECHNICAL COLLEGE	\$2,250	2	\$1,125	0.07%
INDIANHEAD TECHNICAL COLLEGE	\$4,500	4	\$1,125	0.14%
LAKELAND COLLEGE	\$6,750	6	\$1,125	0.21%
LAWRENCE UNIVERSITY	\$50,250	45	\$1,117	1.60%
MADISON AREA TECHNICAL COLLEGE	\$2,168	2	\$1,084	0.07%
MARANATHA COLLEGE	\$9,000	8	\$1,125	0.29%
MARIAN COLLEGE	\$2,812	3	\$937	0.09%
MARQUETTE UNIVERSITY	\$161,489	150	\$1,077	5.14%
MIDSTATE TECHNICAL COLLEGE	\$1,125	1	\$1,125	0.04%
MILWAUKEE AREA TECHNICAL COLLEGE	\$6,398	7	\$914	0.20%
MILWAUKEE INSTITUTE OF ART AND DESIGN	\$1,125	1	\$1,125	0.04%
MILWAUKEE SCHOOL OF ENGINEERING	\$46,875	43	\$1,090	1.49%
MOUNT MARY COLLEGE	\$3,937	4	\$984	0.13%
NORTHCENTRAL TECHNICAL COLLEGE	\$1,561	2	\$781	0.05%
NORTHEAST TECHNICAL COLLEGE	\$1,592	2	\$796	0.05%
NORTHLAND COLLEGE	\$8,438	8	\$1,055	0.27%
RIPON COLLEGE	\$33,750	30	\$1,125	1.07%
ST NORBERT COLLEGE	\$73,126	66	\$1,108	2.33%
UW COLLEGES	\$15,752	16	\$985	0.50%
UW EAU CLAIRE	\$162,000	148	\$1,095	5.15%
UW GREEN BAY	\$68,281	67	\$1,019	2.17%
UW LA CROSSE	\$164,809	150	\$1,099	5.24%
UW MADISON	\$1,647,592	1,517	\$1,086	52.39%
UW MILWAUKEE	\$113,777	107	\$1,063	3.62%
UW OSHKOSH	\$76,967	71	\$1,084	2.45%
UW PARKSIDE	\$24,750	23	\$1,076	0.79%
	\$75,374	74	\$1,019	2.40%
	\$53,438	49	\$1,091	1.70%
UW STEVENS POINT	\$99,563 \$20,250	94	\$1,059 \$1,045	3.17%
UW STOUT UW SUPERIOR	\$29,250 \$15,750	28 14	\$1,045 \$1,125	0.93%
UW WHITEWATER	\$15,750 \$49,500	47	\$1,125 \$1,053	0.50% 1.57%
VITERBO COLLEGE	\$49,500 \$13,500	47 13	\$1,053 \$1,038	0.43%
WISCONSIN LUTHERAN COLLEGE	\$13,500 \$21,375	13	\$1,038 \$1,125	0.43%
TOTAL	\$3,144,673	2,911	\$1,125	100.00%
	ψJ, I TT, U/ J	2,311	ψ1,000	100.00 /0

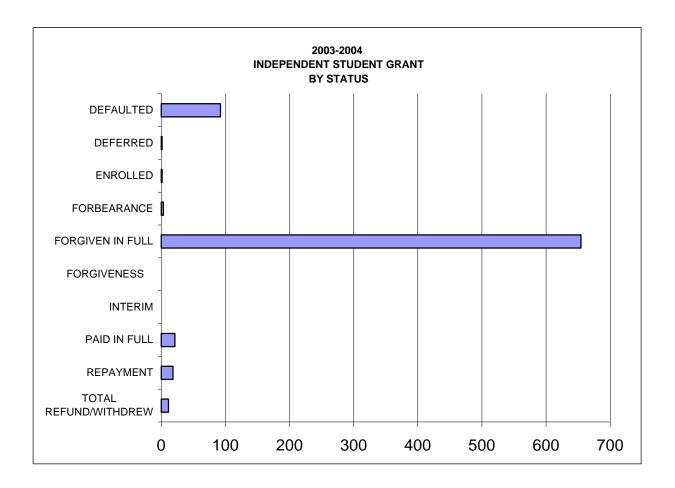
2003-2004 ACADEMIC EXCELLENCE SCHOLARSHIP

		INDEPENDENT		PERCENTAGE OF
YEAR IN SCHOOL	UW SYSTEM	COLLEGES/UNIVERSITIES	WTC SYSTEM	TOTAL DOLLARS SPENT
FRESHMEN	651	131	9	27.17%
SOPHOMORES	599	114	11	24.87%
JUNIORS	582	113	1	23.91%
SENIORS	573	126	1	23.26%
TOTAL	2,405	484	22	100.00%
SECTOR	DOLLARS SPENT	NUMBER OF AWARDS	AVERAGE AWARD	PERCENTAGE OF TOTAL DOLLARS SPENT
INDEPENDENT COLLEGES/UNIVERSITIES	\$526,366	484	\$1,088	16.74%
UW SYSTEM	\$2,596,803	2,405	\$1,080	82.58%
WTC SYSTEM	\$21,504	22	\$977	0.68%
WISCONSIN TRIBAL COLLEGES	\$0	0	\$0	0.00%
TOTAL	\$3,144,673	2,911	\$1,080	100.00%



2003-2004 INDEPENDENT STUDENT GRANT

	NUMBER OF	PERCENTAGE
STATUS OF RECIPIENTS	RECIPIENTS	OF RECIPIENTS
DEFAULTED	92	11.49%
DEFERRED	1	0.12%
ENROLLED	1	0.12%
FORBEARANCE	3	0.37%
FORGIVENESS	0	0.00%
FORGIVEN IN FULL	654	81.65%
INTERIM	0	0.00%
PAID IN FULL	21	2.62%
REPAYMENT	18	2.25%
TOTAL REFUND/WITHDREW	11	1.37%
TOTAL	801	100.00%

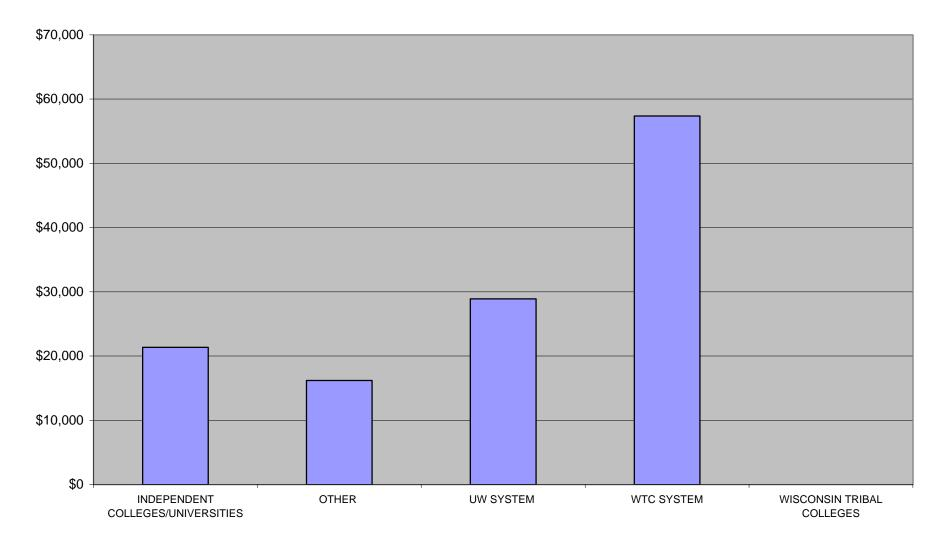


2003-2004 HANDICAPPED STUDENT GRANT

	DOLLARS	NUMBER	AVERAGE	PERCENTAGE
COLLEGE OR UNIVERSITY	SPENT	OF AWARDS	AWARD	OF DOLLARS SPENT
BLACKHAWK TECHNICAL COLLEGES	\$1,800	1	\$1,800	1.45%
CARROLL COLLEGE	\$1,800	1	\$1,800	1.45%
CARTHAGE COLLEGE	\$1,800	1	\$1,800	1.45%
CHIPPEWA VALLEY TECHNICAL COLLEGE	\$7,476	5	\$1,495	6.04%
CONCORDIA UNIVERSITY	\$3,600	2	\$1,800	2.91%
FOX VALLEY TECHINICAL COLLEGE	\$2,700	2	\$1,350	2.18%
GALLAUDET UNIVERSITY	\$5,400	3	\$1,800	4.36%
MADISON AREA TECHNICAL COLLEGE	\$3,600	2	\$1,800	2.91%
MARANATHA BIBLE COLLEGE	\$1,800	1	\$1,800	1.45%
MARIAN COLLEGE	\$3,600	2	\$1,800	2.91%
MID-STATE TECHNICAL COLLEGE	\$1,800	1	\$1,800	1.45%
MILWAUKEE AREA TECHNICAL COLLEGE	\$13,453	9	\$1,495	10.87%
MILWAUKEE SCHOOL OF ENGINEERING	\$862	1	\$862	0.70%
MORAINE PARK TECHNICAL COLLEGE	\$1,800	1	\$1,800	1.45%
MT MARY COLLEGE	\$1,800	1	\$1,800	1.45%
NORTHCENTRAL TECHNICAL COLLEGE	\$14,836	10	\$1,484	11.98%
NORTHEAST WISCONSIN TECHNICAL COLLEGE	\$3,600	2	\$1,800	2.91%
ROCHESTER TECHNICAL & VOCATIONAL INST.	\$10,800	6	\$1,800	8.72%
UW EAU CLAIRE	\$1,800	1	\$1,800	1.45%
UW GREEN BAY	\$1,800	1	\$1,800	1.45%
UW MADISON	\$1,800	1	\$1,800	1.45%
UW MILWAUKEE	\$9,285	6	\$1,548	7.50%
UW OSHKOSH	\$3,600	2	\$1,800	2.91%
UW STEVENS POINT	\$5,400	3	\$1,800	4.36%
UW STOUT	\$3,600	2	\$1,800	2.91%
UW WHITEWATER	\$1,613	1	\$1,613	1.30%
VITERBO COLLEGE	\$2,475	2	\$1,238	2.00%
WAUKESHA COUNTY TECHNICAL COLLEGES	\$2,700	2	\$1,350	2.18%
WESTERN WISCONSIN TECHNICAL COLLEGE	\$3,600	2	\$1,800	2.91%
WISCONSIN LUTHERAN COLLEGE	\$3,600	2	\$1,800	2.91%
TOTAL	\$123,800	76	\$1,629	100.00%

	DOLLARS	NUMBER	AVERAGE	PERCENTAGE
SECTOR	SPENT	OF AWARDS	AWARD	OF DOLLARS SPENT
INDEPENDENT COLLEGES/UNIVERSITIES	\$21,337	13	\$1,641	17.24%
OTHER	\$16,200	9	\$1,800	13.09%
UW SYSTEM	\$28,898	17	\$1,700	23.34%
WTC SYSTEM	\$57,365	37	\$1,550	46.34%
WISCONSIN TRIBAL COLLEGES	\$0	0	\$0	0.00%
TOTAL	\$123,800	76	\$1,629	100.00%

HANDICAPPED GRANT SPENT BY SECTOR 2003-04

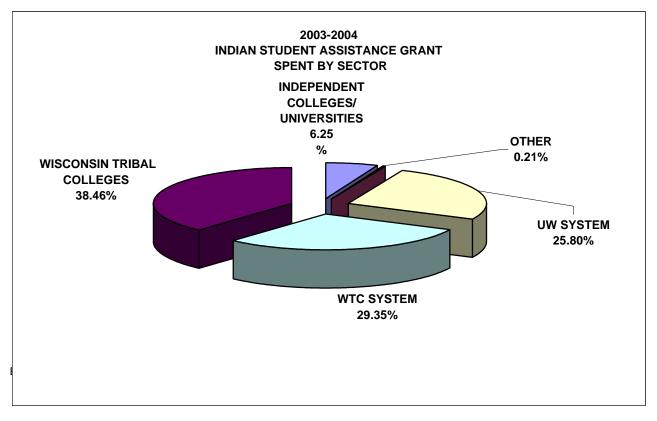


2003-2004 INDIAN STUDENT ASSISTANCE GRANT

		NUMBER OF	AVERAGE	PERCENTAGE
COLLEGE OR UNIVERSITY	SPENT	AWARDS	_	OF DOLLARS SPENT
ALVERNO COLLEGE	\$8,800	10	\$880	1.13%
BLACKHAWK TECHNICAL COLLEGE	\$1,100	1	\$1,100	0.14%
CARDINAL STRITCH UNIVERSITY	\$6,050	6	\$1,008	0.78%
CHIPPEWA VALLEY TECHNICAL COLLEGE	\$8,800	10	\$880	1.13%
COLLEGE OF THE MENOMINEE NATION	\$165,550	175	\$946	21.30%
CONCORDIA UNIVERSITY	\$1,100	1	\$1,100	0.14%
FOX VALLEY TECHNICAL COLLEGE	\$7,700	8	\$963	0.99%
GILL TECHNICAL INSTITUTE	\$550	1	\$550	0.07%
INDIANHEAD TECHNICAL COLLEGE	\$31,209	35	\$892	4.01%
LAKELAND COLLEGE	\$7,150	7	\$1,021	0.92%
LAKESHORE TECHNICAL COLLEGE	\$2,200	2	\$1,100	0.28%
LAC COURTE OREILLES	\$133,445	146	\$914	17.17%
MADISON AREA TECHNICAL COLLEGE	\$14,300	15	\$953	1.84%
MARANATHA COLLEGE	\$500	1	\$500	0.06%
MARIAN COLLEGE	\$1,100	1	\$1,100	0.14%
MARQUETTE UNIVERSITY	\$4,400	4	\$1,100	0.57%
MARTIN SCHOOL OF HAIR - MANITOWOC	\$1,100	1	\$1,100	0.14%
MIDSTATE TECHNICAL COLLEGE	\$4,950	6	\$825	0.64%
MILWAUKEE AREA TECHNICAL COLLEGE	\$69,456	91	\$763	8.94%
MILWAUKEE INSTITUTE OF ART AND DESIGN	\$1,100	1	\$1,100	0.14%
MILWAUKEE SCHOOL OF ENGINEERING	\$1,467	2	\$734	0.19%
MORAINE PARK TECHNICAL COLLEGE	\$4,950	6	\$825	0.64%
MT MARY COLLEGE	\$3,300	3	\$1,100	0.42%
NICOLET TECHNICAL COLLEGE	\$18,401	23	\$800	2.37%
NORTHCENTRAL TECHNICAL COLLEGE	\$7,150	8	\$894	0.92%
NORTHEAST WISCONSIN TECHNICAL COLLEGE	\$52,250	59	\$886	6.72%
NORTHLAND COLLEGE	\$4,400	4	\$1,100	0.57%
RIPON COLLEGE	\$2,200	2	\$1,100	0.28%
SILVER LAKE COLLEGE	\$3,850	4	\$963	0.50%
UW COLLEGES	\$11,550	12	\$963	1.49%
UW EAU CLAIRE	\$9,900	10	\$990	1.27%
UW GREEN BAY	\$20,105	23	\$874	2.59%
UW LA CROSSE	\$13,185	14	\$942	1.70%
UW MADISON	\$18,700	18	\$1,039	2.41%
UW MILWAUKEE	\$36,300	41	\$885	4.67%
UW OSHKOSH	\$25,313	28	\$904	3.26%
UW PARKSIDE	\$3,300	3	\$1,100	0.42%
UW PLATTEVILLE	\$2,200	2	\$1,100	0.28%
UW RIVER FALLS	\$4,400	4	\$1,100	0.57%
UW STEVENS POINT	\$24,200	26	\$931	3.11%
UW STOUT	\$11,000	11	\$1,000	1.42%
UW SUPERIOR	\$8,250	9	\$917	1.06%
UW WHITEWATER	\$12,110	12	\$1,009	1.56%
VITERBO UNIVERSITY	\$2,613	3	\$871	0.34%
WESTERN WISCONSIN TECHNICAL COLLEGE	\$5,674	6	\$946	0.73%
TOTAL	\$777,328	855	\$909	100.00%

2003-2004 INDIAN STUDENT ASSISTANCE GRANT

	DOLLARS	NUMBER OF	AVERAGE	PERCENTAGE
SECTOR	SPENT	AWARDS	AWARD	OF DOLLARS SPENT
INDEPENDENT COLLEGES/UNIVERSITIES	\$48,030	49	\$980	6.18%
OTHER	\$1,650	2	\$825	0.21%
UW SYSTEM	\$200,513	213	\$941	25.80%
WTC SYSTEM	\$228,140	270	\$845	29.35%
WISCONSIN TRIBAL COLLEGES	\$298,995	321	\$931	38.46%
TOTAL	\$777,328	855	\$909	100.00%



	DOLLARS	NUMBER OF	AVERAGE	PERCENTAGE
TOP FIVE COLLEGES/UNIVERSITIES	SPENT	AWARDS	AWARD	OF DOLLARS SPENT
COLLEGE OF THE MENOMINEE NATION	\$165,550	175	\$946	21.30%
LAC COURTE OREILLES	\$133,445	146	\$914	17.17%
MILWAUKEE AREA TECHNICAL COLLEGE	\$69,456	91	\$763	8.94%
NORTHEAST WISCONSIN TECHNICAL COLLEGE	\$52,250	59	\$886	6.72%
UW MILWAUKEE	\$36,300	41	\$885	4.67%
	\$457,001	512	\$772	58.80%

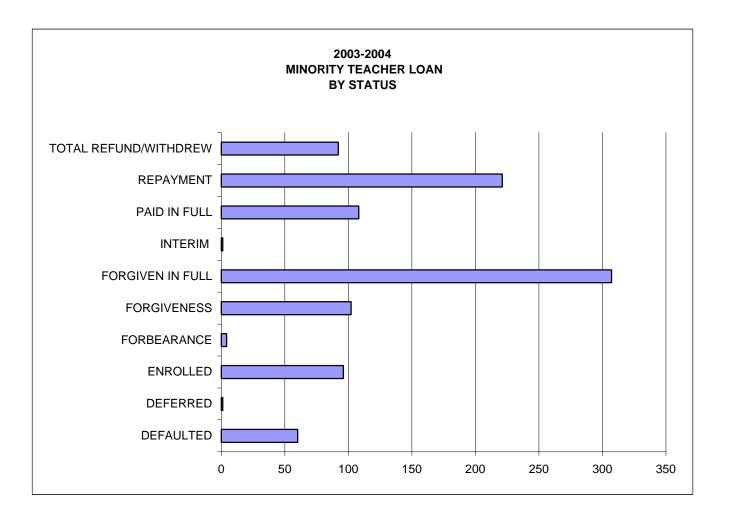
2003-2004 MINORITY TEACHER LOAN

	DOLLARS	NUMBER	AVERAGE	PERCENTAGE OF
COLLEGE OR UNIVERSITY	SPENT	OF AWARDS	AWARD	DOLLARS SPENT
ALVERNO COLLEGE	\$30,000	14	\$2,143	13.32%
CARDINAL STRITCH UNIVERSITY	\$2,000	2	\$1,000	0.89%
CARROLL COLLEGE	\$2,500	1	\$2,500	1.11%
CONCORDIA UNIVERSITY	\$4,300	2	\$2,150	1.91%
EDGEWOOD COLLEGE	\$10,000	4	\$2,500	4.44%
MARQUETTE UNIVERSITY	\$5,000	2	\$2,500	2.22%
MOUNT MARY COLLEGE	\$2,500	1	\$2,500	1.11%
SILVER LAKE COLLEGE	\$6,250	3	\$2,083	2.78%
UW MADISON	\$14,282	6	\$2,380	6.34%
UW MILWAUKEE	\$116,330	48	\$2,424	51.67%
UW PARKSIDE	\$6,250	3	\$2,083	2.78%
UW WHITEWATER	\$23,250	11	\$2,114	10.33%
WISCONSIN LUTHERAN COLLEGE	\$2,500	1	\$2,500	1.11%
TOTAL	\$225,162	98	\$2,298	100.00%

	DOLLARS	NUMBER	AVERAGE	PERCENTAGE OF
SECTOR	SPENT	OF AWARDS	AWARD	DOLLARS SPENT
INDEPENDENT COLLEGES/UNIVERSITIES	\$65,050	30	\$2,168	28.89%
UW SYSTEM	\$160,112	68	\$2,355	71.11%
TOTAL	\$225,162	98	\$2,298	100.00%

2003-2004 MINORITY TEACHER LOAN

	NUMBER	PERCENTAGE
STATUS OF RECIPIENTS	OF RECIPIENTS	OF RECIPIENTS
DEFAULTED	60	6.05%
DEFERRED	1	0.10%
ENROLLED	96	9.68%
FORBEARANCE	4	0.40%
FORGIVENESS	102	10.28%
FORGIVEN IN FULL	307	30.95%
INTERIM	1	0.10%
PAID IN FULL	108	10.89%
REPAYMENT	221	22.28%
TOTAL REFUND/WITHDREW	92	9.27%
TOTAL	992	100.00%



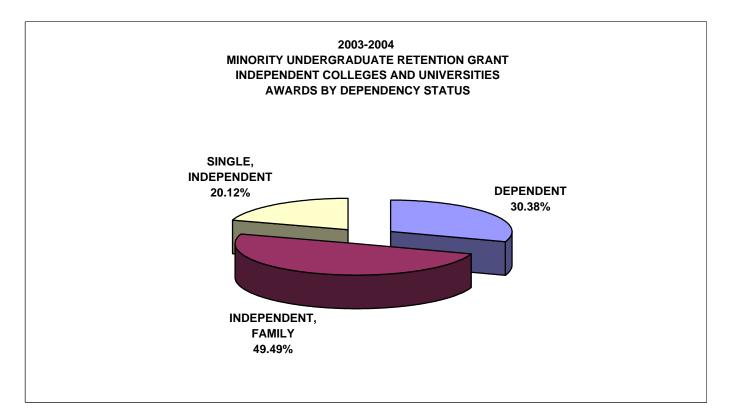
2003-2004 MINORITY UNDERGRADUATE RETENTION GRANT INDEPENDENT COLLEGES/UNIVERSITIES AND TRIBAL COLLEGES

	DOLLARS	NUMBER	AVERAGE	PERCENTAGE
COLLEGE OR UNIVERSITY	SPENT	OF AWARDS	AWARD	OF DOLLARS SPENT
ALVERNO COLLEGE	\$90,425	61	\$1,482	24.78%
BELLIN COLLEGE	\$1,370	1	\$1,370	0.38%
BELOIT COLLEGE	\$1,885	2	\$943	0.52%
CARDINAL STRITCH UNIVERSITY	\$50,000	42	\$1,190	13.70%
CARROLL COLLEGE	\$10,460	10	\$1,046	2.87%
CARTHAGE COLLEGE	\$8,106	5	\$1,621	2.22%
COLLEGE OF THE MENOMINEE NATION	\$19,030	17	\$1,119	5.22%
CONCORDIA UNIVERSITY	\$26,350	13	\$2,027	7.22%
EDGEWOOD COLLEGE	\$2,748	3	\$916	0.75%
LAC COURTE OREILLES	\$39,550	25	\$1,582	10.84%
LAKELAND COLLEGE	\$7,370	4	\$1,843	2.02%
LAWRENCE UNIVERSITY	\$2,230	3	\$743	0.61%
MARANATHA COLLEGE	\$860	2	\$430	0.24%
MARIAN COLLEGE	\$5,368	11	\$488	1.47%
MARQUETTE UNIVERSITY	\$37,420	17	\$2,201	10.26%
MILWAUKEE INSTITUTE OF ART AND DESIGN	\$10,460	8	\$1,308	2.87%
MILWAUKEE SCHOOL OF ENGINEERING	\$13,030	9	\$1,448	3.57%
MOUNT MARY COLLEGE	\$19,160	20	\$958	5.25%
NORTHLAND COLLEGE	\$1,030	1	\$1,030	0.28%
ST NORBERT COLLEGE	\$9,540	9	\$1,060	2.61%
SILVER LAKE COLLEGE	\$2,140	2	\$1,070	0.59%
VITERBO COLLEGE	\$4,800	4	\$1,200	1.32%
WISCONSIN LUTHERAN COLLEGE	\$1,545	3	\$515	0.42%
TOTAL	\$364,877	272	\$1,341	100.00%
	DOLLARS	NUMBER	AVERAGE	PERCENTAGE
YEAR IN SCHOOL	SPENT	OF AWARDS	AWARD	OF DOLLARS SPENT
SOPHOMORES	\$143,568	104	\$1,380	39.35%
JUNIORS	\$108,265	85	\$1,274	29.67%
SENIORS	\$93,077	66	\$1,410	25.51%
5TH YEAR STUDENTS	\$19,967	17	\$1,175	5.47%
TOTAL	\$364,877	272	\$1,341	100.00%
	DOLLARS	NUMBER	AVERAGE	PERCENTAGE
STATUS OF RECIPIENTS	SPENT	OF AWARDS	AWARD	OF DOLLARS SPENT
DEPENDENT	\$110,866	83	\$1,336	30.38%
INDEPENDENT, FAMILY	\$180,593	138	\$1,309	49.49%
SINGLE, INDEPENDENT	\$73,418	51	\$1,440	20.12%
TOTAL	\$364,877	272	\$1,341	100.00%
MINORITY UNDERGRADUATE RETENTION GRANT BY GROUP	DOLLARS	NUMBER	AVERAGE	PERCENTAGE
	SPENT	OF AWARDS	AWARD	OF DOLLARS SPENT
AFRICAN-AMERICAN	\$196,012	153	\$1,281	53.72%
AMERICAN INDIAN	\$59,030	45	\$1,312	16.18%
ASIAN-AMERICAN				8.88%
	\$32304			
HISPANIC	\$32,394 \$77 441	26 48	\$1,246 \$1,613	
HISPANIC TOTAL	\$32,394 \$77,441 \$364,877	48 272	\$1,246 \$1,613 \$1,341	21.22% 100.00%

2003-2004 MINORITY UNDERGRADUATE RETENTION GRANT INDEPENDENT COLLEGES/UNIVERSITIES

AND TRIBAL COLLEGES

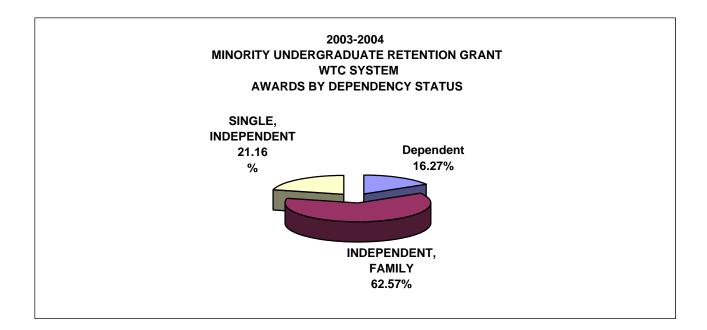
	DOLLARS	NUMBER	AVERAGE	PERCENTAGE
	SPENT	OF AWARDS	AWARD	OF DOLLARS SPENT
MINORITY UNDERGRADUATE RETENTION GRANT INDEPENDE	NT BY SECTO	R		
INDEPENDENT COLLEGES AND UNIVERSITIES	\$306,297	230	\$1,332	83.95%
TRIBAL COLLEGES	\$58,580	42	\$1,395	16.05%
TOTAL	\$364,877	272	\$1,341	100.00%



2003-2004 MINORITY UNDERGRADUATE RETENTION GRANT WTC SYSTEM

	DOLLARS	NUMBER	AVERAGE	PERCENTAGE
	SPENT	OF AWARDS	AWARD	OF DOLLARS SPENT
BLACKHAWK TECHNICAL COLLEGE	\$28,065	16	\$1,754	7.44%
CHIPPEWA VALLEY TECHNICAL COLLEGE	\$4,230	6	\$705	1.12%
FOX VALLEY TECHNICAL COLLEGE	\$6,505	19	\$342	1.73%
GATEWAY TECHNICAL COLLEGE	\$9,790	27	\$363	2.60%
INDIANHEAD TECHNICAL COLLEGE	\$1,250	1	\$1,250	0.33%
LAKESHORE TECHNICAL COLLEGE	\$1,330	3	\$443	0.35%
MADISON AREA TECHNICAL COLLEGE	\$20,950	27	\$776	5.56%
MIDSTATE TECHNICAL COLLEGE	\$1,780	5	\$356	0.47%
MILWAUKEE AREA TECHNICAL COLLEGE	\$281,587	229	\$1,230	74.70%
MORAINE PARK TECHNICAL COLLEGE	\$920	1	\$920	0.24%
NICOLET AREA TECHNICAL COLLEGE	\$1,800	1	\$1,800	0.48%
NORTHEAST TECHNICAL COLLEGE	\$7,799	9	\$867	2.07%
NORTHCENTRAL TECHNICAL COLLEGE	\$2,350	4	\$588	0.62%
SOUTHWEST WISCONSIN TECHNICAL COLLEGE	\$0	0	\$0	0.00%
WAUKESHA COUNTY TECHNICAL COLLEGE	\$3,125	9	\$347	0.83%
WESTERN WISCONSIN TECHNICAL COLLEGE	\$5,500	11	\$500	1.46%
TOTALS	\$376,981	368	\$1,024	100.00%
YEAR IN SCHOOL 2ND YEAR 3RD YEAR 4TH YEAR	DOLLARS SPENT \$313,273 \$54,708 \$7,500	NUMBER OF AWARDS 300 58 9	AVERAGE AWARD \$1,044 \$943 \$833	PERCENTAGE OF DOLLARS SPENT 83.10% 14.51% 1.99%
5TH YEAR STUDENTS	\$1,500	1	\$1,500	0.40%
TOTAL	\$376,981	368	\$1,024	100.00%
	DOLLARS	NUMBER	AVERAGE	PERCENTAGE
STATUS OF RECIPIENTS	SPENT	OF AWARDS	AWARD	OF DOLLARS SPENT
DEPENDENT	\$61,347	61	\$1,006	16.27%
INDEPENDENT, FAMILY	\$235,867	232	\$1,017	62.57%
SINGLE, INDEPENDENT	\$79,767	75	\$1,064	21.16%
TOTAL	\$376,981	368	\$1,024	100.00%
	DOLLARS	NUMBER	AVERAGE	PERCENTAGE
MINORITY UNDERGRADUATE RETENTION GRANT BY GROUP	SPENT	OF AWARDS	AWARD	OF DOLLARS SPENT
AFRICAN- AMERICAN	\$247,743	224	\$1,106	65.72%
AMERICAN INDIAN	\$12,674	13	\$975	3.36%
ASIAN-AMERICAN	\$64,650	72	\$898	17.15%
HISPANIC	\$51,914	59	\$880	16.92%
TOTAL	\$376,981	368	\$1,024	100.00%

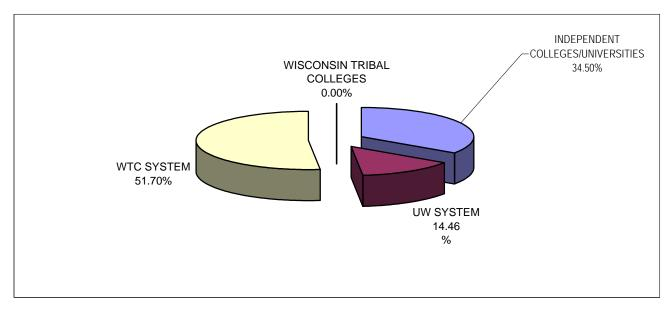
2003-2004 MINORITY UNDERGRADUATE RETENTION GRANT WTC SYSTEM



2003-2004 NURSING STUDENT LOAN

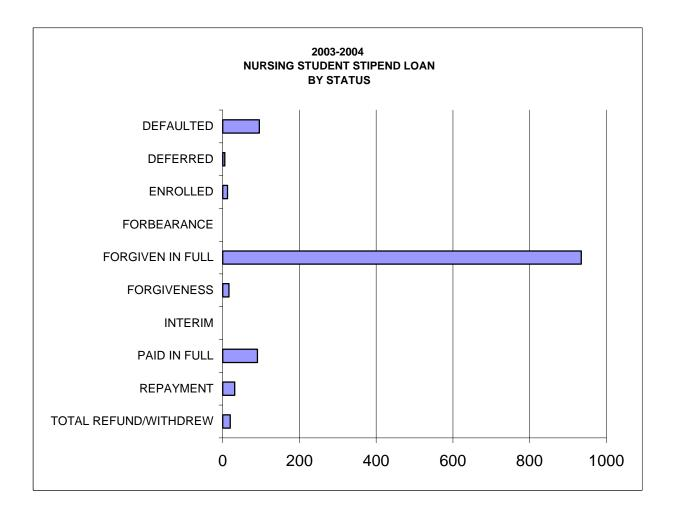
	DOLLARS		AVERAGE	PERCENTAGE OF
COLLEGE OR UNIVERSITY ALVERNO COLLEGE	SPENT \$10,235	OF AWARDS 5	AWARD \$2,047	DOLLARS SPENT 2.70%
BELLIN COLLEGE	\$10,235 \$13,235	5 7	\$2,047 \$1,891	3.49%
BLACKHAWK TECHNICAL COLLEGE	\$13,233 \$10,500	, 11	\$955	2.77%
CARDINAL STRITCH UNIVERSITY	\$9,000	9	\$955 \$1,000	2.37%
		9 5		
	\$13,235 \$13,230		\$2,647	3.49%
	\$13,230 \$2,500	10	\$1,323 \$2,500	3.49%
CONCORDIA UNIVERSITY EDGEWOOD COLLEGE	\$2,500 \$14,558	1 5	\$2,500 \$2,012	0.66% 3.84%
			\$2,912 \$012	
FOX VALLEY TECHNICAL COLLEGE	\$12,785 \$12,225	14 7	\$913 \$1,891	3.37%
	\$13,235 \$12,225			3.49%
	\$13,325	10	\$1,333 \$1,407	3.51%
MADISON AREA TECHNICAL COLLEGE	\$11,733	8	\$1,467	3.09%
	\$3,000 \$42,005	1	\$3,000	0.79%
MARIAN COLLEGE	\$13,235 \$12,225	7	\$1,891 \$2,200	3.49%
MARQUETTE UNIVERSITY	\$13,235	6	\$2,206	3.49%
	\$13,235	14	\$945	3.49%
MILWAUKEE AREA TECHNICAL COLLEGE	\$12,500	9	\$1,389	3.29%
MILWAUKEE SCHOOL OF ENGINEERING	\$13,325	5	\$2,665	3.51%
MORAINE PARK TECHNICAL COLLEGE	\$13,235	7	\$1,891	3.49%
MT MARY COLLEGE	\$13,235	9	\$1,471	3.49%
NICOLET TECHNICAL COLLEGE	\$14,000	14	\$1,000	3.69%
NORTH CENTRAL TECHNICAL COLLEGE	\$12,700	6	\$2,117	3.35%
NORTHEAST TECHNICAL COLLEGE	\$12,235	7	\$1,748	3.22%
SOUTHWEST TECHNICAL COLLEGE	\$13,235	14	\$945	3.49%
UW EAU CLAIRE	\$7,874	3	\$2,625	2.07%
UW GREEN BAY	\$13,235	9	\$1,471	3.49%
UW MILWAUKEE	\$12,270	5	\$2,454	3.23%
UW OSHKOSH	\$13,235	5	\$2,647	3.49%
UW PARKSIDE	\$5,750	2	\$2,875	1.52%
VITERBO COLLEGE	\$12,117	7	\$1,731	3.19%
WAUKESHA COUNTY TECHNICAL COLLEGE	\$17,029	9	\$1,892	4.49%
WESTERN WISCONSIN TECHNICAL COLLEGE	\$13,235	11	\$1,203	3.49%
TOTAL	\$379,486	242	\$1,568	100.00%
	DOLLARS	NUMBER	AVERAGE	PERCENTAGE OF
SECTOR	SPENT	OF AWARDS	AWARD	DOLLARS SPENT
INDEPENDENT COLLEGES/UNIVERSITIES	\$130,910	67	\$1,954	34.50%
UW SYSTEM	\$52,364	24	\$2,182	14.46%
WTC SYSTEM	\$196,212	151	\$1,299	51.70%
WISCONSIN TRIBAL COLLEGES	\$0	0	\$0	0.00%
TOTAL	\$379,486	242	\$1,568	100.00%

2003-2004 NURSING LOAN PROGRAM



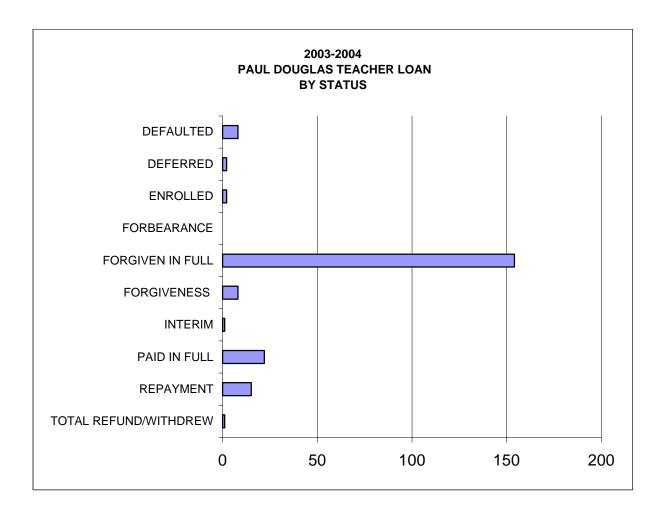
2003-2004 NURSING STUDENT STIPEND LOAN

	NUMBER OF	PERCENTAGE
STATUS OF RECIPIENTS	RECIPIENTS	OF RECIPIENTS
DEFAULTED	95	7.90%
DEFERRED	5	0.42%
ENROLLED	12	1.00%
FORBEARANCE	0	0.00%
FORGIVENESS	16	1.33%
FORGIVEN IN FULL	934	77.70%
INTERIM	0	0.00%
PAID IN FULL	90	7.49%
REPAYMENT	31	2.58%
TOTAL REFUND/WITHDREW	19	1.58%
TOTAL	1202	100.00%



2003-2004 PAUL DOUGLAS TEACHER LOAN

	NUMBER OF	PERCENTAGE
STATUS OF RECIPIENTS	RECIPIENTS	OF RECIPIENTS
DEFAULTED	8	3.76%
DEFERRED	2	0.94%
ENROLLED	2	0.94%
FORBEARANCE	0	0.00%
FORGIVENESS	8	3.76%
FORGIVEN IN FULL	154	72.30%
INTERIM	1	0.47%
PAID IN FULL	22	10.33%
REPAYMENT	15	7.04%
TOTAL REFUND/WITHDREW	1	0.47%
TOTAL	213	100.00%

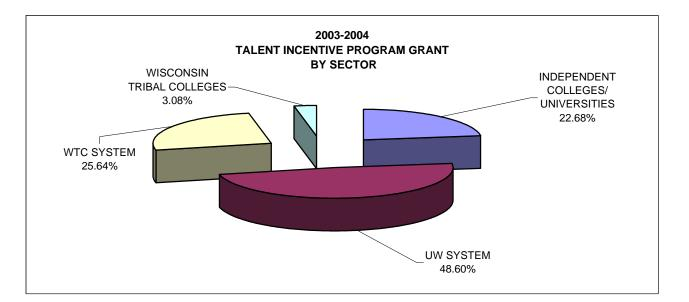


2003-2004 TALENT INCENTIVE PROGRAM GRANT

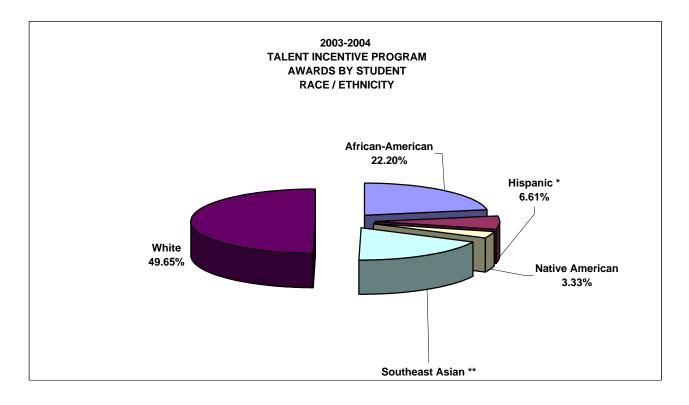
	DOLLARS	NUMBER	AVERAGE	
	SPENT	OF AWARDS	AWARD	DOLLARS SPENT
ALVERNO COLLEGE	\$237,554	189	\$1,257	4.07%
BELLIN COLLEGE	\$3,500	3	\$1,167	0.06%
BELLIN/ GREEN BAY	\$2,736	3	\$912	0.05%
BELOIT COLLEGE	\$3,200	2	\$1,600	0.05%
BLACKHAWK TECHNICAL COLLEGE	\$17,956	15	\$1,197	0.31%
CARDINAL STRITCH UNIVERSITY	\$26,569	22	\$1,208	0.45%
CARROLL COLLEGE	\$64,657	47	\$1,376	1.11%
CARTHAGE COLLEGE	\$24,842	18	\$1,380	0.43%
CHIPPEWA VALLEY TECHNICAL COLLEGE	\$147,466	121	\$1,219	2.52%
COLLEGE OF MENOMINEE NATION	\$33,976	28	\$1,213	0.58%
CONCORDIA UNIVERSITY	\$25,760	17	\$1,515	0.44%
EDGEWOOD COLLEGE	\$46,900	33	\$1,421	0.80%
FOX VALLEY TECHNICAL COLLEGE	\$20,100	20	\$1,005	0.34%
GATEWAY TECHNICAL COLLEGE	\$58,610	56	\$1,047	1.00%
INDIANHEAD TECHNICAL COLLEGE	\$160,264	108	\$1,484	2.74%
LAKELAND COLLEGE	\$51,812	37	\$1,400	0.89%
LAKESHORE TECHNICAL COLLEGE	\$82,735	69	\$1,199	1.42%
LAWRENCE UNIVERSITY	\$19,918	15	\$1,328	0.34%
LAC COURTE OREILLES	\$146,028	108	\$1,352	2.50%
MADISON AREA TECHNICAL COLLEGE	\$53,288	40	\$1,332	0.91%
MARANATHA COLLEGE	\$7,600	6	\$1,267	0.13%
MARIAN COLLEGE	\$91,030	72	\$1,264	1.56%
MARQUETTE UNIVERSITY	\$304,167	214	\$1,421	5.21%
MIDSTATE TECHNICAL COLLEGE	\$41,821	39	\$1,072	0.72%
MILWAUKEE AREA TECHNICAL COLLEGE	\$601,247	442	\$1,360	10.29%
MILWAUKEE INSTITUTE OF ART AND DESIGN	\$28,949	22	\$1,316	0.50%
MILWAUKEE SCHOOL OF ENGINEERING	\$39,977	29	\$1,379	0.68%
MORAINE PARK TECHNICAL COLLEGE	\$35,315	45	\$785	0.60%
MT MARY COLLEGE	\$66,282	53	\$1,251	1.13%
NICOLET TECHNICAL COLLEGE	\$51,500	44	\$1,170	0.88%
NORTH CENTRAL TECHNICAL COLLEGE	\$42,873	36	\$1,191	0.73%
NORTHEAST TECHNICAL COLLEGE	\$62,337	46	\$1,355	1.07%
NORTHLAND COLLEGE	\$33,813	23	\$1,470	0.58%
RIPON COLLEGE	\$43,729	31	\$1,411	0.75%
ST NORBERT COLLEGE	\$82,687	58	\$1,426	1.42%
SILVER LAKE COLLEGE	\$41,800	31	\$1,348	0.72%
SOUTHWEST TECHNICAL COLLEGE	\$41,063	34	\$1,208	0.70%
UW COLLEGES	\$171,666	142	\$1,209	2.94%
UW EAU CLAIRE	\$237,706	181	\$1,313	4.07%
UW GREEN BAY	\$154,573	124	\$1,247	2.65%
UW LA CROSSE	\$170,370	140	\$1,217	2.92%
UW MADISON	\$342,562	249	\$1,376	5.86%
UW MILWAUKEE	\$535,718	408	\$1,313	9.17%
UW OSHKOSH	\$152,428	114	\$1,337	2.61%
UW PARKSIDE	\$132,428 \$225,415	175	\$1,337 \$1,288	3.86%
UW PLATTEVILLE	\$88,223	66	\$1,200 \$1,337	1.51%
UW RIVER FALLS	\$66,223 \$55,500	49	\$1,337 \$1,133	0.95%
UW STEVENS POINT	\$35,500 \$226,929	49 180	\$1,133 \$1,261	3.88%
UW STOUT				
	\$170,305	132	\$1,290	2.92%

2003-2004 TALENT INCENTIVE PROGRAM GRANT

	DOLLARS	NUMBER	AVERAGE	PERCENTAGE OF
COLLEGE OR UNIVERSITY	SPENT	OF AWARDS	AWARD	DOLLARS SPENT
UW SUPERIOR	\$60,534	45	\$1,345	1.04%
UW WHITEWATER	\$247,105	194	\$1,274	4.23%
VITERBO COLLEGE	\$65,847	49	\$1,344	1.13%
WAUKESHA COUNTY TECHNICAL COLLEGE	\$26,057	22	\$1,184	0.45%
WESTERN WISCONSIN TECHNICAL COLLEGE	\$55,097	43	\$1,281	0.94%
WISCONSIN LUTHERAN COLLEGE	\$11,573	8	\$1,447	0.20%
TOTAL	5,841,669	4,497	\$1,299	100.00%
	DOLLARS	NUMBER	AVERAGE	PERCENTAGE OF
SECTOR	SPENT	OF AWARDS	AWARD	DOLLARS SPENT
INDEPENDENT COLLEGES/UNIVERSITIES	\$1,324,902	982	\$1,349	22.68%
UW SYSTEM	\$2,839,034	2,199	\$1,291	48.60%
WTC SYSTEM	\$1,497,729	1,180	\$1,269	25.64%
WISCONSIN TRIBAL COLLEGES	\$180,004	136	\$1,324	3.08%
TOTAL	\$5,841,669	4,497	\$1,299	100.00%
	DOLLARS	NUMBER	AVERAGE	PERCENTAGE OF
YEAR IN SCHOOL	SPENT	OF AWARDS	AWARD	DOLLARS SPENT
FRESHMEN	\$2,690,854	2,057	\$1,308	46.06%
SOPHOMORES	\$1,549,942	1,215	\$1,276	26.53%
JUNIORS	\$909,063	685	\$1,327	15.56%
SENIORS	\$507,785	387	\$1,312	9.33%
5th YEAR	\$184,025	153	\$1,203	3.15%
TOTAL	\$5,841,669	4,497	\$1,299	100.00%
	DOLLARS	NUMBER	AVERAGE	PERCENTAGE OF
STATUS OF RECIPIENTS	SPENT	OF AWARDS	AWARD	DOLLARS SPENT
DEPENDENT	\$3,768,935	2,862	\$1,317	64.52%
INDEPENDENT, FAMILY	1,562,188	1,245	\$1,255	26.74%
SINGLE, INDEPENDENT	\$510,546	390	\$1,309	8.74%
TOTAL	\$5,841,669	4,497	\$1,299	100.00%



2003-2004 TALENT INCENTIVE PROGRAM GRANT



Student	Amount	Number of	Average	% of Total
Race / Ethnicity	Spent	Recipients	Award	TIP Spent
African-American	\$1,296,847	998	\$1,299	22.20%
Hispanic *	\$385,847	297	\$1,299	6.61%
Native American	\$194,579	148	\$1,315	3.33%
Southeast Asian **	\$1,063,807	817	\$1,302	18.21%
White	\$2,900,589	2,237	\$1,297	49.65%
Total	\$5,841,669	4,497	\$1,299	100.00%

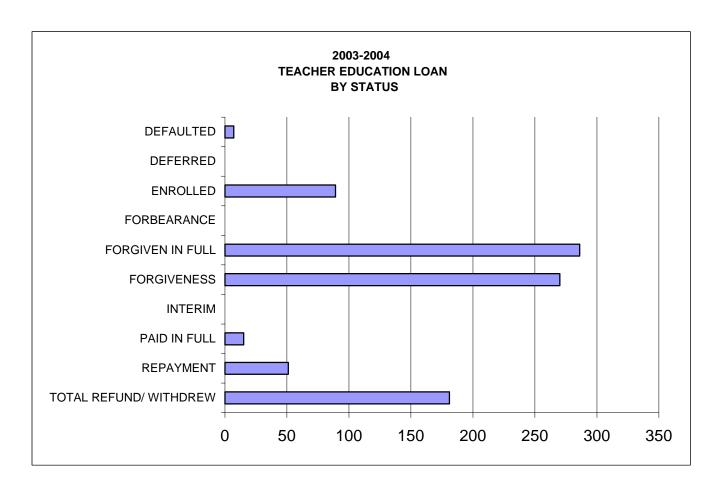
* A person of any race who ancestors originated in Mexico, Puerto Rico, Cuba, Central American or South America, or whose culture or orgin is Spanish.

** A person who is admitted to the United States after December 31, 1975, and who either is a former citizen of Laos, Vietnam, or Cambodia or whose ancestor was or is a citizen of Laos, Vietnam, or Cambodia.

2003-2004 TEACHER EDUCATION LOAN

	DOLLARS	NUMBER	AVERAGE	PERCENTAGE OF
COLLEGE OR UNIVERSITY	SPENT	OF AWARDS	AWARD	DOLLARS SPENT
MILWAUKEE TEACHER EDUCATION CENTER	\$239,750	90	\$2,664	100%

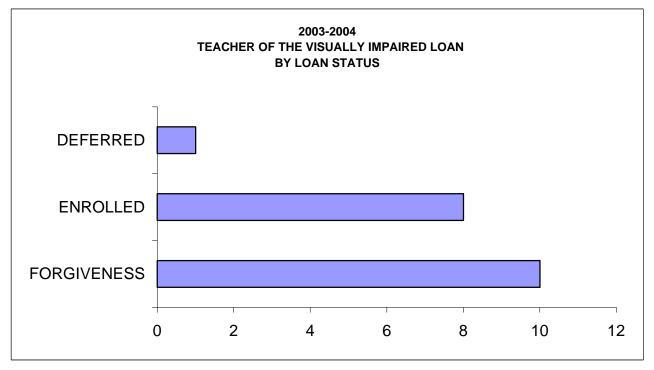
STATUS OF RECIPIENTS		PERCENTAGE OF
STATUS	RECIPIENTS	OF RECIPIENTS
DEFAULTED	7	0.78%
DEFERRED	0	0.00%
ENROLLED	89	9.90%
FORBEARANCE	0	0.00%
FORGIVENESS	270	30.03%
FORGIVEN IN FULL	286	31.81%
INTERIM	0	0.00%
PAID IN FULL	15	1.67%
REPAYMENT	51	5.67%
TOTAL REFUND/ WITHDREW	181	20.13%
TOTAL	899	100.00%



2003-2004 TEACHER OF THE VISUALLY IMPAIRED LOAN

	DOLLARS	NUMBER	AVERAGE	PERCENTAGE OF
COLLEGE OR UNIVERSITY	SPENT	OF AWARDS	AWARD	DOLLARS SPENT
NORTHERN ILLINOIS UNIVERSITY	\$45,000.00	5	\$9,000	48.85%
SILVER LAKE COLLEGE	\$47,127.00	8	\$5,891	51.15%
TOTAL	\$92,127.00	13	\$7,087	100.00%
	DOLLARS	NUMBER	AVERAGE	PERCENTAGE OF
DEPENDENCY STATUS	SPENT	OF AWARDS	AWARD	DOLLARS SPENT
DEPENDENT	\$10,000.00	1	\$10,000	10.85%
INDEPENDENT	\$82,127.00	12	\$6,844	89.15%
TOTALS	\$92,127.00	13	\$7,087	100.00%
	DOLLARS	NUMBER	AVERAGE	PERCENTAGE OF
GRADUATE/UNDERGRADUATE STUDENT	SPENT	OF AWARDS	AWARD	DOLLARS SPENT
GRADUATE STUDENT	\$72,127.00	11	\$6,557	78.29%
UNDERGRADUATE	\$20,000.00	2	\$10,000	21.71%
TOTALS	\$92,127.00	13	\$7,087	100.00%

STATUS OF RECIPIENTS STATUS	NUMBER OF RECIPIENTS	PERCENTAGE OF OF RECIPIENTS
DEFERRED	1	5.26%
ENROLLED	8	42.11%
FORGIVENESS	10	52.63%
TOTAL	19	100.00%

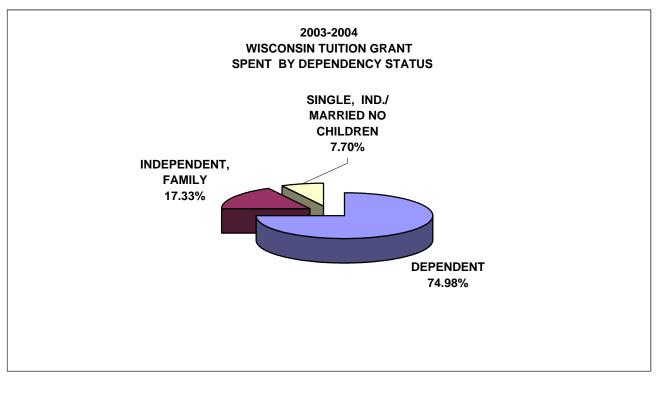


2003-2004 WISCONSIN TUITION GRANT

	DOLLARS	NUMBER	AVERAGE	PERCENTAGE OF
	SPENT	OF AWARDS	AWARD	DOLLARS SPENT
ALVERNO COLLEGE	\$1,811,651.00	945	\$1,917	8.33%
BELLIN COLLEGE	\$64,658.00	32	\$2,021	0.30%
BELLIN GREEN BAY	\$91,216.00	42	\$2,172	0.42%
BELOIT COLLEGE	\$264,495.00	115	\$2,300	1.22%
CARDINAL STRITCH UNIVERSITY	\$997,924.00	603	\$1,655	4.59%
CARROLL COLLEGE	\$1,617,516.00	783	\$2,066	7.44%
CARTHAGE COLLEGE	\$752,389.00	355	\$2,119	3.46%
CONCORDIA UNIVERSITY	\$1,244,464.00	614	\$2,027	5.72%
EDGEWOOD COLLEGE	\$1,190,993.00	573	\$2,079	5.48%
FOX VALLEY AVIATION	\$23,025.00	11	\$2,093	0.11%
LAKELAND COLLEGE	\$723,144.00	375	\$1,928	3.33%
LAWRENCE UNIVERSITY	\$675,822.00	288	\$2,347	3.11%
MARANATHA COLLEGE	\$210,140.00	130	\$1,616	0.97%
MARIAN COLLEGE	\$1,371,730.00	643	\$2,133	6.31%
MARQUETTE UNIVERSITY	\$3,027,656.00	1,346	\$2,249	13.93%
MILWAUKEE INSTITUTE OF ART & DESIGN	\$524,082.00	236	\$2,221	2.41%
MILWAUKEE SCHOOL OF ENGINEERING	\$1,421,431.00	648	\$2,194	6.54%
MT MARY COLLEGE	\$772,961.00	384	\$2,013	3.56%
NORTHLAND COLLEGE	\$297,719.00	137	\$2,173	1.37%
RIPON COLLEGE	\$822,117.00	359	\$2,290	3.78%
ST NORBERT COLLEGE	\$1,472,747.00	640	\$2,301	6.77%
SILVER LAKE COLLEGE	\$290,364.00	157	\$1,849	1.34%
VITERBO COLLEGE	\$1,492,609.00	713	\$2,093	6.87%
WISCONSIN LUTHERAN COLLEGE	\$578,132	263	\$2,198	2.66%
TOTAL	\$21,738,985	10,392	\$2,092	100.00%

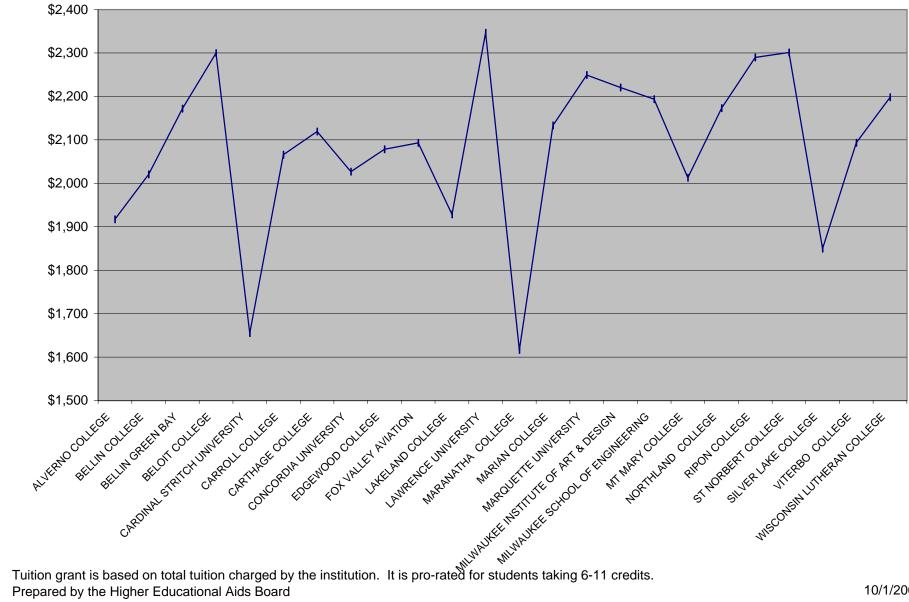
	DOLLARS	NUMBER	AVERAGE	PERCENTAGE OF
YEAR IN SCHOOL	SPENT	OF AWARDS	AWARD	DOLLARS SPENT
FRESHMEN	\$6,560,115	3,118	\$2,104	30.18%
SOPHOMORES	\$5,249,122	2,478	\$2,118	24.15%
JUNIORS	\$5,006,378	2,361	\$2,120	23.03%
SENIORS	\$4,016,635	1,924	\$2,088	18.30%
5TH YEAR STUDENTS	\$906,735	511	\$1,774	4.17%
TOTAL	\$21,738,985	10,392	\$2,092	100.00%

2003-2004 WISCONSIN TUITION GRANT



STATUS OF RECIPIENTS	DOLLARS SPENT	NUMBER OF AWARDS	AVERAGE AWARD	PERCENTAGE OF DOLLARS SPENT
DEPENDENT	\$16,298,900	7,368	\$2,212	74.98%
INDEPENDENT, FAMILY	\$3,766,974	2,189	\$1,721	17.33%
SINGLE, IND./ MARRIED NO CHILDREN	\$1,673,111	835	\$2,004	7.70%
TOTAL	\$21,738,985	10,392	\$2,092	100.00%

WISCONSIN TUITION GRANT **AVERAGE AWARD FOR STUDENTS** AT INDEPENDENT COLLEGES 2003-04



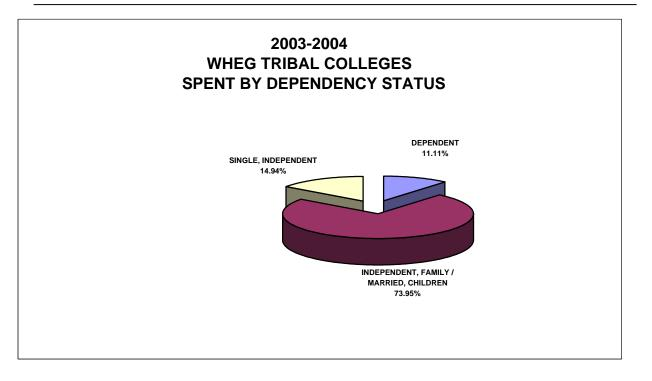
Prepared by the Higher Educational Aids Board

10/1/2004

2003-2004 WHEG TRIBAL COLLEGES*

	DOLLARS	NUMBER OF	AVERAGE	PERCENTAGE
WISCONSIN TRIBAL COLLEGES	SPENT	AWARDS	AWARD	OF DOLLARS SPENT
COLLEGE OF THE MENOMINEE NATION	\$217,746	152	\$1,433	54.14%
LAC COURTE OREILLES OJIBWA	\$184,454	129	\$1,430	45.86%
TOTAL	\$402,200	281	\$1,431	100.00%

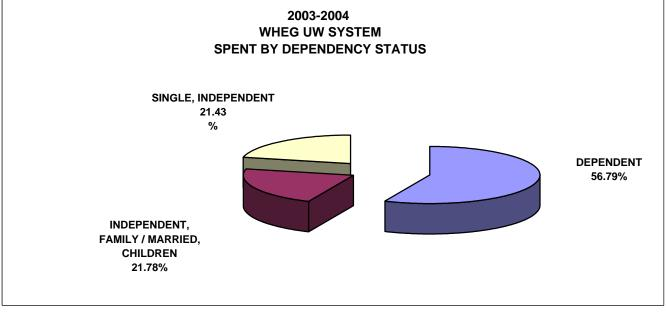
YEAR IN SCHOOL	DOLLARS SPENT	NUMBER OF AWARDS	AVERAGE AWARD	PERCENTAGE OF DOLLARS SPENT
FRESHMEN	\$217,728	154	\$1,414	54.13%
SOPHOMORES	\$146,230	101	\$1,448	38.55%
JUNIORS	\$31,671	22	\$1,440	7.87%
SENIORS	\$6,571	4	\$1,643	1.63%
TOTAL	\$402,200	281	\$1,431	100.00%



	DOLLARS	NUMBER OF	AVERAGE	PERCENTAGE
STATUS OF RECIPIENTS	SPENT	AWARDS	AWARD	OF DOLLARS SPENT
DEPENDENT	\$44,670	33	\$1,354	11.11%
INDEPENDENT, FAMILY / MARRIED, CHILDREN	\$297,447	199	\$1,495	73.95%
SINGLE, INDEPENDENT	\$60,083	49	\$1,226	14.94%
TOTAL	\$402,200	281	\$1,431	100.00%

2003-2004 WHEG UNIVERSITY OF WISCONSIN SYSTEM

	DOLLARS	NUMBER OF	AVERAGE	PERCENTAGE
UNIVERSITY	SPENT	AWARDS	AWARD	OF DOLLARS SPENT
UW COLLEGES	\$2,984,756	2,443	\$1,222	10.53%
UW EAU CLAIRE	\$1,905,752	1,553	\$1,227	6.72%
UW GREEN BAY	\$1,106,008	938	\$1,179	3.90%
UW LA CROSSE	\$1,509,504	1,228	\$1,229	5.32%
UW MADISON	\$3,167,945	2,616	\$1,211	11.17%
UW MILWAUKEE	\$5,258,539	4,070	\$1,292	18.55%
UW OSHKOSH	\$2,226,669	1,853	\$1,202	7.85%
UW PARKSIDE	\$1,371,256	1,023	\$1,340	4.84%
UW PLATTEVILLE	\$1,495,542	1,208	\$1,238	5.27%
UW RIVER FALLS	\$909,698	700	\$1,300	3.21%
UW STEVENS POINT	\$2,290,735	1,838	\$1,246	8.08%
UW STOUT	\$1,574,615	1,301	\$1,210	5.55%
UW SUPERIOR	\$608,426	490	\$1,242	2.20%
UW WHITEWATER	\$1,942,686	1,559	\$1,246	6.85%
TOTAL	\$28,352,131	22,820	\$1,242	100%
	DOLLARS	NUMBER OF	AVERAGE	PERCENTAGE
YEAR IN SCHOOL	SPENT	AWARDS	AWARD	OF DOLLARS SPENT
FRESHMEN	\$7,640,274	6,273	\$1,218	26.95%
SOPHOMORES	\$6,323,535	5,065	\$1,248	23.08%
JUNIORS	\$6,532,410	5,007	\$1,305	23.04%
SENIORS	\$4,712,992	3,782	\$1,246	16.62%
5TH YEAR STUDENTS	\$3,142,920	2,693	\$1,167	11.09%
TOTAL	\$28,352,131	22,820	\$1,242	100.00%

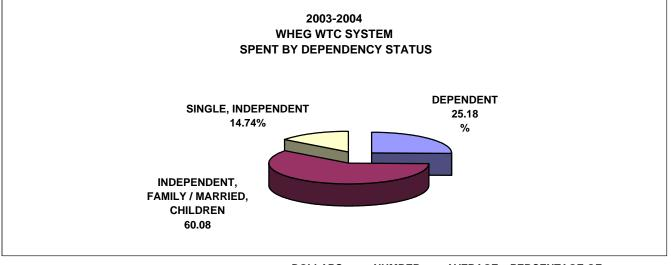


STATUS OF RECIPIENTS	DOLLARS SPENT	NUMBER OF AWARDS	AVERAGE AWARD	PERCENTAGE OF DOLLARS SPENT
DEPENDENT	\$16,100,067	13,576	\$1,186	56.79%
INDEPENDENT, FAMILY / MARRIED, CHILDREN	\$6,176,182	4,476	\$1,380	21.78%
SINGLE, INDEPENDENT	\$6,075,882	4,768	\$1,274	21.43%
TOTAL	\$28,352,131	22,820	\$1,242	100.00%

2003-2004 WHEG WISCONSIN TECHNICAL COLLEGE SYSTEM

	DOLLARS	NUMBER	AVERAGE	PERCENTAGE OF
COLLEGE	SPENT	OF AWARDS	AWARD	DOLLARS SPENT
BLACKHAWK TECHNICAL COLLEGE	\$578,724	755	\$767	3.91%
CHIPPEWA VALLEY TECHNICAL COLLEGE	\$1,261,418	1,758	\$718	8.52%
FOX VALLEY TECHNICAL COLLEGE	\$863,890	1,259	\$686	5.84%
GATEWAY TECHNICAL COLLEGE	\$950,579	1,305	\$728	6.42%
INDIANHEAD TECHNICAL COLLEGE	\$741,281	983	\$754	5.01%
LAKESHORE TECHNICAL COLLEGE	\$414,077	581	\$713	2.80%
MADISON AREA TECHNICAL COLLEGE	\$1,491,081	2,111	\$706	10.08%
MIDSTATE TECHNICAL COLLEGE	\$585,747	811	\$722	3.96%
MILWAUKEE AREA TECHNICAL COLLEGE	\$3,553,107	4,771	\$745	24.01%
MORAINE PARK TECHNICAL COLLEGE	\$507,564	727	\$698	3.43%
NICOLET TECHNICAL COLLEGE	\$354,849	465	\$763	2.40%
NORTHCENTRAL TECHNICAL COLLEGE	\$589,575	795	\$742	3.98%
NORTHEAST WISCONSIN TECHNICAL	\$1,013,047	1,359	\$745	6.85%
SOUTHWEST TECHNICAL COLLEGE	\$412,323	557	\$740	2.79%
WAUKESHA COUNTY TECHNICAL COLLEGE	\$421,598	610	\$691	2.85%
WESTERN WISCONSIN TECHNICAL COLLEGE	\$1,058,120	1,385	\$764	7.15%
TOTAL	\$14,796,980	20,232	\$731	100.00%

	DOLLARS	NUMBER	AVERAGE	PERCENTAGE OF
YEAR IN SCHOOL	SPENT	OF AWARDS	AWARD	DOLLARS SPENT
FRESHMEN	\$9,203,735	12,482	\$737	62.20%
SOPHOMORES	\$4,449,034	6,064	\$734	30.07%
JUNIORS	\$829,057	1,189	\$697	5.60%
SENIORS	\$237,006	377	\$629	1.60%
5TH YEAR STUDENTS	\$78,148	120	\$651	0.53%
TOTAL	\$14,796,980	20,232	\$731	100.00%



	DOLLARS	NUMBER	AVERAGE	PERCENTAGE OF
STATUS OF RECIPIENTS	SPENT	OF AWARDS	AWARD	DOLLARS SPENT
DEPENDENT	\$3,726,232	5,675	\$657	25.18%
INDEPENDENT, FAMILY / MARRIED, CHILDREN	\$8,890,183	11,213	\$793	60.08%
SINGLE, INDEPENDENT	\$2,180,565	3,344	\$652	14.74%
TOTAL	\$14,796,980	20,232	\$731	100.00%