HIGHER EDUCATIONAL AIDS BOARD BOARD REPORT #04-05 STUDENT AID EXPENDITURES FOR 2002-03

ACADEMIC EXCELLENCE SCHOLARSHIP

Academic Excellence Scholarships are awarded to high school seniors who have the highest cumulative grade point average in each public and private high school throughout the state of Wisconsin. The number of scholarships for which each high school is eligible is based on total student enrollment. In order to receive a scholarship, a student must enroll full-time by September 30 of the year in which the student graduated from high school, at a participating University of Wisconsin, Wisconsin Technical College, or Independent institution in the State of Wisconsin. The scholarship is applied to the student's tuition, in the amount of \$2250 per year, for up to four years. Half of the scholarship is funded by the State, while the other half is matched by the institution.

The total dollars expended for this program increased by over two percent in 2002-03 compared to 2001-02. The number of awards increased from 2,781 in 2001-02 to 2,851 in 2002-03. The average award decreased from \$1,086 to \$1,083.

In 2002-03 the majority of recipients attended University of Wisconsin schools (82.30 percent).

HANDICAPPED STUDENT GRANT

The Handicapped Student Grant Program was established to provide funding for Wisconsin residents, enrolled at an in-state or eligible out-of-state public or independent institution who show financial need and have a hearing or visual impairment. Students are eligible to receive up to \$1,800 per year for up to five years.

The total dollars expended for this program in 2002-03 decreased by 10.5 percent compared to 2001-02. The number of recipients decreased by 5 awards in 2002-03 compared to 2001-02. The average award decreased from \$1,574 to \$1,537. Every student who applied and met eligibility criteria received an award. HEAB plans to make extra efforts this year to further publicize the award in all available venues.

Students attending school within the WTC System used 57.45 percent of the funding, UW System students used 24.89 percent and independent colleges and universities used 15.80 percent.

INDEPENDENT STUDENT GRANT

The Independent Student Grant provided funding to resident undergraduate students who were recipients of Aid to Families with Dependent Children (A.F.D.C.). Awards were based on financial need. Recipients of the grant who no longer reside in Wisconsin or who have not successfully completed requirements for a degree or certificate within five years of receiving this grant are required to repay the grant amount. Beginning with the academic year 1997-98, funding ended under this program per statutory change and no new grants have been made since that time. Of the students who received funding under this program, the majority (over 81 percent) are either forgiven or paid in full.

INDIAN STUDENT ASSISTANCE GRANT

Awards under this program are made to Wisconsin residents who are at least twenty five percent Native American and are undergraduate or graduate students enrolled at least half time in degree or certificate programs at University of Wisconsin, Wisconsin Technical College, Independent Colleges and Universities or Proprietary Institutions throughout Wisconsin. Awards are based on financial need with a limit of ten semesters of eligibility. HEAB has an informal matching arrangement with grant funds awarded by the Federal Bureau of Indian Affairs and Wisconsin Tribal governments.

The total dollars expended in 2002-03 increased from 2001-02 by 6.7 percent. The number of recipients increased by 7 percent. The average award decreased from \$915 in 2001-02 to \$912 in 2002-03.

The 2002-03 academic year was the seventh year that the maximum grant a student could receive under this program was \$1,100. Prior to 1995-96 the maximum grant was \$2,200. In 1999-00, the funding source for this program was changed from General Program Revenue (GPR) to (PR) gaming revenues.

MINORITY UNDERGRADUATE RETENTION GRANT

Awards under this program are made to resident minority undergraduates, excluding first year students, enrolled at least half-time at Independent, or Wisconsin Technical Colleges, and tribal colleges. According to the statutes, a minority student is defined as a student who is either a Black American, American Indian, Hispanic, or Southeast Asian admitted to the U. S. after December 31, 1975. Awards are based on financial need with a maximum grant of \$2,500 per year for up to eight semesters or twelve quarters. The University of Wisconsin System Administration has a similar program, the Lawton Grant, for students attending those institutions.

The total dollars expended by students from both systems in 2002-03 increased by two percent compared to 2001-02. The number of recipients increased by almost one percent. The average

award (for both sectors) increased from \$1,158 in 2001-02 to \$1,168 in 2002-03. The majority of recipients for the Minority Undergraduate Retention Grant continue to be African American.

MINORITY TEACHER LOAN

The Minority Teacher Loan Program provides loans at five percent interest of up to \$2,500 per year to a maximum of \$5,000 to resident, minority, undergraduate students who are enrolled at least half-time in programs leading to teacher licensure at an Independent or University of Wisconsin Institution. The student who participates in this program must agree to teach in a school district located in the state in which minority students constitute at least twenty nine percent of total enrollment or in a school district participating in the interdistrict pupil transfer (Chapter 220) program. If the student does not teach in an eligible district, the loan must be repaid.

In 2002-03, the total dollars expended increased by almost one percent. The average award increased from \$2,190 in 2001-02 to \$2,222.

In 1999-00, due to administrative rule changes, this program became available to students attending school at least half-time rather than at least full-time and students are no longer required to show financial need in order to be considered for this program.

Under the forgiveness component of this program, out of 901 borrowers, over 41 percent are either forgiven or paid in full. An additional 31 percent are either in forgiveness or repayment. Twelve percent are still enrolled at least half-time in school.

NURSING STUDENT LOAN

The Nursing Student Loan program provides education loans at five percent interest up to \$3,000 per year. This loan may be used by Wisconsin resident students who are enrolled at least halftime in a UW, Wisconsin Technical or private, non-profit post secondary institution in the state leading to a nursing license. For each of the first two years the student nurses and meets the eligibility criteria, 25% of the loan is forgiven. The balance remaining after forgiveness must be repaid at an interest rate not to exceed 5%. If the student does not practice nursing or meet the eligibility criteria, the loan must be repaid at an interest rate not to exceed 5%.

The total dollars expended the first year of this program was \$449,499 with 327 awards. The average award was \$1,375. The majority of the recipients attended Wisconsin Technical Colleges (52.44 percent).

NURSING STUDENT STIPEND LOAN

The Nursing Student Stipend Loan was established to fund full-time, undergraduate, Wisconsin resident, nursing students with financial need. Beginning with the 1995-96 academic year a provision was added to the 1995 Act 27 which prohibits any new students from participating in this forgivable loan program. Of the students who received funding under this program, the majority (over 86 percent) are currently in forgiveness status, forgiven in full or paid in full.

PAUL DOUGLAS SCHOLARSHIP

The Paul Douglas Scholarship was developed to provide funding for students who graduated in the top ten percent of their high school class and are in training to become teachers. This forgivable loan program (although referred to as a scholarship) funded by the federal government and administered by HEAB was repealed in 1995-96. Of the 213 students who received funding under this program, more than 72% have been forgiven, are in forgiveness status or have paid in full.

TALENT INCENTIVE PROGRAM GRANT

The Talent Incentive Program (TIP) Grant provides grant assistance to the most financially needy and educationally disadvantaged Wisconsin resident students attending colleges and universities in the State of Wisconsin. First-time freshmen students are nominated for the TIP Grant by the school financial aid offices or by counselors of the Wisconsin Educational Opportunities Program (WEOP). To continue to receive the TIP Grant, students must be enrolled consecutive terms and continue to show financial need. Eligibility cannot exceed ten semesters.

Both the State of Wisconsin and the Federal Government provide funding for the TIP Grant. \$5,978,126 was expended in 2002-03, of which \$1,396,427 was federal funds. The number of awards in 2002-03 increased by over six percent compared to 2001-02. The average award increased from \$1,268 in 2001-02 to \$1,296 in 2002-03. Dependent students (64 percent) utilized the majority of the funds.

TEACHER EDUCATION LOAN PROGRAM

The Teacher Education Loan Program provides loans to Wisconsin residents enrolled in the teacher education programs at the Milwaukee Teacher Education Center (MTEC). The student who receives this loan must agree to teach in the Wisconsin school district operating under Chapter 119 of the Wisconsin State Statutes, First Class City School System (currently only the Milwaukee Public Schools). For each year the student teaches in the eligible school district, 50% of the loan is forgiven. If the student does not teach in the eligible district, the loan must be repaid at an interest rate of 5%.

The total dollars expended in 2002-03 increased by thirteen percent from 2001-02. The total number of awards increased by almost nine percent. The average award decreased from \$1,765 in 2001-02 to \$1,616 in 2002-03.

At the end of the 2002-03 academic year, 193 recipients were forgiven-in-full, 347 were in forgiveness and 16 recipients were in repayment.

TEACHER OF THE VISUALLY IMPAIRED LOAN PROGRAM

The Teacher of the Visually Impaired Loan Program provides loans to Wisconsin residents who are enrolled at least part-time at an in-state or eligible out-of-state institution in a program that prepares them to be licensed as teachers of the visually impaired or as orientation or mobility instructors. The maximum award per year is \$10,000 with an overall maximum of \$40,000. The student who participates in this program must agree to be a licensed teacher or an orientation or mobility instructor in a Wisconsin School district, the Wisconsin Center for the Blind and Visually Impaired or a cooperative educational service agency. For each of the first two years the student teaches and meets the eligibility criteria, 25 percent of the loan is forgiven. For the third year, 50 percent is forgiven. If the student does not teach and meet the eligibility criteria, the loan must be repaid at an interest rate of 5 percent. This program was established in May of 2000. The first awards were made in the 2000-01 academic year.

In its third year of existence, the program made thirteen awards totaling \$85,946. This is an increase from seven awards for \$30,880 in 2001-02. The average award was \$6,611. Eight awards were made to students at an in-state school and five were made to an out-of-state school.

WISCONSIN HIGHER EDUCATION GRANT

The Wisconsin Higher Education Grant Program provides grant assistance to undergraduate, Wisconsin residents enrolled at least half time in degree or certificate programs at University of Wisconsin, Wisconsin Technical College institutions and Wisconsin Tribal College institutions. Awards are based on financial need. Eligibility cannot exceed ten semesters.

The total dollars expended for the WHEG - UW System increased by over fourteen percent compared to 2001-02. The average award for a student attending a University of Wisconsin in 2001-02 was \$1,012. In 2002-03 the average award increased to \$1,160. The number of recipients increased from 19,149 in 2001-02 to 20,505 in 2002-03.

The total dollars expended for the WHEG - WTC System increased by just over 1 percent compared to 2001-02. The average 2001-02 award for a student attending a Wisconsin Technical College was \$699. In 2002-03 the average award increased to \$714. The number of recipients decreased from 20,246 in 2001-02 to 20,112 in 2002-03.

The total dollars expended for the WHEG - Wisconsin Tribal Colleges increased by almost one percent compared to 2001-02. The average award for a student attending a tribal college was

\$1,418 in 2002-03 compared to \$1,379 in 2001-02. The number or recipients decreased from 290 in 2001-02 to 284 in 2002-03. 2002-03 was the fourth year of existence for this grant program. It is funded by tribal gaming revenues.

In 2002-03 the total funds expended under the WHEG program (by the three systems) was \$36,985,843. In 2001-02 the total expended under the WHEG program was \$33,937,780.

Dependent students attending a University of Wisconsin institution in 2002-03 received the majority of the funds available, 56.05%. This compares to almost 55 percent in 2001-02. Their average award was \$1,043 compared to the \$1,200 average award received by independent students with families and the \$1,081 average award received by single, independent students.

Independent students with families attending a Wisconsin Technical College in 2002-03 received the majority of the funds available, over 59 percent. Their average award was \$777 compared to the \$637 average award received by single independent students and the \$637 average award received by dependent students.

Independent students with families attending tribal colleges in 2002-03 received the biggest share of the funds available (over 72 percent). This compares to over 82 percent in 2001-02. Their average award was \$1,478 compared to the \$1,321 average award received by single independent students with families and the \$1,221 average award received by dependent students.

WISCONSIN TUITION GRANT

The Wisconsin Tuition Grant Program provides grant assistance to undergraduate, Wisconsin residents enrolled at least half time in degree or certificate programs at non-profit Independent Colleges or Universities throughout Wisconsin. Awards are based on financial need and partially based on the portion of tuition in excess of UW - Madison tuition. Grants range from \$250 to \$2,350 for the current academic year. Eligibility cannot exceed ten semesters.

Total funds spent under the Wisconsin Tuition Grant Program increased by six percent from 2001-02 to 2002-03. The number of recipients increased from 11,089 in 2001-02 to 11,673 in 2002-03. The average award increased from\$1,907 in 2001-02 to \$1,922 in 2002-03.

Dependent students received the majority of the funds available in 2002-03 (almost 75 percent) while their average award was \$2,065 compared to the \$1,478 average award for single independent students and the \$1,707 average award for independent students with families.

2002-2003 PROGRAMS ADMINISTERED BY THE HIGHER EDUCATIONAL AIDS BOARD*

	DOLLARS	FOTAL BY PROGRAM	FUNDS	VOUCHERED	REFUNDED	NET
PROGRAM	APPROPRIATED FO	DRWARD FROM 01-02	AVAILABLE			SPENT**
ACADEMIC EXCELLENCE SCHOLARSHIP	\$3,133,000	\$0	\$3,133,000	\$3,096,637	\$10,300	\$3,086,337
HANDICAPPED STUDENT GRANT	\$123,800	\$16,751	\$140,551	\$124,027	\$8,400	\$115,627
INDIAN STUDENT ASSISTANCE GRANT	\$787,600	\$31,226	\$818,826	\$848,694	\$50,050	\$798,644
MINORITY UNDERGRADUATE RETENTION GRANT - INDEPENDENT COLLEGES/UNIVERSITIES AND TRIBAL COLLEG	\$378,450	\$3,404	\$381,854	\$372,110	\$12,526	\$359,584
MINORITY UNDERGRADUATE RETENTION GRANT - WTC SYSTEM	\$378,450	\$354	\$378,804	\$383,604	\$5,338	\$378,266
MINORITY TEACHER LOAN	\$262,100	\$0	\$262,100	\$254,696	\$9,889	\$244,807
NURSING STUDENT LOAN	\$450,000	\$0	\$450,000	\$461,031	\$11,533	\$449,498
TALENT INCENTIVE PROGRAM GRANT	\$5,900,227	\$181,565	\$6,081,792	\$6,168,429	\$196,027	\$5,972,402
TEACHER EDUCATION LOAN	\$275,000	\$0	\$275,000	\$315,000	\$43,500	\$271,500
TEACHER OF THE VISUALLY IMPAIRED	\$100,000	\$0	\$100,000	\$104,746	\$4,800	\$99,946
WISCONSIN HIGHER EDUCATION GRANT - TRIBAL COLLEGES	\$404,000	\$224	\$404,224	\$423,934	\$21,144	\$402,790
WISCONSIN HIGHER EDUCATION GRANT- UW SYSTEM	\$21,839,600	\$370,659	\$22,210,259	\$22,644,585	\$436,596	\$22,207,989
WISCONSIN HIGHER EDUCATION GRANT - WTC SYSTEM	\$14,874,000	-\$526,863	\$14,347,137	\$15,739,738	\$1,404,437	\$14,335,301
WISCONSIN TUITION GRANT	\$22,103,700	\$422,752	\$22,526,452	\$23,182,998	\$765,242	\$22,417,756
TOTALS	\$71,009,927	\$500,072	\$71,509,999	\$74,120,229	\$2,979,782	\$71,140,447

*With the exception of Dental Capitation, MCOW Capitation, MN-WI Reciprocity, ISG (Independent Student Grant),

NSSL (Nursing Student Stipend Loan), Paul Douglas Scholarship and Wisconsin Health Education Assistance Loan.

** Net Spent figures include previous year refunds and Act 1 adjustments.

2002-2003 PROGRAMS ADMINISTERED BY THE HIGHER EDUCATIONAL AIDS BOARD*

PROGRAM ACADEMIC EXCELLENCE SCHOLARSHIP	SPENT \$3,088,490	NUMBER OF AWARDS 2,851	AVERAGE AWARD \$1,083
HANDICAPPED STUDENT GRANT	\$96,827	63	\$1,537
INDIAN STUDENT ASSISTANCE GRANT	\$798,865	876	\$912
MINORITY UNDERGRADUATE RETENTION GRANT - INDEPENDENT COLLEGES/UNIVERSITIES AND TRIBAL COLLEGES	\$359,584	259	\$1,388
MINORITY UNDERGRADUATE RETENTION GRANT - WTC SYSTEM	\$378,266	399	\$948
MINORITY TEACHER LOAN	\$240,007	108	\$2,222
NURSING LOAN PROGRAM	\$449,499	327	\$1,375
TALENT INCENTIVE PROGRAM GRANT	\$5,978,126	4,611	\$1,296
TEACHER EDUCATION LOAN	\$271,500	168	\$1,616
TEACHER OF THE VISUALLY IMPAIRED	\$85,946	13	\$6,611
WISCONSIN HIGHER EDUCATION GRANT - TRIBAL COLLEGES	\$402,789	284	\$1,418
WISCONSIN HIGHER EDUCATION GRANT- UW SYSTEM	\$22,213,203	20,505	\$1,083
WISCONSIN HIGHER EDUCATION GRANT - WTC SYSTEM	\$14,369,851	20,112	\$714
WISCONSIN TUITION GRANT	\$22,431,409	11,673	\$1,922
TOTALS	\$71,164,362	62,249	

*With the exception of Dental Capitation, MCOW Capitation, MN-WI Reciprocity, ISG (Independent Student Grant), NSSL (Nursing Student Stipend Loan), Paul Douglas Scholarship and Wisconsin Health Education Assistance Loan.

2002-2003 ACADEMIC EXCELLENCE SCHOLARSHIP

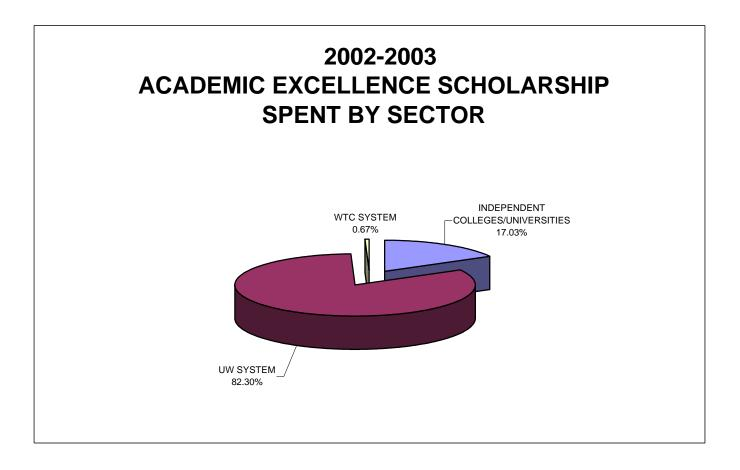
Revised 10/24/03

	OLLARS	NUMBER OF	AVERAGE	PERCENTAGE OF
	SPENT	SCHOLARS	AWARD	TOTAL DOLLARS SPENT
ALVERNO COLLEGE	\$8,437	8	\$1,055	0.27%
	\$14,625	13	\$1,125	0.47%
	\$1,125	1	\$1,125	0.04%
CARDINAL STRITCH UNIVERSITY	\$7,313	7	\$1,045	0.24%
	\$34,875	31	\$1,125	1.13%
CARTHAGE COLLEGE	\$8,996	8	\$1,125	0.29%
CHIPPEWA VALLEY TECHNICAL COLLEGE	\$1,125	1	\$1,125	0.04%
	\$10,688	10	\$1,069	0.35%
	\$10,124	10	\$1,012	0.33%
FOX VALLEY TECHNICAL COLLEGE	\$2,200	2	\$1,100	0.07%
INDIANHEAD TECHNICAL COLLEGE	\$2,544	3	\$848	0.08%
LAKELAND COLLEGE	\$4,500	4	\$1,125	0.15%
	\$47,650	43	\$1,108	1.54%
MADISON AREA TECHNICAL COLLEGE	\$2,063	3	\$688	0.07%
	\$10,125	9	\$1,125	0.33%
MARIAN COLLEGE	\$3,937	4	\$984	0.13%
MARQUETTE UNIVERSITY	\$165,378	155	\$1,067	5.35%
MILWAUKEE AREA TECHNICAL COLLEGE	\$4,816	7	\$688	0.16%
MILWAUKEE SCHOOL OF ENGINEERING	\$51,375	47	\$1,093	1.66%
MOUNT MARY COLLEGE	\$5,625	5	\$1,125	0.18%
NORTHCENTRAL TECHNICAL COLLEGE	\$2,812	3	\$937	0.09%
NORTHEAST TECHNICAL COLLEGE	\$1,125	1	\$1,125	0.04%
NORTHLAND COLLEGE	\$4,500	4	\$1,125	0.15%
RIPON COLLEGE	\$32,625	29	\$1,125	1.06%
ST NORBERT COLLEGE	\$73,125	66	\$1,108	2.37%
SOUTHWEST WISCONSIN TECHNICAL COLLE	\$563	1	\$563	0.02%
UW COLLEGES	\$16,313	17	\$960	0.53%
UW EAU CLAIRE	\$157,502	144	\$1,094	5.10%
UW GREEN BAY	\$66,938	60	\$1,116	2.17%
UW LA CROSSE	\$142,310	130	\$1,095	4.61%
UW MADISON \$	1,598,062	1,469	\$1,088	51.74%
UW MILWAUKEE	\$111,377	103	\$1,081	3.61%
UW OSHKOSH	\$71,999	66	\$1,091	2.33%
UW PARKSIDE	\$19,125	18	\$1,063	0.62%
UW PLATTEVILLE	\$81,000	76	\$1,066	2.62%
UW RIVER FALLS	\$55,688	54	\$1,031	1.80%
UW STEVENS POINT	\$114,188	105	\$1,088	3.70%
UW STOUT	\$33,750	33	\$1,023	1.09%
	\$13,500	12	\$1,125	0.44%
	\$60,188	57	\$1,056	1.95%
	\$10,686	10	\$1,069	0.35%
WESTERN WISCONSIN TECHNICAL COLLEGE	\$2,217	2	\$1,109	0.07%
	\$21,376	20	\$1,069	0.69%
	3,088,490	2,851	\$1,083	100.00%

2002-2003 ACADEMIC EXCELLENCE SCHOLARSHIP

		PERCENTAGE OF		
YEAR IN SCHOOL	UW SYSTEM	COLLEGES/UNIVERSITIES	WTC SYSTEM	TOTAL DOLLARS SPENT
FRESHMEN	641	131	17	27.67%
SOPHOMORES	591	118	4	25.01%
JUNIORS	554	130	2	24.06%
SENIORS	558	104	1	23.26%
TOTAL	2,344	483	24	100.00%

SECTOR	DOLLARS SPENT	NUMBER OF AWARDS	AVERAGE AWARD	PERCENTAGE OF TOTAL DOLLARS SPENT
INDEPENDENT COLLEGES/UNIVERSITIES	\$525,960	483	\$1,089	17.03%
UW SYSTEM	\$2,541,940	2,344	\$1,084	82.30%
WTC SYSTEM	\$20,590	24	\$858	0.67%
WISCONSIN TRIBAL COLLEGES	\$0	0	\$0	0.00%
TOTAL	\$3,088,490	2,851	\$1,083	100.00%



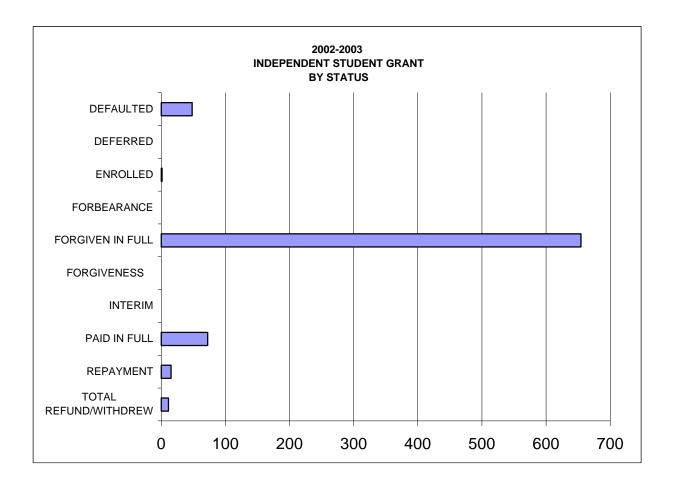
2002-2003 HANDICAPPED STUDENT GRANT

	DOLLARS	NUMBER	AVERAGE	PERCENTAGE
COLLEGE OR UNIVERSITY	SPENT	OF AWARDS	AWARD	OF DOLLARS SPENT
BLACKHAWK TECHNICAL COLLEGE	\$900	1	\$900	0.93%
CARTHAGE COLLEGE	\$1,800	1	\$1,800	1.86%
CHIPPEWA VALLEY TECHNICAL COLLEGE	\$9,000	5	\$1,800	9.29%
CONCORDIA UNIVERSITY	\$1,800	1	\$1,800	1.86%
FOX VALLEY TECHINICAL COLLEGE	\$1,800	1	\$1,800	1.86%
GALLAUDET UNIVERSITY	\$1,800	1	\$1,800	1.86%
MADISON AREA TECHNICAL COLLEGE	\$6,056	4	\$1,514	6.25%
MARANATHA BIBLE COLLEGE	\$1,800	1	\$1,800	1.86%
MARIAN COLLEGE	\$1,800	1	\$1,800	1.86%
MILWAUKEE AREA TECHNICAL COLLEGE	\$19,596	14	\$1,400	20.23%
MORAINE PARK TECHNICAL COLLEGE	\$900	1	\$900	0.93%
MT MARY COLLEGE	\$900	1	\$900	0.93%
NICOLET AREA TECHNICAL	\$900	1	\$900	0.93%
NORTHCENTRAL TECHNICAL COLLEGE	\$8,029	7	\$1,147	8.29%
NORTHEAST WISCONSIN TECHNICAL COLLEGE	\$6,649	4	\$1,662	6.86%
UW GREEN BAY	\$1,800	1	\$1,800	1.86%
UW LA CROSSE	\$3,600	2	\$1,800	3.72%
UW MADISON	\$1,800	1	\$1,800	1.86%
UW MILWAUKEE	\$6,997	4	\$1,749	7.22%
UW OSHKOSH	\$1,800	1	\$1,800	1.86%
UW STEVENS POINT	\$1,800	1	\$1,800	1.86%
UW STOUT	\$2,700	2	\$1,350	2.79%
UW WHITEWATER	\$3,600	2	\$1,800	3.72%
VITERBO COLLEGE	\$1,800	1	\$1,800	1.86%
WESTERN WISCONSIN TECHNICAL COLLEGE	\$1,800	1	\$1,800	1.86%
WISCONSIN LUTHERAN COLLEGE	\$5,400	3	\$1,800	5.58%
TOTAL	\$96,827	63	\$1,537	100.00%

	DOLLARS	NUMBER	AVERAGE	PERCENTAGE
SECTOR	SPENT	OF AWARDS	AWARD	OF DOLLARS SPENT
INDEPENDENT COLLEGES/UNIVERSITIES	\$15,300	9	\$1,700	15.80%
OTHER	\$1,800	1	\$1,800	1.86%
UW SYSTEM	\$24,097	14	\$1,721	24.89%
WTC SYSTEM	\$55,630	38	\$1,464	57.45%
WISCONSIN TRIBAL COLLEGES	\$0	0	\$0	0.00%
TOTAL	\$96,827	62	\$1,562	100.00%

2002-2003 INDEPENDENT STUDENT GRANT

	NUMBER OF	PERCENTAGE
STATUS OF RECIPIENTS	RECIPIENTS	OF RECIPIENTS
DEFAULTED	48	5.99%
DEFERRED	0	0.00%
ENROLLED	1	0.12%
FORBEARANCE	0	0.00%
FORGIVENESS	0	0.00%
FORGIVEN IN FULL	654	81.65%
INTERIM	0	0.00%
PAID IN FULL	72	8.99%
REPAYMENT	15	1.87%
TOTAL REFUND/WITHDREW	11	1.37%
TOTAL	801	100.00%

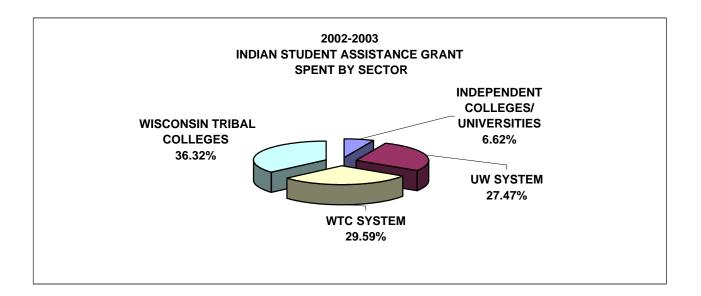


2002-2003 INDIAN STUDENT ASSISTANCE GRANT

COLLEGE OR UNIVERSITY SPENT AWARDS AWARDS OF DOLLARS SPENT ALVERNO COLLEGE \$3,597 5 \$719 0.45% BELLIN COLLEGE \$1,100 1 \$1,100 0.14% CARROLIC OLLEGE \$1,100 1 \$1,100 0.14% CARROLIC OLLEGE \$1,100 1 \$1,100 0.14% CARROLIC OLLEGE \$1,000 1 \$1,100 0.14% CARROLIC OLLEGE \$1,000 1 \$1,000 0.14% CONCORDIA UNIVERSITY \$1,650 3 \$560 0.21% FOX VALLEY TECHNICAL COLLEGE \$320 1 \$320 0.04% INDIANHEAD TECHNICAL COLLEGE \$35,214 400 \$880 4.41% LAC COURTE OREILLES \$142,876 158 \$904 17.88% MADISON AREA TECHNICAL COLLEGE \$1,175 12 \$931 1.40% MARAND COLLEGE \$1,175 12 \$931 1.40% MARAND COLLEGE \$142,876 158 \$904 17.88%		DOLLARS	NUMBER OF	AVERAGE	PERCENTAGE
BELLIN COLLEGE \$1,100 1 \$1,100 0.14% CARDINAL STRITCH UNIVERSITY \$4,950 8 \$619 0.62% CARROLL COLLEGE \$1,100 1 \$1,100 0.14% CARROLL COLLEGE \$1,100 1 \$1,100 0.14% CONCORDIA UNIVERSITY \$1,650 3 \$903 18.43% CONCORDIA UNIVERSITY \$1,650 3 \$550 0.21% FOX VALLEY TECHNICAL COLLEGE \$17,975 21 \$320 0.04% INDIANHEAD TECHNICAL COLLEGE \$35,214 40 \$880 4.41% LAKELAND COLLEGE \$34,950 6 \$825 0.62% LAC COURTE ORBILLES \$14,2876 158 \$904 17.88% MADISON AREA TECHNICAL COLLEGE \$1,100 1 \$1,100 0.14% MARANATHA COLLEGE \$1,100 1 \$1,100 0.44% MILWAUKEE AREA TECHNICAL COLLEGE \$2,200 3 \$733 0.09% MARANATHA COLLEGE \$1,000 1.4% \$1,000	COLLEGE OR UNIVERSITY	SPENT	AWARDS	AWARD	OF DOLLARS SPENT
CARDINAL STRITCH UNIVERSITY \$4,950 8 \$619 0.62% CARROLL COLLEGE \$1,100 1 \$1,100 0.14% CARTHAGE COLLEGE \$1,100 1 \$1,100 0.14% CHIPPEWA VALLEY TECHNICAL COLLEGE \$6,050 6 \$1,000 0.14% COLLEGE OF THE MENOMINEE NATION \$147,248 163 \$903 18.43% CONCORDIA UNIVERSITY \$1,650 3 \$550 0.21% FOX VALLEY TECHNICAL COLLEGE \$77,975 21 \$866 2.25% GATEWAY TECHNICAL COLLEGE \$320 1 \$320 0.04% INDIANHEAD TECHNICAL COLLEGE \$142,876 158 \$904 17.88% MADISON AREA TECHNICAL COLLEGE \$1,100 1 \$1,100 0.14% MARANATHA COLLEGE \$3,300 4 \$825 0.41% MARAUETTE UNIVERSITY \$3,300 3 \$1,100 0.14% MILWAUKE AREA TECHNICAL COLLEGE \$2,200 2 \$1,100 0.44% MILWAUKE SCHOOL OF ENGINEERING \$733 <td>ALVERNO COLLEGE</td> <td>\$3,597</td> <td>5</td> <td>\$719</td> <td>0.45%</td>	ALVERNO COLLEGE	\$3,597	5	\$719	0.45%
CARROLL COLLEGE \$1,100 1 \$1,100 0.14% CARTHAGE COLLEGE \$1,100 1 \$1,100 0.14% CARTHAGE COLLEGE \$1,000 1 \$1,000 0.76% COLLEGE OF THE MENOMINEE NATION \$147,248 163 \$903 18.43% CONCORDIA UNIVERSITY \$1,650 3 \$550 0.21% FOX VALLEY TECHNICAL COLLEGE \$17,975 21 \$866 2.25% GATEWAY TECHNICAL COLLEGE \$32,214 40 \$880 4.41% LAKELAND COLLEGE \$4,950 6 \$825 0.62% LAC COURTE OREILLES \$14,2,876 158 \$904 17.88% MADISON AREA TECHNICAL COLLEGE \$11,100 1 \$1,100 0.44% MARANATHA COLLEGE \$11,175 12 \$931 1.40% MARANATHA COLLEGE \$11,100 1 \$1,100 0.44% MILWAUKEE AREA TECHNICAL COLLEGE \$2,200 3 \$733 0.28% MILWAUKEE AREA TECHNICAL COLLEGE \$18,700 2	BELLIN COLLEGE	\$1,100	1	\$1,100	0.14%
CARTHAGE COLLEGE \$1,100 1 \$1,100 0.14% CHIPPEWA VALLEY TECHNICAL COLLEGE \$6,050 6 \$1,100 0.76% COLLEGE OF THE MENOMINEE NATION \$147,248 163 \$903 18,43% CONCORDIA UNIVERSITY \$1,650 3 \$\$550 0.21% FOX VALLEY TECHNICAL COLLEGE \$17,975 21 \$\$856 2.25% GATEWAY TECHNICAL COLLEGE \$32,20 1 \$320 0.04% INDIANHEAD TECHNICAL COLLEGE \$34,2876 158 \$904 17,88% MADISON AREA TECHNICAL COLLEGE \$11,175 12 \$931 1.40% MARANATHA COLLEGE \$142,876 158 \$904 1.78% MARANATHA COLLEGE \$142,876 158 \$901 0.41% MARANATHA COLLEGE \$142,876 158 \$901 0.41% MARANATHA COLLEGE \$142,876 158 \$901 0.41% MIDSTATE TECHNICAL COLLEGE \$1,300 3 \$1,100 0.41% MARNATHA COLLEGE \$1,330 <	CARDINAL STRITCH UNIVERSITY	\$4,950	8	\$619	0.62%
CHIPPEWA VALLEY TECHNICAL COLLEGE \$6,050 6 \$1,008 0.76% COLLEGE OF THE MENOMINEE NATION \$147,248 163 \$903 18.43% CONCORDIA UNIVERSITY \$1,650 3 \$\$566 2.25% GATEWAY TECHNICAL COLLEGE \$17,975 21 \$\$866 2.25% GATEWAY TECHNICAL COLLEGE \$32,214 40 \$880 4.41% LAKELAND COLLEGE \$142,876 158 \$904 17.88% MADISON AREA TECHNICAL COLLEGE \$11,175 12 \$931 1.40% MARIANATHA COLLEGE \$11,175 12 \$931 1.40% MARANATHA COLLEGE \$142,876 158 \$904 17.88% MARIOUETE OREILLES \$142,876 158 \$904 17.88% MARIAN COLLEGE \$142,876 158 \$904 17.88% MARIAN COLLEGE \$142,876 158 \$901 0.41% MARIAN COLLEGE \$142,000 3 \$733 0.28% MILWAUKE RARA TECHNICAL COLLEGE \$2,200 \$1,100<	CARROLL COLLEGE	\$1,100	1	\$1,100	0.14%
COLLEGE OF THE MENOMINEE NATION \$147,248 163 \$903 18.43% CONCORDIA UNIVERSITY \$1,650 3 \$550 0.21% FOX VALLEY TECHNICAL COLLEGE \$17,775 21 \$886 2.25% GATEWAY TECHNICAL COLLEGE \$32,01 \$320 0.04% INDIANHEAD TECHNICAL COLLEGE \$35,214 40 \$880 4.41% LAKELAND COLLEGE \$4,950 6 \$825 0.62% LAC COURTE OREILLES \$142,876 158 \$994 17.88% MADISON AREA TECHNICAL COLLEGE \$1,100 1 \$1,100 0.14% MARANATHA COLLEGE \$3,300 4 \$825 0.41% MARQUETTE UNIVERSITY \$3,300 3 \$1,100 0.14% MIDSTATE TECHNICAL COLLEGE \$2,200 3 \$733 0.28% MILWAUKEE AREA TECHNICAL COLLEGE \$2,200 2 \$1,100 0.14% MILWAUKEE SCHOOL OF ENGINEERING \$733 1 \$733 0.09% MORAINE PARK TECHNICAL COLLEGE \$1,100 1 <td>CARTHAGE COLLEGE</td> <td>\$1,100</td> <td>1</td> <td>\$1,100</td> <td>0.14%</td>	CARTHAGE COLLEGE	\$1,100	1	\$1,100	0.14%
CONCORDIA UNIVERSITY \$1,650 3 \$550 0.21% FOX VALLEY TECHNICAL COLLEGE \$17,975 21 \$856 2.25% GATEWAY TECHNICAL COLLEGE \$35,214 40 \$880 4.41% LAKELAND COLLEGE \$35,214 40 \$880 4.41% LAKELAND COLLEGE \$14,276 158 \$904 17.88% MADISON AREA TECHNICAL COLLEGE \$11,175 12 \$931 1.40% MARIAN COLLEGE \$11,175 12 \$931 1.40% MARINA COLLEGE \$1,100 1 \$1,100 0.14% MARINA COLLEGE \$2,200 3 \$1,100 0.41% MILWAUKEE AREA TECHNICAL COLLEGE \$2,200 2 \$1,100 0.14% MILWAUKEE SCHOOL OF ENGINEERING \$733 1 \$733 0.09% MORTHEAST WISCONSIN TECHNICAL COLLEGE \$1,100 0.14% NICOLET TECHNICAL COLLEGE \$1,100 0.14% NICOLET TECHNICAL COLLEGE \$18,700 24 \$779 2.34% NORTHEAST WISCONSIN TECHNIC	CHIPPEWA VALLEY TECHNICAL COLLEGE	\$6,050	6	\$1,008	0.76%
FOX VALLEY TECHNICAL COLLEGE \$17,975 21 \$866 2.25% GATEWAY TECHNICAL COLLEGE \$320 1 \$320 0.04% INDIANHEAD TECHNICAL COLLEGE \$35,214 40 \$880 4.41% LAKELAND COLLEGE \$4,950 6 \$825 0.62% LAC COURTE OREILLES \$142,876 158 \$9944 17.88% MADISON AREA TECHNICAL COLLEGE \$11,175 12 \$931 1.40% MARANATHA COLLEGE \$11,100 1 \$1,100 0.14% MARQUETTE UNIVERSITY \$3,300 4 \$825 0.41% MILWAUKEE AREA TECHNICAL COLLEGE \$2,200 3 \$733 0.28% MILWAUKEE SCHOOL OF ENGINEERING \$733 1 \$733 0.09% MORTHCENTRAL TECHNICAL COLLEGE \$1,100 1 \$1,100 0.28% MT MARY COLLEGE \$1,100 1 \$1,100 0.4% NORTHEAST WISCONSIN TECHNICAL COLLEGE \$6,1378 73 \$894 0.90% NORTHEAST WISCONSIN TECHNICAL COLLEGE <td< td=""><td>COLLEGE OF THE MENOMINEE NATION</td><td>\$147,248</td><td></td><td>\$903</td><td>18.43%</td></td<>	COLLEGE OF THE MENOMINEE NATION	\$147,248		\$903	18.43%
GATEWAY TECHNICAL COLLEGE \$320 1 \$320 0.04% INDIANHEAD TECHNICAL COLLEGE \$35,214 40 \$880 4.41% LAKELAND COLLEGE \$4950 6 \$825 0.62% LAC COURTE OREILLES \$142,876 158 \$904 17.88% MADISON AREA TECHNICAL COLLEGE \$11,175 12 \$931 1.40% MARNANTHA COLLEGE \$11,00 1 \$1,100 0.14% MARNANTHA COLLEGE \$13,300 4 \$825 0.41% MARNANTHA COLLEGE \$2,200 3 \$733 0.28% MILWAUKEE AREA TECHNICAL COLLEGE \$65,803 73 \$901 8.24% MILWAUKEE AREA TECHNICAL COLLEGE \$1,100 1 \$1,100 0.14% MICAINE PARK TECHNICAL COLLEGE \$1,100 1 \$1,100 0.28% MT MARY COLLEGE \$1,100 1 \$1,100 0.14% NICOLET TECHNICAL COLLEGE \$1,775 8 \$894 0.90% NORTHEAST WISCONSIN TECHNICAL COLLEGE \$1,775 <td< td=""><td>CONCORDIA UNIVERSITY</td><td>\$1,650</td><td>3</td><td></td><td>0.21%</td></td<>	CONCORDIA UNIVERSITY	\$1,650	3		0.21%
INDIANHEAD TECHNICAL COLLEGE \$35,214 40 \$880 4.41% LAKELAND COLLEGE \$4,950 6 \$225 0.62% LAC COURTE OREILLES \$142,876 158 \$904 17.88% MADISON AREA TECHNICAL COLLEGE \$11,107 12 \$931 1.40% MARANATHA COLLEGE \$11,100 1 \$11,100 0.14% MARIAN COLLEGE \$3,300 4 \$825 0.41% MARQUETTE UNIVERSITY \$3,300 3 \$11,100 0.41% MILWAUKEE AREA TECHNICAL COLLEGE \$2,200 3 \$733 0.28% MILWAUKEE SCHOOL OF ENGINEERING \$733 1 \$733 0.09% MORAINE PARK TECHNICAL COLLEGE \$1,100 1 \$1,100 0.14% NICOLET TECHNICAL COLLEGE \$18,700 24 \$779 2.34% NORTHEAST WISCONSIN TECHNICAL COLLEGE \$11,710 0.14% \$11,000 0.55% ST NORBERT COLLEGE \$11,750 12 \$963 1.45% UW CAU CLEGE \$13,354 <t< td=""><td>FOX VALLEY TECHNICAL COLLEGE</td><td>\$17,975</td><td></td><td></td><td>2.25%</td></t<>	FOX VALLEY TECHNICAL COLLEGE	\$17,975			2.25%
LAKELAND COLLEGE \$4,950 6 \$825 0.62% LAC COURTE OREILLES \$142,876 158 \$904 17.88% MADISON AREA TECHNICAL COLLEGE \$11,175 12 \$931 1.40% MARANATHA COLLEGE \$11,100 1 \$1,100 0.14% MARANATHA COLLEGE \$3,300 4 \$825 0.41% MARQUETTE UNIVERSITY \$3,300 3 \$1,100 0.41% MILWAUKEE AREA TECHNICAL COLLEGE \$66,803 73 \$901 8.24% MILWAUKEE AREA TECHNICAL COLLEGE \$2,200 2 \$1,100 0.28% MT MARY COLLEGE \$2,200 2 \$1,100 0.24% MT MARY COLLEGE \$1,100 1 \$1,100 0.44% NORTHE PARK TECHNICAL COLLEGE \$1,100 1 \$1,100 0.44% NORTHECNTRAL TECHNICAL COLLEGE \$1,100 1 \$1,100 0.55% ST NORBERT COLLEGE \$1,500 15 \$1,027 1.93% UW COLLEGE \$15,400 15 \$1,027 </td <td>GATEWAY TECHNICAL COLLEGE</td> <td>\$320</td> <td></td> <td></td> <td>0.04%</td>	GATEWAY TECHNICAL COLLEGE	\$320			0.04%
LAC COURTE OREILLES \$142,876 158 \$904 17.88% MADISON AREA TECHNICAL COLLEGE \$11,175 12 \$931 1.40% MARANATHA COLLEGE \$11,175 12 \$931 1.40% MARANATHA COLLEGE \$1,100 1 \$1,100 0.14% MARAN COLLEGE \$3,300 3 \$1,100 0.41% MARAUETTE UNIVERSITY \$3,300 3 \$733 0.28% MILWAUKEE AREA TECHNICAL COLLEGE \$65,803 73 \$9901 8.24% MILWAUKEE SCHOOL OF ENGINEERING \$733 1 \$733 0.09% MORAINE PARK TECHNICAL COLLEGE \$1,100 0.14% 1NICOLET TECHNICAL COLLEGE \$1,00 0.44% NICOLET TECHNICAL COLLEGE \$18,700 24 \$779 2.34% NORTHEAST WISCONSIN TECHNICAL COLLEGE \$61,378 73 \$841 7.68% NORTHEAST WISCONSIN TECHNICAL COLLEGE \$15,400 15 \$1,027 1.93% UW COLLEGES \$13,354 17 \$786 1.67% UW COL	INDIANHEAD TECHNICAL COLLEGE	\$35,214		\$880	4.41%
MADISON AREA TECHNICAL COLLEGE \$11,175 12 \$931 1.40% MARANATHA COLLEGE \$1,100 1 \$1,100 0.14% MARNATHA COLLEGE \$3,300 4 \$825 0.41% MARQUETTE UNIVERSITY \$3,300 3 \$1,100 0.41% MIDSTATE TECHNICAL COLLEGE \$2,200 3 \$733 0.28% MILWAUKEE AREA TECHNICAL COLLEGE \$65,803 73 \$901 8.24% MILWAUKEE AREA TECHNICAL COLLEGE \$2,200 2 \$1,100 0.28% MT MARY COLLEGE \$1,00 1 \$1,100 0.14% NORTHECHTRAL TECHNICAL COLLEGE \$18,700 24 \$779 2.34% NORTHEAST WISCONSIN TECHNICAL COLLEGE \$61,378 73 \$841 7.68% NORTHLAND COLLEGE \$1,5400 4 \$1,100 0.55% ST NORBERT COLLEGE \$15,400 4 \$1,007 1.93% UW COLLEGES \$13,354 17 \$786 1.67% UW EAU CLAIRE \$11,305 14 <t< td=""><td>LAKELAND COLLEGE</td><td>\$4,950</td><td>6</td><td></td><td>0.62%</td></t<>	LAKELAND COLLEGE	\$4,950	6		0.62%
MARANATHA COLLEGE \$1,100 1 \$1,100 0.14% MARIAN COLLEGE \$3,300 4 \$825 0.41% MARQUETTE UNIVERSITY \$3,300 3 \$1,100 0.41% MIDSTATE TECHNICAL COLLEGE \$2,200 3 \$733 0.28% MILWAUKEE AREA TECHNICAL COLLEGE \$66,803 73 \$901 8.24% MILWAUKEE SCHOOL OF ENGINEERING \$7733 1 \$7733 0.09% MORAINE PARK TECHNICAL COLLEGE \$1,100 1 \$1,100 0.28% MT MARY COLLEGE \$1,100 1 \$1,100 0.14% NICOLET TECHNICAL COLLEGE \$18,700 24 \$779 2.34% NORTHCENTRAL TECHNICAL COLLEGE \$17,150 8 \$894 0.90% NORTHLAND COLLEGE \$1,400 4 \$1,100 0.55% ST NORBERT COLLEGE \$13,354 17 \$786 1.67% UW EAU CLAIRE \$11,550 12 \$963 1.45% UW EAU CLAIRE \$19,250 19 \$1,013	LAC COURTE OREILLES	\$142,876	158	\$904	17.88%
MARIAN COLLEGE \$3,300 4 \$825 0.41% MARQUETTE UNIVERSITY \$3,300 3 \$1,100 0.41% MIDSTATE TECHNICAL COLLEGE \$2,200 3 \$733 0.28% MILWAUKEE AREA TECHNICAL COLLEGE \$2,200 2 \$1,100 0.41% MILWAUKEE SCHOOL OF ENGINEERING \$733 1 \$733 0.09% MORAINE PARK TECHNICAL COLLEGE \$2,200 2 \$1,100 0.14% NICOLET TECHNICAL COLLEGE \$1,100 1 \$1,100 0.14% NICOLET TECHNICAL COLLEGE \$1,750 8 \$894 0.90% NORTHEAST WISCONSIN TECHNICAL COLLEGE \$61,378 73 \$841 7.68% NORTHLAND COLLEGE \$1,400 15 \$1,027 1.93% UW COLLEGES \$15,400 15 \$1,027 1.93% UW COLLEGE \$11,550 12 \$963 1.45% UW EAU CLAIRE \$11,250 19 \$1,013 2.41% UW MADISON \$18,953 21 \$903	MADISON AREA TECHNICAL COLLEGE	\$11,175	12	\$931	1.40%
MARQUETTE UNIVERSITY \$3,300 3 \$1,100 0.41% MIDSTATE TECHNICAL COLLEGE \$2,200 3 \$733 0.28% MILWAUKEE AREA TECHNICAL COLLEGE \$65,803 73 \$901 8.24% MILWAUKEE SCHOOL OF ENGINEERING \$733 1 \$733 0.09% MORAINE PARK TECHNICAL COLLEGE \$2,200 2 \$1,100 0.14% NICOLET TECHNICAL COLLEGE \$1,700 24 \$7779 2.34% NORTHCENTRAL TECHNICAL COLLEGE \$1,710 0.14% \$1,000 0.41% NORTHCENTRAL TECHNICAL COLLEGE \$61,378 73 \$841 7.68% NORTHLAST WISCONSIN TECHNICAL COLLEGE \$61,378 73 \$841 7.68% NORTHLAND COLLEGE \$13,963 4 \$991 0.50% SILVER LAKE COLLEGE \$13,354 17 \$786 1.67% UW COLLEGES \$13,354 17 \$786 1.67% UW GREEN BAY \$18,953 21 \$903 2.37% UW GREEN BAY \$18,953	MARANATHA COLLEGE	\$1,100	1	\$1,100	0.14%
MIDSTATE TECHNICAL COLLEGE \$2,200 3 \$733 0.28% MILWAUKEE AREA TECHNICAL COLLEGE \$65,803 73 \$901 8.24% MILWAUKEE SCHOOL OF ENGINEERING \$733 1 \$733 0.09% MORAINE PARK TECHNICAL COLLEGE \$2,200 2 \$1,100 0.28% MT MARY COLLEGE \$1,100 1 \$1,100 0.14% NICOLET TECHNICAL COLLEGE \$18,700 24 \$779 2.34% NORTHCENTRAL TECHNICAL COLLEGE \$18,700 24 \$779 2.34% NORTHCENTRAL TECHNICAL COLLEGE \$18,700 24 \$779 2.34% NORTHEAST WISCONSIN TECHNICAL COLLEGE \$11,700 4 \$11,100 0.55% ST NORBERT COLLEGE \$3,963 4 \$991 0.50% SILVER LAKE COLLEGE \$15,400 15 \$1,027 1.93% UW COLLEGES \$11,550 12 \$963 1.45% UW GREEN BAY \$18,249 17 \$1,013 2.37% UW ALA CROSSE \$19,250 19	MARIAN COLLEGE	\$3,300	4	\$825	0.41%
MILWAUKEE AREA TECHNICAL COLLEGE \$65,803 73 \$901 8.24% MILWAUKEE SCHOOL OF ENGINEERING \$733 1 \$733 0.09% MORAINE PARK TECHNICAL COLLEGE \$2,200 2 \$1,100 0.28% MT MARY COLLEGE \$1,100 1 \$1,100 0.14% NICOLET TECHNICAL COLLEGE \$18,700 24 \$779 2.34% NORTHCENTRAL TECHNICAL COLLEGE \$18,700 24 \$779 2.34% NORTHEAST WISCONSIN TECHNICAL COLLEGE \$14,400 4 \$1,100 0.55% ST NORBERT COLLEGE \$3,963 4 \$991 0.50% SILVER LAKE COLLEGE \$15,400 15 \$1,027 1.93% UW COLLEGES \$13,354 17 \$786 1.67% UW EAU CLAIRE \$11,550 12 \$963 1.45% UW GREEN BAY \$18,953 21 \$903 2.37% UW ARKSIDE \$19,250 19 \$1,013 2.41% UW MILWAUKEE \$45,100 46 \$980	MARQUETTE UNIVERSITY	\$3,300	3	\$1,100	0.41%
MILWAUKEE SCHOOL OF ENGINEERING \$733 1 \$733 0.09% MORAINE PARK TECHNICAL COLLEGE \$2,200 2 \$1,100 0.28% MT MARY COLLEGE \$1,100 1 \$1,100 0.14% NICOLET TECHNICAL COLLEGE \$1,00 24 \$779 2.34% NORTHCENTRAL TECHNICAL COLLEGE \$7,150 8 \$894 0.90% NORTHCENTRAL TECHNICAL COLLEGE \$61,378 73 \$841 7.68% NORTHLAND COLLEGE \$61,378 73 \$841 7.68% NORTHLAND COLLEGE \$15,400 4 \$1,100 0.55% ST NORBERT COLLEGE \$15,400 15 \$1,027 1.93% UW COLLEGES \$13,354 17 \$786 1.67% UW EAU CLAIRE \$11,550 12 \$963 1.45% UW GREEN BAY \$18,953 21 \$903 2.37% UW MILWAUKEE \$45,100 46 \$980 5.65% UW MILWAUKEE \$11,020 1 \$1,103 3.17% <td></td> <td>\$2,200</td> <td>3</td> <td>\$733</td> <td>0.28%</td>		\$2,200	3	\$733	0.28%
MORAINE PARK TECHNICAL COLLEGE \$2,200 2 \$1,100 0.28% MT MARY COLLEGE \$1,100 1 \$1,100 0.14% NICOLET TECHNICAL COLLEGE \$18,700 24 \$779 2.34% NORTHCENTRAL TECHNICAL COLLEGE \$1,710 0.4 \$1,100 0.5% NORTHEAST WISCONSIN TECHNICAL COLLEGE \$61,378 73 \$841 7.68% NORTHLAND COLLEGE \$61,378 73 \$841 7.68% NORTHLAND COLLEGE \$4,400 4 \$1,100 0.55% ST NORBERT COLLEGE \$3,963 4 \$991 0.50% SILVER LAKE COLLEGE \$15,400 15 \$1,027 1.93% UW COLLEGES \$13,354 17 \$786 1.67% UW RAU CLAIRE \$11,550 12 \$963 1.45% UW GREEN BAY \$18,953 21 \$903 2.37% UW MADISON \$18,249 17 \$1,013 2.41% UW MILWAUKEE \$45,100 46 \$880 5.65% <td>MILWAUKEE AREA TECHNICAL COLLEGE</td> <td>\$65,803</td> <td>73</td> <td>\$901</td> <td>8.24%</td>	MILWAUKEE AREA TECHNICAL COLLEGE	\$65,803	73	\$901	8.24%
MT MARY COLLEGE \$1,100 1 \$1,100 0.14% NICOLET TECHNICAL COLLEGE \$18,700 24 \$779 2.34% NORTHCENTRAL TECHNICAL COLLEGE \$7,150 8 \$894 0.90% NORTHEAST WISCONSIN TECHNICAL COLLEGE \$61,378 73 \$841 7.68% NORTHLAND COLLEGE \$61,378 73 \$841 7.68% NORTHLAND COLLEGE \$61,378 73 \$841 7.68% NORTHLAND COLLEGE \$61,378 73 \$841 7.68% ST NORBERT COLLEGE \$14,400 4 \$1,100 0.55% ST NORBERT COLLEGE \$13,354 17 \$786 1.67% UW COLLEGES \$11,3550 12 \$963 1.45% UW GREEN BAY \$18,953 21 \$903 2.37% UW GREEN BAY \$18,9249 17 \$1,073 2.28% UW MADISON \$18,249 17 \$1,073 2.28% UW MALKEE \$45,100 46 \$980 5.65%	MILWAUKEE SCHOOL OF ENGINEERING	\$733	1	\$733	0.09%
NICOLET TECHNICAL COLLEGE \$18,700 24 \$779 2.34% NORTHCENTRAL TECHNICAL COLLEGE \$7,150 8 \$894 0.90% NORTHEAST WISCONSIN TECHNICAL COLLEGE \$61,378 73 \$841 7.68% NORTHLAND COLLEGE \$61,378 73 \$841 7.68% NORTHLAND COLLEGE \$13,963 4 \$991 0.50% SILVER LAKE COLLEGE \$15,400 15 \$1,027 1.93% UW COLLEGES \$13,354 17 \$786 1.67% UW EAU CLAIRE \$11,550 12 \$963 1.45% UW GREEN BAY \$18,953 21 \$903 2.37% UW MADISON \$18,249 17 \$1,073 2.28% UW MALKEE \$45,100 46 \$980 5.65% UW OSHKOSH \$25,319 25 \$1,013 3.17% UW PLATTEVILLE \$2,700 3 \$900 0.34% UW STOUT \$31,350 31 \$1,011 3.92% UW STOUT </td <td>MORAINE PARK TECHNICAL COLLEGE</td> <td>\$2,200</td> <td>2</td> <td>\$1,100</td> <td>0.28%</td>	MORAINE PARK TECHNICAL COLLEGE	\$2,200	2	\$1,100	0.28%
NORTHCENTRAL TECHNICAL COLLEGE \$7,150 8 \$894 0.90% NORTHEAST WISCONSIN TECHNICAL COLLEGE \$61,378 73 \$841 7.68% NORTHLAND COLLEGE \$4,400 4 \$1,100 0.55% ST NORBERT COLLEGE \$3,963 4 \$991 0.50% SILVER LAKE COLLEGE \$15,400 15 \$1,027 1.93% UW COLLEGES \$13,354 17 \$786 1.67% UW EAU CLAIRE \$11,550 12 \$963 1.45% UW GREEN BAY \$18,953 21 \$903 2.37% UW MADISON \$18,249 17 \$1,013 2.41% UW MALKEE \$45,100 46 \$980 5.65% UW OSHKOSH \$25,319 25 \$1,013 3.17% UW PARKSIDE \$1,100 1 \$1,100 0.14% UW VITER FALLS \$1,100 1 \$1,000 1.38% UW STEVENS POINT \$31,350 31 \$1,101 3.92% UW STEVENS POI	MT MARY COLLEGE	\$1,100	1	\$1,100	0.14%
NORTHEAST WISCONSIN TECHNICAL COLLEGE \$61,378 73 \$841 7.68% NORTHLAND COLLEGE \$4,400 4 \$1,100 0.55% ST NORBERT COLLEGE \$3,963 4 \$991 0.50% SILVER LAKE COLLEGE \$15,400 15 \$1,027 1.93% UW COLLEGES \$13,354 17 \$786 1.67% UW CALIRE \$11,550 12 \$963 1.45% UW GREEN BAY \$18,953 21 \$903 2.37% UW MADISON \$18,249 17 \$1,073 2.28% UW MILWAUKEE \$45,100 46 \$980 5.65% UW OSHKOSH \$25,319 25 \$1,013 3.17% UW PARKSIDE \$1,100 1 \$1,100 0.14% UW RIVER FALLS \$1,100 1 \$1,000 1.38% UW RIVER FALLS \$1,100 1 \$1,000 1.38% UW STEVENS POINT \$31,350 31 \$1,011 3.92% UW STOUT \$11	NICOLET TECHNICAL COLLEGE	\$18,700	24	\$779	2.34%
NORTHLAND COLLEGE \$4,400 4 \$1,100 0.55% ST NORBERT COLLEGE \$3,963 4 \$991 0.50% SILVER LAKE COLLEGE \$15,400 15 \$1,027 1.93% UW COLLEGES \$13,354 17 \$786 1.67% UW EAU CLAIRE \$11,550 12 \$963 1.45% UW GREEN BAY \$18,953 21 \$903 2.37% UW LA CROSSE \$19,250 19 \$1,013 2.41% UW MADISON \$18,249 17 \$1,073 2.28% UW OSHKOSH \$25,319 25 \$1,013 3.17% UW OSHKOSH \$25,319 25 \$1,013 3.17% UW PARKSIDE \$1,100 1 \$1,100 0.14% UW RIVER FALLS \$1,100 1 \$1,000 0.34% UW STEVENS POINT \$31,350 31 \$1,011 3.92% UW STEVENS POINT \$31,350 31 \$1,010 1.46% UW SUPERIOR \$11,658	NORTHCENTRAL TECHNICAL COLLEGE	\$7,150	8	\$894	0.90%
ST NORBERT COLLEGE\$3,9634\$9910.50%SILVER LAKE COLLEGE\$15,40015\$1,0271.93%UW COLLEGES\$13,35417\$7861.67%UW EAU CLAIRE\$11,55012\$9631.45%UW GREEN BAY\$18,95321\$9032.37%UW LA CROSSE\$19,25019\$1,0132.41%UW MADISON\$18,24917\$1,0732.28%UW MALKEE\$45,10046\$9805.65%UW OSHKOSH\$25,31925\$1,0133.17%UW PARKSIDE\$1,1001\$1,1000.14%UW RIVER FALLS\$1,1001\$1,1000.44%UW STEVENS POINT\$31,35031\$1,0113.92%UW WHITEWATER\$8,8008\$1,1001.46%UW WHITEWATER\$8,8008\$1,1001.10%VITERBO UNIVERSITY\$1,1001\$1,1000.14%WESTERN WISCONSIN TECHNICAL COLLEGE\$8,2508\$1,0311.03%	NORTHEAST WISCONSIN TECHNICAL COLLEGE	\$61,378	73	\$841	7.68%
SILVER LAKE COLLEGE\$15,40015\$1,0271.93%UW COLLEGES\$13,35417\$7861.67%UW EAU CLAIRE\$11,55012\$9631.45%UW GREEN BAY\$18,95321\$9032.37%UW LA CROSSE\$19,25019\$1,0132.41%UW MADISON\$18,24917\$1,0732.28%UW MILWAUKEE\$45,10046\$9805.65%UW OSHKOSH\$25,31925\$1,0133.17%UW PARKSIDE\$1,1001\$1,1000.14%UW RIVER FALLS\$1,1001\$1,1000.44%UW STEVENS POINT\$31,35031\$1,0113.92%UW SUPERIOR\$11,65813\$8971.46%UW WHITEWATER\$8,8008\$1,1001.10%VITERBO UNIVERSITY\$1,1001\$1,0000.14%WESTERN WISCONSIN TECHNICAL COLLEGE\$8,2508\$1,0311.03%	NORTHLAND COLLEGE	\$4,400	4	\$1,100	0.55%
UW COLLEGES\$13,35417\$7861.67%UW EAU CLAIRE\$11,55012\$9631.45%UW GREEN BAY\$18,95321\$9032.37%UW LA CROSSE\$19,25019\$1,0132.41%UW MADISON\$18,24917\$1,0732.28%UW MILWAUKEE\$45,10046\$9805.65%UW OSHKOSH\$25,31925\$1,0133.17%UW PARKSIDE\$1,1001\$1,1000.14%UW RIVER FALLS\$1,1001\$1,0000.34%UW STEVENS POINT\$31,35031\$1,0113.92%UW SUPERIOR\$11,00011\$1,0001.38%UW WHITEWATER\$8,8008\$1,1001.10%VITERBO UNIVERSITY\$1,1001\$1,0001.10%WESTERN WISCONSIN TECHNICAL COLLEGE\$8,2508\$1,0311.03%	ST NORBERT COLLEGE	\$3,963	4	\$991	0.50%
UW EAU CLAIRE\$11,55012\$9631.45%UW GREEN BAY\$18,95321\$9032.37%UW LA CROSSE\$19,25019\$1,0132.41%UW MADISON\$18,24917\$1,0732.28%UW MILWAUKEE\$45,10046\$9805.65%UW OSHKOSH\$25,31925\$1,0133.17%UW PARKSIDE\$1,1001\$1,1000.14%UW PLATTEVILLE\$2,7003\$9000.34%UW STEVENS POINT\$31,35031\$1,0113.92%UW STOUT\$11,00011\$1,0001.38%UW SUPERIOR\$11,65813\$8971.46%UW WHITEWATER\$8,8008\$1,1001.10%VITERBO UNIVERSITY\$1,1001\$1,0000.14%WESTERN WISCONSIN TECHNICAL COLLEGE\$8,2508\$1,0311.03%	SILVER LAKE COLLEGE	\$15,400	15	\$1,027	1.93%
UW GREEN BAY\$18,95321\$9032.37%UW LA CROSSE\$19,25019\$1,0132.41%UW MADISON\$18,24917\$1,0732.28%UW MILWAUKEE\$45,10046\$9805.65%UW OSHKOSH\$25,31925\$1,0133.17%UW PARKSIDE\$1,1001\$1,1000.14%UW PLATTEVILLE\$2,7003\$9000.34%UW STEVENS POINT\$31,35031\$1,0113.92%UW STOUT\$11,00011\$1,0001.38%UW SUPERIOR\$11,65813\$8971.46%UW WHITEWATER\$8,8008\$1,1001.10%VITERBO UNIVERSITY\$1,1001\$1,0311.03%	UW COLLEGES	\$13,354	17	\$786	1.67%
UW LA CROSSE\$19,25019\$1,0132.41%UW MADISON\$18,24917\$1,0732.28%UW MILWAUKEE\$45,10046\$9805.65%UW OSHKOSH\$25,31925\$1,0133.17%UW PARKSIDE\$1,1001\$1,1000.14%UW PLATTEVILLE\$2,7003\$9000.34%UW STEVENS POINT\$31,35031\$1,0113.92%UW STOUT\$11,00011\$1,0001.38%UW SUPERIOR\$11,65813\$8971.46%UW WHITEWATER\$8,8008\$1,1001.10%VITERBO UNIVERSITY\$1,1001\$1,0011.03%	UW EAU CLAIRE	\$11,550	12	\$963	1.45%
UW MADISON\$18,24917\$1,0732.28%UW MILWAUKEE\$45,10046\$9805.65%UW OSHKOSH\$25,31925\$1,0133.17%UW PARKSIDE\$1,1001\$1,1000.14%UW PLATTEVILLE\$2,7003\$9000.34%UW RIVER FALLS\$1,1001\$1,1000.14%UW STEVENS POINT\$31,35031\$1,0113.92%UW SUPERIOR\$11,00011\$1,0001.38%UW WHITEWATER\$8,8008\$1,1001.10%VITERBO UNIVERSITY\$1,1001\$1,1000.14%WESTERN WISCONSIN TECHNICAL COLLEGE\$8,2508\$1,0311.03%	UW GREEN BAY	\$18,953	21	\$903	2.37%
UW MILWAUKEE\$45,10046\$9805.65%UW OSHKOSH\$25,31925\$1,0133.17%UW PARKSIDE\$1,1001\$1,1000.14%UW PLATTEVILLE\$2,7003\$9000.34%UW RIVER FALLS\$1,1001\$1,1000.14%UW STEVENS POINT\$31,35031\$1,0113.92%UW STOUT\$11,00011\$1,0001.38%UW SUPERIOR\$11,65813\$8971.46%UW WHITEWATER\$8,8008\$1,1001.10%VITERBO UNIVERSITY\$1,1001\$1,0010.14%WESTERN WISCONSIN TECHNICAL COLLEGE\$8,2508\$1,0311.03%	UW LA CROSSE	\$19,250	19		2.41%
UW OSHKOSH\$25,31925\$1,0133.17%UW PARKSIDE\$1,1001\$1,1000.14%UW PLATTEVILLE\$2,7003\$9000.34%UW RIVER FALLS\$1,1001\$1,1000.14%UW STEVENS POINT\$31,35031\$1,0113.92%UW STOUT\$11,00011\$1,0001.38%UW SUPERIOR\$11,65813\$8971.46%UW WHITEWATER\$8,8008\$1,1001.10%VITERBO UNIVERSITY\$1,1001\$1,0000.14%WESTERN WISCONSIN TECHNICAL COLLEGE\$8,2508\$1,0311.03%	UW MADISON	\$18,249	17		
UW PARKSIDE\$1,1001\$1,1000.14%UW PLATTEVILLE\$2,7003\$9000.34%UW RIVER FALLS\$1,1001\$1,1000.14%UW STEVENS POINT\$31,35031\$1,0113.92%UW STOUT\$11,00011\$1,0001.38%UW SUPERIOR\$11,65813\$8971.46%UW WHITEWATER\$8,8008\$1,1001.10%VITERBO UNIVERSITY\$1,1001\$1,1000.14%WESTERN WISCONSIN TECHNICAL COLLEGE\$8,2508\$1,0311.03%	UW MILWAUKEE	\$45,100	46	\$980	5.65%
UW PLATTEVILLE\$2,7003\$9000.34%UW RIVER FALLS\$1,1001\$1,1000.14%UW STEVENS POINT\$31,35031\$1,0113.92%UW STOUT\$11,00011\$1,0001.38%UW SUPERIOR\$11,65813\$8971.46%UW WHITEWATER\$8,8008\$1,1001.10%VITERBO UNIVERSITY\$1,1001\$1,1000.14%WESTERN WISCONSIN TECHNICAL COLLEGE\$8,2508\$1,0311.03%	UW OSHKOSH	\$25,319	25	\$1,013	3.17%
UW RIVER FALLS\$1,1001\$1,1000.14%UW STEVENS POINT\$31,35031\$1,0113.92%UW STOUT\$11,00011\$1,0001.38%UW SUPERIOR\$11,65813\$8971.46%UW WHITEWATER\$8,8008\$1,1001.10%VITERBO UNIVERSITY\$1,1001\$1,1000.14%WESTERN WISCONSIN TECHNICAL COLLEGE\$8,2508\$1,0311.03%	UW PARKSIDE	\$1,100	1	\$1,100	0.14%
UW STEVENS POINT\$31,35031\$1,0113.92%UW STOUT\$11,00011\$1,0001.38%UW SUPERIOR\$11,65813\$8971.46%UW WHITEWATER\$8,8008\$1,1001.10%VITERBO UNIVERSITY\$1,1001\$1,1000.14%WESTERN WISCONSIN TECHNICAL COLLEGE\$8,2508\$1,0311.03%	UW PLATTEVILLE	\$2,700	3	\$900	0.34%
UW STOUT\$11,00011\$1,0001.38%UW SUPERIOR\$11,65813\$8971.46%UW WHITEWATER\$8,8008\$1,1001.10%VITERBO UNIVERSITY\$1,1001\$1,1000.14%WESTERN WISCONSIN TECHNICAL COLLEGE\$8,2508\$1,0311.03%	UW RIVER FALLS	\$1,100	1	\$1,100	0.14%
UW SUPERIOR\$11,65813\$8971.46%UW WHITEWATER\$8,8008\$1,1001.10%VITERBO UNIVERSITY\$1,1001\$1,1000.14%WESTERN WISCONSIN TECHNICAL COLLEGE\$8,2508\$1,0311.03%	UW STEVENS POINT	\$31,350	31	\$1,011	3.92%
UW WHITEWATER\$8,8008\$1,1001.10%VITERBO UNIVERSITY\$1,1001\$1,1000.14%WESTERN WISCONSIN TECHNICAL COLLEGE\$8,2508\$1,0311.03%	UW STOUT	\$11,000	11	\$1,000	1.38%
VITERBO UNIVERSITY \$1,100 1 \$1,100 0.14% WESTERN WISCONSIN TECHNICAL COLLEGE \$8,250 8 \$1,031 1.03%	UW SUPERIOR	\$11,658	13	\$897	1.46%
VITERBO UNIVERSITY \$1,100 1 \$1,100 0.14% WESTERN WISCONSIN TECHNICAL COLLEGE \$8,250 8 \$1,031 1.03%	UW WHITEWATER	\$8,800	8	\$1,100	1.10%
	VITERBO UNIVERSITY	\$1,100		\$1,100	0.14%
	WESTERN WISCONSIN TECHNICAL COLLEGE	\$8,250	8	\$1,031	1.03%
	TOTAL		876	\$912	100.00%

2002-2003 INDIAN STUDENT ASSISTANCE GRANT

250502		NUMBER OF		
SECTOR	SPENT	AWARDS	AWARD	OF DOLLARS SPENT
INDEPENDENT COLLEGES/UNIVERSITIES	\$52,843	59	\$896	6.62%
UW SYSTEM	\$219,483	225	\$975	27.47%
WTC SYSTEM	\$236,415	271	\$872	29.59%
WISCONSIN TRIBAL COLLEGES	\$290,124	321	\$904	36.32%
TOTAL	\$798,865	876	\$912	100.00%

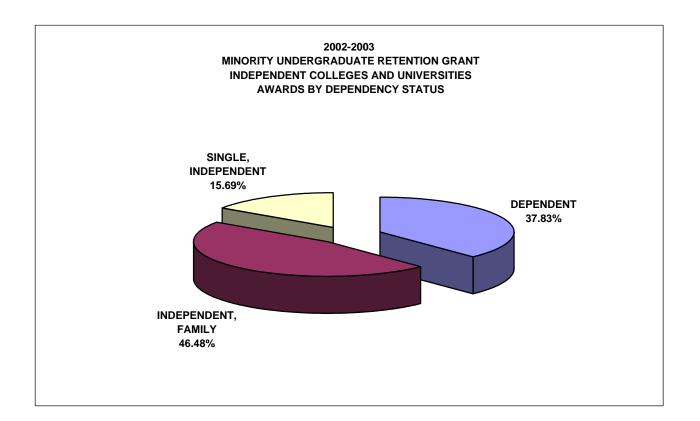


2002-2003 MINORITY UNDERGRADUATE RETENTION GRANT INDEPENDENT COLLEGES/UNIVERSITIES AND TRIBAL COLLEGES

	DOLLARS	NUMBER	AVERAGE	PERCENTAGE
	SPENT	OF AWARDS	AWARD	OF DOLLARS SPENT
ALVERNO COLLEGE	\$81,399	56	\$1,454	22.64%
BELLIN COLLEGE	\$1,160	1	\$1,160	0.32%
BELOIT COLLEGE	\$1,870	2	\$935	0.52%
CARDINAL STRITCH UNIVERSITY	\$57,730	44	\$1,312	16.05%
CARROLL COLLEGE	\$10,360	8	\$1,295	2.88%
CARTHAGE COLLEGE	\$5,546	5	\$1,109	1.54%
COLLEGE OF THE MENOMINEE NATION	\$18,850	8	\$2,356	5.24%
CONCORDIA UNIVERSITY	\$26,228	16	\$1,639	7.29%
EDGEWOOD COLLEGE	\$3,400	4	\$850	0.95%
LAC COURTE OREILLES	\$39,550	20	\$1,978	11.00%
LAKELAND COLLEGE	\$7,300	4	\$1,825	2.03%
LAWRENCE UNIVERSITY	\$2,210	2	\$1,105	0.61%
MARANATHA COLLEGE	\$2,660	4	\$665	0.74%
MARIAN COLLEGE	\$5,600	10	\$560	1.56%
MARQUETTE UNIVERSITY	\$35,820	17	\$2,107	9.96%
MILWAUKEE INSTITUTE OF ART AND DESIGN	\$10,360	7	\$1,480	2.88%
MILWAUKEE SCHOOL OF ENGINEERING	\$10,399	6	\$1,733	2.89%
MOUNT MARY COLLEGE	\$18,000	19	\$947	5.01%
NORTHLAND COLLEGE	\$1,000	1	\$1,000	0.28%
RIPON COLLEGE	\$1,530	2	\$765	0.43%
ST NORBERT COLLEGE	\$9,442	9	\$1,049	2.63%
SILVER LAKE COLLEGE	\$2,620	5	\$524	0.73%
VITERBO COLLEGE	\$4,750	5	\$950	1.32%
WISCONSIN LUTHERAN COLLEGE	\$1,800	4	\$450	0.50%
TOTAL	\$359,584	259	\$1,388	100.00%
	DOLLARS	NUMBER	AVERAGE	PERCENTAGE
YEAR IN SCHOOL	SPENT	OF AWARDS	AWARD	OF DOLLARS SPENT
SOPHOMORES	\$112,795	76	\$1,484	31.37%
JUNIORS	\$120,794	87	\$1,388	33.59%
SENIORS	\$91,657	71	\$1,291	25.49%
5TH YEAR STUDENTS	\$34,338	25	\$1,374	9.55%
TOTAL	\$359,584	259	\$1,388	100.00%
	DOLLARS	NUMBER	AVERAGE	PERCENTAGE
STATUS OF RECIPIENTS	SPENT	OF AWARDS	AWARD	OF DOLLARS SPENT
DEPENDENT	\$136,013	102	\$1,333	37.83%
INDEPENDENT, FAMILY	\$167,145	117	\$1,429	46.48%
SINGLE, INDEPENDENT	\$56,426	40	\$1,411	15.69%
TOTAL	\$359,584	259	\$1,388	100.00%
MINORITY UNDERGRADUATE RETENTION GRANT	DOLLARS	NUMBER	AVERAGE	PERCENTAGE
BY GROUP	SPENT	OF AWARDS	AWARD	OF DOLLARS SPENT
AFRICAN-AMERICAN	\$186,905	142	\$1,316	51.98%
AMERICAN INDIAN	\$67,628	36	\$1,879	18.81%
ASIAN-AMERICAN	\$40,463	34	\$1,190	11.25%
HISPANIC	\$64,588	47	\$1,374	17.96%
TOTAL	\$359,584	259	\$1,388	100.00%

2002-2003 MINORITY UNDERGRADUATE RETENTION GRANT INDEPENDENT COLLEGES/UNIVERSITIES AND TRIBAL COLLEGES

MINORITY UNDERGRADUATE RETENTION GRANT	DOLLARS	NUMBER	AVERAGE	PERCENTAGE
INDEPENDENT - BY SECTOR	SPENT	OF AWARDS	AWARD	OF DOLLARS SPENT
INDEPENDENT COLLEGES AND UNIVERSITIES	\$301,184	231	\$1,304	83.76%
TRIBAL COLLEGES	\$58,400	28	\$2,086	16.24%
TOTAL	\$359,584	259	\$1,388	100.00%



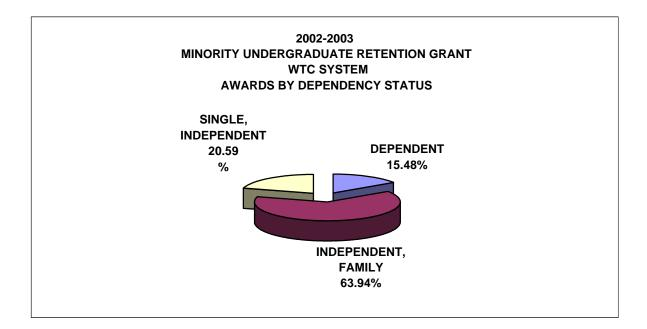
2002-2003 MINORITY UNDERGRADUATE RETENTION GRANT wtc system

	DOLLARS	NUMBER	AVERAGE	PERCENTAGE
COLLEGE OR UNIVERSITY	SPENT	OF AWARDS	AWARD	OF DOLLARS SPENT
BLACKHAWK TECHNICAL COLLEGE	\$7,400	8	\$925	1.96%
CHIPPEWA VALLEY TECHNICAL COLLEGE	\$1,800	13	\$138	0.48%
FOX VALLEY TECHNICAL COLLEGE	\$10,331	19	\$544	2.73%
GATEWAY TECHNICAL COLLEGE	\$6,100	16	\$381	1.61%
INDIANHEAD TECHNICAL COLLEGE	\$2,500	2	\$1,250	0.66%
LAKESHORE TECHNICAL COLLEGE	\$4,300	6	\$717	1.14%
MADISON AREA TECHNICAL COLLEGE	\$108,615	51	\$2,130	28.71%
MIDSTATE TECHNICAL COLLEGE	\$2,600	4	\$650	0.69%
MILWAUKEE AREA TECHNICAL COLLEGE	\$219,870	253	\$869	58.13%
MORAINE PARK TECHNICAL COLLEGE	\$1,100	2	\$550	0.29%
NICOLET AREA TECHNICAL COLLEGE	\$2,700	2	\$1,350	0.71%
NORTHEAST TECHNICAL COLLEGE	\$3,300	5	\$660	0.87%
NORTHCENTRAL TECHNICAL COLLEGE	\$1,500	5	\$300	0.40%
SOUTHWEST WISCONSIN TECHNICAL COLLEGE	\$0	0	\$0	0.00%
WAUKESHA COUNTY TECHNICAL COLLEGE	\$2,900	6	\$483	0.77%
WESTERN WISCONSIN TECHNICAL COLLEGE	\$3,250	7	\$464	0.86%
TOTALS	\$378,266	399	\$948	100.00%

	DOLLARS	NUMBER	AVERAGE	PERCENTAGE
YEAR IN SCHOOL	SPENT	OF AWARDS	AWARD	OF DOLLARS SPENT
2ND YEAR	\$313,992	335	\$937	83.01%
3RD YEAR	\$45,541	45	\$1,012	12.04%
4TH YEAR	\$14,233	16	\$890	3.76%
5TH YEAR STUDENTS	\$4,500	3	\$1,500	1.19%
TOTAL	\$378,266	399	\$948	100.00%
	DOLLARS	NUMBER	AVERAGE	PERCENTAGE
STATUS OF RECIPIENTS	SPENT	OF AWARDS	AWARD	OF DOLLARS SPENT
DEPENDENT	\$58,567	66	\$887	15.48%
INDEPENDENT, FAMILY	\$241,833	263	\$920	63.94%
SINGLE, INDEPENDENT	\$77,866	70	\$1,112	20.59%
TOTAL	\$378,266	399	\$948	100.00%
MINORITY UNDERGRADUATE RETENTION GRANT	DOLLARS	NUMBER	AVERAGE	PERCENTAGE
BY CROUP	CDENT			OF DOLLARS SPENT

BY GROUP	SPENT	OF AWARDS	AWARD	OF DOLLARS SPENT
AFRICAN- AMERICAN	\$229,393	234	\$980	60.64%
AMERICAN INDIAN	\$12,601	14	\$900	3.33%
ASIAN-AMERICAN	\$72,292	79	\$915	19.11%
HISPANIC	\$63,980	72	\$889	16.92%
TOTAL	\$378,266	399	\$948	100.00%

2002-2003 MINORITY UNDERGRADUATE RETENTION GRANT wtc system



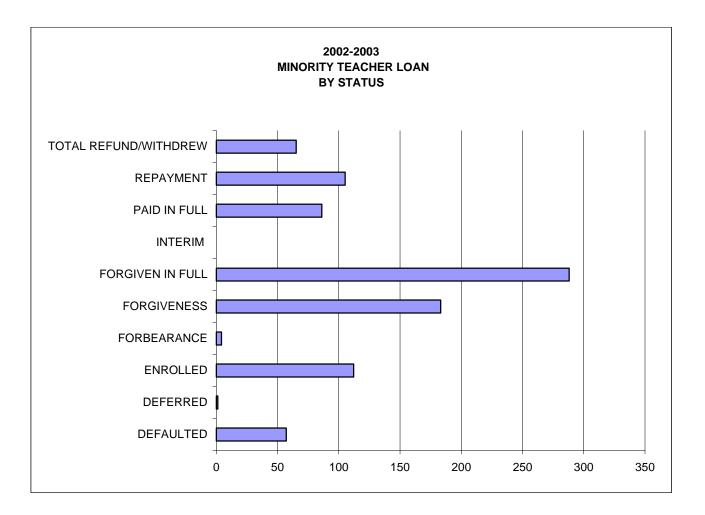
2002-2003 MINORITY TEACHER LOAN

	DOLLARS	NUMBER	AVERAGE	PERCENTAGE OF
COLLEGE OR UNIVERSITY	SPENT	OF AWARDS	AWARD	DOLLARS SPENT
ALVERNO COLLEGE	\$45,000	23	\$1,957	18.75%
CARDINAL STRITCH UNIVERSITY	\$6,000	5	\$1,200	2.50%
CARROLL COLLEGE	\$2,500	1	\$2,500	1.04%
EDGEWOOD COLLEGE	\$5,000	2	\$2,500	2.08%
MARQUETTE UNIVERSITY	\$15,000	6	\$2,500	6.25%
SILVER LAKE COLLEGE	\$5,000	2	\$2,500	2.08%
UW MADISON	\$14,000	6	\$2,333	5.83%
UW MILWAUKEE	\$103,912	43	\$2,417	43.30%
UW OSHKOSH	\$8,595	4	\$2,149	3.58%
UW PARKSIDE	\$7,500	4	\$1,875	3.12%
UW WHITEWATER	\$25,000	11	\$2,273	10.42%
WISCONSIN LUTHERAN COLLEGE	\$2,500	1	\$2,500	1.04%
TOTAL	\$240,007	108	\$2,222	100.00%

	DOLLARS	NUMBER	AVERAGE	PERCENTAGE OF
SECTOR	SPENT	OF AWARDS	AWARD	DOLLARS SPENT
INDEPENDENT COLLEGES/UNIVERSITIES	\$81,000	40	\$2,025	33.75%
UW SYSTEM	\$159,007	68	\$2,338	66.25%
TOTAL	\$240,007	108	\$2,222	100.00%

2002-2003 MINORITY TEACHER LOAN

	NUMBER	PERCENTAGE
STATUS OF RECIPIENTS	OF RECIPIENTS	OF RECIPIENTS
DEFAULTED	57	6.33%
DEFERRED	1	0.11%
ENROLLED	112	12.43%
FORBEARANCE	4	0.44%
FORGIVENESS	183	20.31%
FORGIVEN IN FULL	288	31.96%
INTERIM	0	0.00%
PAID IN FULL	86	9.54%
REPAYMENT	105	11.65%
TOTAL REFUND/WITHDREW	65	7.21%
TOTAL	901	100.00%



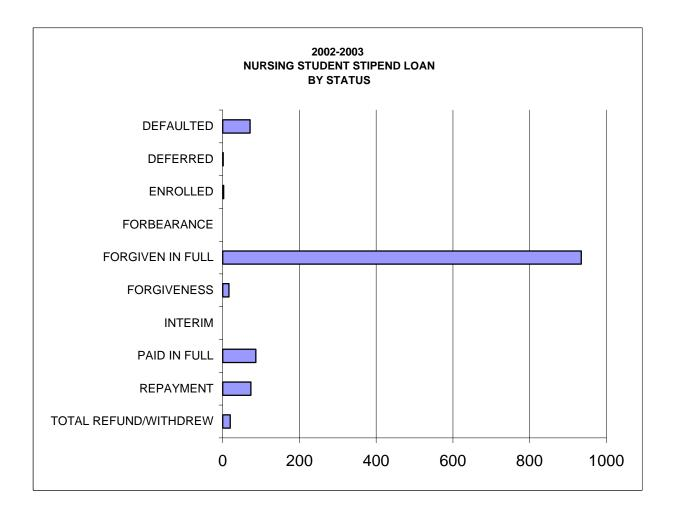
2002-2003 NURSING LOAN PROGRAM

	DOLLARS	NUMBER	AVERAGE	PERCENTAGE OF
COLLEGE OR UNIVERSITY	SPENT	OF AWARDS	AWARD	DOLLARS SPENT
ALVERNO COLLEGE	\$15,000	7	\$2,143	3.34%
BELLIN COLLEGE	\$21,115	, 11	\$1,920	4.70%
BLACKHAWK TECHNICAL COLLEGE	\$12,750	24	\$531	2.84%
CARDINAL STRITCH UNIVERSITY	\$14,000	13	\$1,077	3.11%
CARROLL COLLEGE	\$13,235	5	\$2,647	2.94%
CHIPPEWA VALLEY TECHNICAL COLLEGE	\$13,231	11	\$2,047 \$1,203	2.94%
EDGEWOOD COLLEGE	\$16,235	7	\$2,319	3.61%
FOX VALLEY TECHNICAL COLLEGE	\$15,735	32	\$492	3.50%
GATEWAY TECHNICAL COLLEGE	\$15,661	14	\$1,119	3.48%
INDIANHEAD TECHNICAL COLLEGE	\$19,235	9	\$2,137	4.28%
LAKESHORE TECHNICAL COLLEGE	\$13,325	5	\$2,137 \$2,665	2.96%
MADISON AREA TECHNICAL COLLEGE	\$13,235	9	\$2,003 \$1,471	2.94%
MARANATHA COLLEGE	\$3,000	5	\$3,000	0.67%
MARIAN COLLEGE	\$3,000 \$16,235	8		3.61%
MARQUETTE UNIVERSITY	\$10,235	o 7	\$2,029 \$1,571	
				2.45%
	\$14,990 \$16,335	16	\$937 \$061	3.33%
	\$16,335	17	\$961	3.63%
MILWAUKEE SCHOOL OF ENGINEERING	\$12,998	5	\$2,600	2.89%
MORAINE PARK TECHNICAL COLLEGE	\$19,741	17	\$1,161	4.39%
	\$13,235	9	\$1,471	2.94%
	\$11,025	9	\$1,225	2.45%
NORTH CENTRAL TECHNICAL COLLEGE	\$11,555	7	\$1,651	2.57%
NORTHEAST TECHNICAL COLLEGE	\$14,234	8	\$1,779	3.17%
SOUTHWEST TECHNICAL COLLEGE	\$19,235	17	\$1,131	4.28%
UW EAU CLAIRE	\$13,235	6	\$2,206	2.94%
UW GREEN BAY	\$13,236	8	\$1,655	2.94%
UW MADISON	\$8,500	3	\$2,833	1.89%
UW MILWAUKEE	\$11,396	6	\$1,899	2.54%
UW OSHKOSH	\$12,122	11	\$1,102	2.70%
UW PARKSIDE	\$6,485	4	\$1,621	1.44%
VITERBO COLLEGE	\$12,750	8	\$1,594	2.84%
WAUKESHA COUNTY TECHNICAL COLLEGE	\$12,200	6	\$2,033	2.71%
WESTERN WISCONSIN TECHNICAL COLLEGE	\$13,235	7	\$1,891	2.94%
TOTAL	\$449,499	327	\$1,375	100.00%
SECTOR	DOLLARS		_	PERCENTAGE OF
	SPENT		AWARD	DOLLARS SPENT
INDEPENDENT COLLEGES/UNIVERSITIES	\$148,803	81	\$1,837	33.10%
UW SYSTEM	\$64,974	38	\$1,710	14.46%
	\$235,722	208	\$1,133	52.44%
WISCONSIN TRIBAL COLLEGES	\$0	0	\$0	0.00%
TOTAL	\$449,499	327	\$1,375	100.00%

* 2002-2003 WAS THE FIRST YEAR OF THE NURSING STUDENT LOAN.

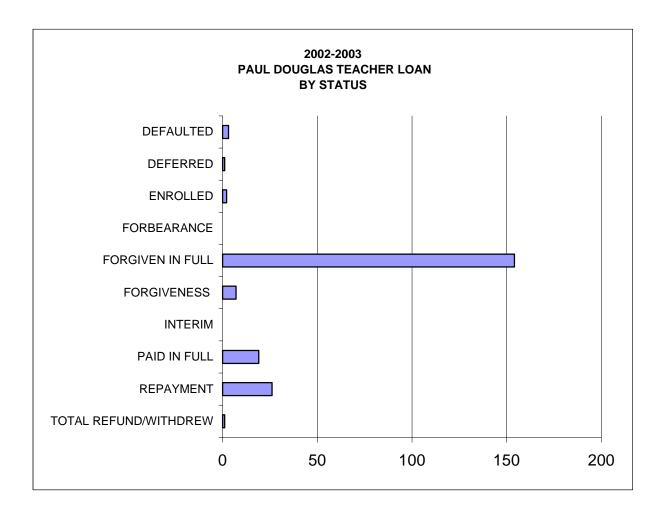
2002-2003 NURSING STUDENT STIPEND LOAN

	NUMBER OF	PERCENTAGE
STATUS OF RECIPIENTS	RECIPIENTS	OF RECIPIENTS
DEFAULTED	71	5.91%
DEFERRED	1	0.08%
ENROLLED	2	0.17%
FORBEARANCE	0	0.00%
FORGIVENESS	16	1.33%
FORGIVEN IN FULL	934	77.70%
INTERIM	0	0.00%
PAID IN FULL	86	7.15%
REPAYMENT	73	6.07%
TOTAL REFUND/WITHDREW	19	1.58%
TOTAL	1202	100.00%



2002-2003 PAUL DOUGLAS TEACHER LOAN

	NUMBER OF	PERCENTAGE
STATUS OF RECIPIENTS	RECIPIENTS	OF RECIPIENTS
DEFAULTED	3	1.41%
DEFERRED	1	0.47%
ENROLLED	2	0.94%
FORBEARANCE	0	0.00%
FORGIVENESS	7	3.29%
FORGIVEN IN FULL	154	72.30%
INTERIM	0	0.00%
PAID IN FULL	19	8.92%
REPAYMENT	26	12.21%
TOTAL REFUND/WITHDREW	1	0.47%
TOTAL	213	100.00%



2002-2003 TALENT INCENTIVE PROGRAM GRANT

TALENT INCENTIVE PROGRAM	TALENT INCENTIVE PROGRAM GRANT						
	DOLLARS	NUMBER	AVERAGE	PERCENTAGE OF			
COLLEGE OR UNIVERSITY	SPENT	OF AWARDS	AWARD	DOLLARS SPENT			
ALVERNO COLLEGE	\$204,450	154	\$1,328	3.42%			
BELLIN COLLEGE	\$4,900	4	\$1,225	0.08%			
BELLIN/ GREEN BAY	\$3,600	2	\$1,800	0.06%			
BELOIT COLLEGE	\$1,820	2	\$910	0.03%			
BLACKHAWK TECHNICAL COLLEGE	\$27,000	19	\$1,421	0.45%			
CARDINAL STRITCH UNIVERSITY	\$34,694	26	\$1,334	0.58%			
CARROLL COLLEGE	\$76,914	55	\$1,398	1.29%			
CARTHAGE COLLEGE	\$27,414	22	\$1,246	0.46%			
CHIPPEWA VALLEY TECHNICAL COLLEGE	\$145,711	121	\$1,204	2.44%			
COLLEGE OF MENOMINEE NATION	\$35,521	28	\$1,269	0.59%			
CONCORDIA UNIVERSITY	\$20,020	16	\$1,251	0.33%			
EDGEWOOD COLLEGE	\$38,114	29	\$1,314	0.64%			
FOX VALLEY TECHNICAL COLLEGE	\$20,200	16	\$1,263	0.34%			
GATEWAY TECHNICAL COLLEGE	\$66,346	60	\$1,106	1.11%			
INDIANHEAD TECHNICAL COLLEGE	\$114,800	85	\$1,351	1.92%			
LAKELAND COLLEGE	\$57,208	41	\$1,395	0.96%			
LAKESHORE TECHNICAL COLLEGE	\$93,700	63	\$1,487	1.57%			
LAWRENCE UNIVERSITY	\$15,667	11	\$1,424	0.26%			
LAC COURTE OREILLES	\$153,840	114	\$1,349	2.57%			
MADISON AREA TECHNICAL COLLEGE	\$64,825	45	\$1,441	1.08%			
MARANATHA COLLEGE	\$8,023	6	\$1,337	0.13%			
MARIAN COLLEGE	\$88,878	70	\$1,270	1.49%			
MARQUETTE UNIVERSITY	\$294,900	207	\$1,425	4.93%			
MIDSTATE TECHNICAL COLLEGE	\$46,444	40	\$1,161	0.78%			
MILWAUKEE AREA TECHNICAL COLLEGE	\$687,798	506	\$1,359	11.51%			
MILWAUKEE INSTITUTE OF ART AND DESIGN	\$26,079	21	\$1,242	0.44%			
MILWAUKEE SCHOOL OF ENGINEERING	\$36,567	27	\$1,354	0.61%			
MORAINE PARK TECHNICAL COLLEGE	\$44,776	44	\$1,018	0.75%			
MT MARY COLLEGE	\$58,070	48	\$1,210	0.97%			
NICOLET TECHNICAL COLLEGE	\$65,634	59	\$1,112	1.10%			
NORTH CENTRAL TECHNICAL COLLEGE	\$38,300	36	\$1,064	0.64%			
NORTHEAST TECHNICAL COLLEGE	\$45,410	40	\$1,135	0.76%			
NORTHLAND COLLEGE	\$34,800	26	\$1,338	0.58%			
RIPON COLLEGE	\$41,960	29	\$1,447	0.70%			
ST NORBERT COLLEGE	\$91,516	62	\$1,476	1.53%			
SILVER LAKE COLLEGE	\$41,265	32	\$1,290	0.69%			
SOUTHWEST TECHNICAL COLLEGE	\$42,343	36	\$1,176	0.71%			
UW COLLEGES	\$184,823	152	\$1,216	3.09%			
UW EAU CLAIRE	\$284,537	214	\$1,330	4.76%			
UW GREEN BAY	\$146,465	115	\$1,274	2.45%			
UW LA CROSSE	\$172,208	150	\$1,148	2.88%			
UW MADISON	\$350,384	279	\$1,256	5.86%			
UW MILWAUKEE	\$584,234	455	\$1,284	9.77%			
UW OSHKOSH	\$146,903	111	\$1,323	2.46%			
UW PARKSIDE	\$227,396	168	\$1,354	3.80%			
UW PLATTEVILLE	\$78,957	61	\$1,294	1.32%			
UW RIVER FALLS	\$60,300	46	\$1,311	1.01%			
UW STEVENS POINT	\$213,923	168	\$1,273	3.58%			
UW STOUT	\$200,717	164	\$1,224	3.36%			
	Ψ200,/ 1/	-0-	ψ , 227	0.0070			

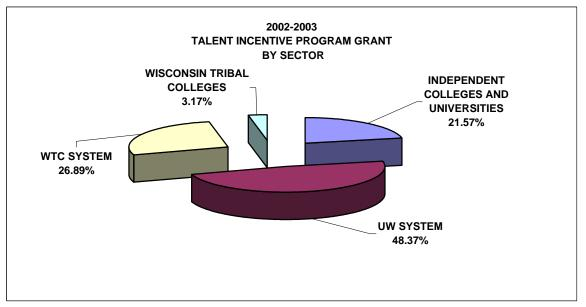
2002-2003 TALENT INCENTIVE PROGRAM GRANT

	DOLLARS	NUMBER	AVERAGE	PERCENTAGE OF
COLLEGE OR UNIVERSITY	SPENT	OF AWARDS	AWARD	DOLLARS SPENT
UW SUPERIOR	\$59,358	44	\$1,349	0.99%
UW WHITEWATER	\$181,458	141	\$1,287	3.04%
VITERBO COLLEGE	\$70,573	50	\$1,411	1.18%
WAUKESHA COUNTY TECHNICAL COLLEGE	\$19,897	20	\$995	0.33%
WESTERN WISCONSIN TECHNICAL COLLEGE	\$84,486	63	\$1,341	1.41%
WISCONSIN LUTHERAN COLLEGE	\$12,000	8	\$1,500	0.20%
TOTAL	5,978,126	4,611	\$1,296	100.00%

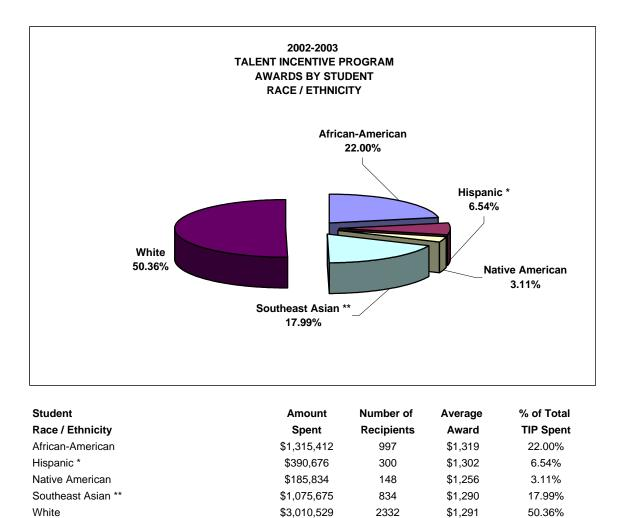
	DOLLARS	NUMBER	AVERAGE	PERCENTAGE OF
SECTOR	SPENT	OF AWARDS	AWARD	DOLLARS SPENT
INDEPENDENT COLLEGES/UNIVERSITIES	\$1,289,432	948	\$1,360	21.57%
UW SYSTEM	\$2,891,663	2,268	\$1,275	48.37%
WTC SYSTEM	\$1,607,669	1,253	\$1,283	26.89%
WISCONSIN TRIBAL COLLEGES	\$189,361	142	\$1,334	3.17%
TOTAL	\$5,978,125	4,611	\$1,296	100.00%

	DOLLARS	NUMBER	AVERAGE	PERCENTAGE OF
YEAR IN SCHOOL	SPENT	OF AWARDS	AWARD	DOLLARS SPENT
FRESHMEN	\$2,950,746	2,238	\$1,318	49.36%
SOPHOMORES	\$1,410,540	1,100	\$1,282	23.60%
JUNIORS	\$857,772	662	\$1,296	14.35%
SENIORS	\$558,315	438	\$1,275	9.33%
5th YEAR	\$200,752	173	\$1,160	3.36%
TOTAL	\$5,978,125	4,611	\$1,296	100.00%
	DOLLARS	NUMBER	AVERAGE	PERCENTAGE OF

	DOLLARS	NUMBER	AVERAGE	PERCENTAGE OF
STATUS OF RECIPIENTS	SPENT	OF AWARDS	AWARD	DOLLARS SPENT
DEPENDENT	\$3,846,297	2,943	\$1,307	64.34%
INDEPENDENT, FAMILY	1,607,668	1,259	\$1,277	26.89%
SINGLE, INDEPENDENT	\$524,160	409	\$1,282	8.77%
TOTAL	\$5,978,125	4,611	\$1,296	100.00%



2002-2003 TALENT INCENTIVE PROGRAM GRANT



* A person of any race who ancestors originated in Mexico, Puerto Rico, Cuba, Central American or South America, or whose culture or orgin is Spanish.

\$5,978,126

4611

\$1,296

100.00%

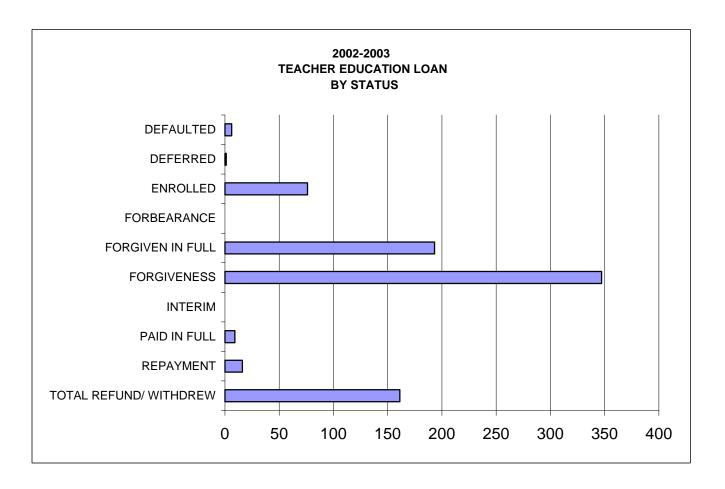
** A person who is admitted to the United States after December 31, 1975, and who either is a former citizen of Laos, Vietnam, or Cambodia or whose ancestor was or is a citizen of Laos, Vietnam, or Cambodia.

Total

2002-2003 TEACHER EDUCATION LOAN

	DOLLARS	NUMBER	AVERAGE	PERCENTAGE OF
COLLEGE OR UNIVERSITY	SPENT	OF AWARDS	AWARD	DOLLARS SPENT
MILWAUKEE TEACHER EDUCATION CENTER	\$271,500	168	\$1,616	100%

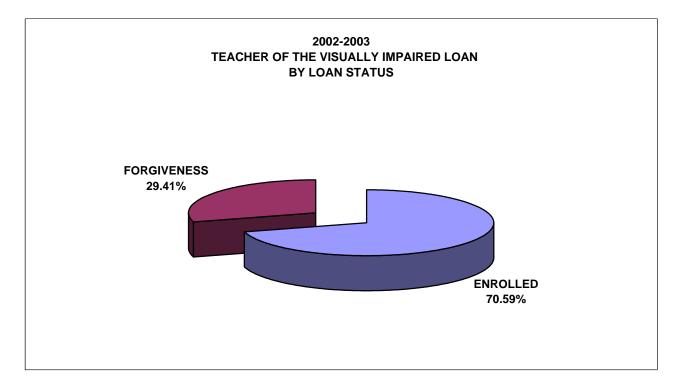
STATUS OF RECIPIENTS STATUS	NUMBER OF RECIPIENTS	PERCENTAGE OF OF RECIPIENTS
DEFAULTED	6	0.74%
DEFERRED	1	0.12%
ENROLLED	76	9.39%
FORBEARANCE	0	0.00%
FORGIVENESS	347	42.89%
FORGIVEN IN FULL	193	23.86%
INTERIM	0	0.00%
PAID IN FULL	9	1.11%
REPAYMENT	16	1.98%
TOTAL REFUND/ WITHDREW	161	19.90%
TOTAL	809	100.00%



2002-2003 TEACHER OF THE VISUALLY IMPAIRED LOAN

	DOLLARS	NUMBER	AVERAGE	PERCENTAGE OF
COLLEGE OR UNIVERSITY	SPENT	OF AWARDS	AWARD	DOLLARS SPENT
NORTHERN ILLINOIS UNIVERSITY	\$45,000.00	5	\$9,000	52.36%
SILVER LAKE COLLEGE	\$40,946.00	8	\$5,118	47.64%
TOTAL	\$85,946.00	13	\$6,611	100.00%
	DOLLARS	NUMBER	AVERAGE	PERCENTAGE OF
DEPENDENCY STATUS	SPENT	OF AWARDS	AWARD	DOLLARS SPENT
DEPENDENT	\$10,000.00	1	\$10,000	11.64%
INDEPENDENT	\$75,946.00	12	\$6,329	88.36%
TOTALS	\$85,946.00	13	\$6,611	100.00%
	DOLLARS	NUMBER	AVERAGE	PERCENTAGE OF
GRADUATE/UNDERGRADUATE STUDENT	SPENT	OF AWARDS	AWARD	DOLLARS SPENT
GRADUATE STUDENT	\$65,946.00	11	\$5,995	76.73%
UNDERGRADUATE	\$20,000.00	2	\$10,000	23.27%
TOTALS	\$85,946.00	13	\$6,611	100.00%

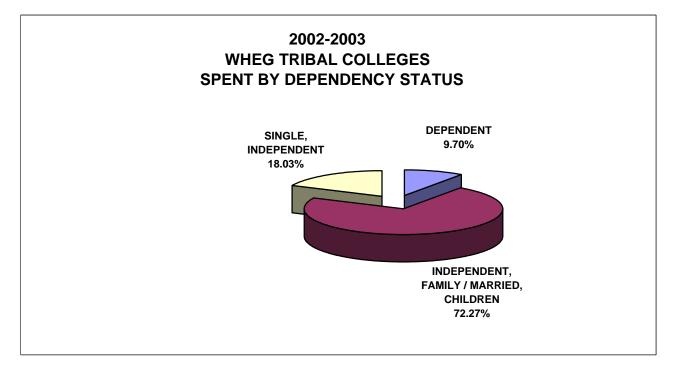
		PERCENTAGE OF
STATUS OF ALL RECIPIENTS	OF RECIPIENTS	DOLLARS SPENT
ENROLLED	12	70.59%
FORGIVENESS	5	29.41%
TOTAL	17	100.00%



2002-2003 WHEG TRIBAL COLLEGES*

	DOLLARS	NUMBER OF	AVERAGE	PERCENTAGE
WISCONSIN TRIBAL COLLEGES	SPENT	AWARDS	AWARD	OF DOLLARS SPENT
COLLEGE OF THE MENOMINEE NATION	\$198,802	142	\$1,400	49.36%
LAC COURTE OREILLES OJIBWA	\$203,987	142	\$1,437	50.64%
TOTAL	\$402,789	284	\$1,418	100.00%

YEAR IN SCHOOL	DOLLARS SPENT	NUMBER OF AWARDS	AVERAGE AWARD	PERCENTAGE OF DOLLARS SPENT
FRESHMEN	\$230,724	166	\$1,390	57.28%
SOPHOMORES	\$155,250	104	\$1,493	38.55%
JUNIORS	\$15,915	13	\$1,224	3.95%
SENIORS	\$900	1	\$900	0.22%
TOTAL	\$402,789	284	\$1,418	100.00%



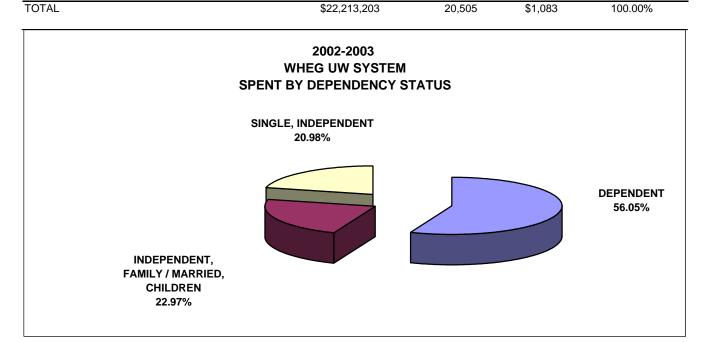
STATUS OF RECIPIENTS	DOLLARS SPENT	NUMBER OF AWARDS	AVERAGE AWARD	PERCENTAGE OF DOLLARS SPENT
STATUS OF RECIPIENTS	SPENI	AWARDS	AWARD	OF DULLARS SPENT
DEPENDENT	\$39,071	32	\$1,221	9.70%
INDEPENDENT, FAMILY / MARRIED, CHILDREN	\$291,081	197	\$1,478	72.27%
SINGLE, INDEPENDENT	\$72,637	55	\$1,321	18.03%
TOTAL	\$402,789	284	\$1,418	100.00%

* 1999-2000 was first year of Wisconsin Tribal WHEG.

2002-2003 WHEG UNIVERSITY OF WISCONSIN SYSTEM

5TH YEAR STUDENTS

	DOLLARS	NUMBER OF	AVERAGE	PERCENTAGE
UNIVERSITY	SPENT	AWARDS	AWARD	OF DOLLARS SPENT
UW COLLEGES	\$2,433,076	2,322	\$1,048	10.95%
UW EAU CLAIRE	\$1,518,122	1,419	\$1,070	6.83%
UW GREEN BAY	\$862,043	835	\$1,032	3.88%
UW LA CROSSE	\$1,234,898	1,155	\$1,069	5.56%
UW MADISON	\$2,419,406	2,257	\$1,072	10.89%
UW MILWAUKEE	\$3,962,990	3,533	\$1,122	17.84%
UW OSHKOSH	\$1,773,341	1,663	\$1,066	7.98%
UW PARKSIDE	\$1,019,470	883	\$1,155	4.59%
UW PLATTEVILLE	\$1,113,790	1,020	\$1,092	5.01%
UW RIVER FALLS	\$709,783	648	\$1,095	3.20%
UW STEVENS POINT	\$1,798,319	1,643	\$1,095	8.10%
UW STOUT	\$1,389,144	1,290	\$1,077	6.25%
UW SUPERIOR	\$487,134	450	\$1,083	2.20%
UW WHITEWATER	\$1,491,687	1,387	\$1,075	6.72%
TOTAL	\$22,213,203	20,505	\$1,083	100%
	DOLLARS	NUMBER OF	AVERAGE	PERCENTAGE
YEAR IN SCHOOL	SPENT	AWARDS	AWARD	OF DOLLARS SPENT
FRESHMEN	\$5,952,444	5,658	\$1,052	26.80%
SOPHOMORES	\$5,128,753	4,666	\$1,099	23.08%
JUNIORS	\$5,078,053	4,513	\$1,125	22.86%
SENIORS	\$3,704,210	3,372	\$1,099	16.68%



\$2,349,743

2,296

\$1,023

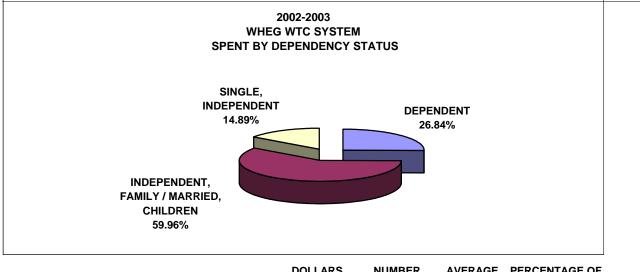
10.58%

STATUS OF RECIPIENTS	DOLLARS SPENT	NUMBER OF AWARDS	AVERAGE AWARD	PERCENTAGE OF DOLLARS SPENT
DEPENDENT	\$12,450,180	11,942	\$1,043	56.05%
INDEPENDENT, FAMILY / MARRIED, CHILDREN	\$5,103,615	4,253	\$1,200	22.97%
SINGLE, INDEPENDENT	\$4,659,408	4,310	\$1,081	20.98%
TOTAL	\$22,213,203	20,505	\$1,083	100.00%

2002-2003 WHEG WISCONSIN TECHNICAL COLLEGE SYSTEM

	DOLLARS	NUMBER	AVERAGE	PERCENTAGE OF
COLLEGE	SPENT	OF AWARDS	AWARD	DOLLARS SPENT
BLACKHAWK TECHNICAL COLLEGE	\$552,770	736	\$751	3.85%
CHIPPEWA VALLEY TECHNICAL COLLEGE	\$1,103,454	1,572	\$702	7.68%
FOX VALLEY TECHNICAL COLLEGE	\$811,184	1,233	\$658	5.65%
GATEWAY TECHNICAL COLLEGE	\$993,287	1,361	\$730	6.91%
INDIANHEAD TECHNICAL COLLEGE	\$766,760	1,049	\$731	5.34%
LAKESHORE TECHNICAL COLLEGE	\$370,392	520	\$712	2.58%
MADISON AREA TECHNICAL COLLEGE	\$1,367,259	1,994	\$686	9.51%
MIDSTATE TECHNICAL COLLEGE	\$561,063	803	\$699	3.90%
MILWAUKEE AREA TECHNICAL COLLEGE	\$3,598,000	4,900	\$734	25.04%
MORAINE PARK TECHNICAL COLLEGE	\$401,445	601	\$668	2.79%
NICOLET TECHNICAL COLLEGE	\$391,344	545	\$718	2.72%
NORTHCENTRAL TECHNICAL COLLEGE	\$918,823	1,294	\$710	6.39%
NORTHEAST WISCONSIN TECHNICAL	\$621,145	859	\$723	4.32%
SOUTHWEST TECHNICAL COLLEGE	\$440,027	599	\$735	3.06%
WAUKESHA COUNTY TECHNICAL COLLEGE	\$371,459	545	\$682	2.58%
WESTERN WISCONSIN TECHNICAL COLLEGE	\$1,101,439	1,501	\$734	7.66%
TOTAL	\$14,369,851	20,112	\$714	100.00%

	DOLLARS	NUMBER	AVERAGE	PERCENTAGE OF
YEAR IN SCHOOL	SPENT	OF AWARDS	AWARD	DOLLARS SPENT
FRESHMEN	\$9,328,825	13,068	\$714	64.92%
SOPHOMORES	\$4,078,729	5,613	\$727	28.38%
JUNIORS	\$715,420	1,043	\$686	4.98%
SENIORS	\$179,326	288	\$623	1.25%
5TH YEAR STUDENTS	\$67,551	100	\$676	0.47%
TOTAL	\$14,369,851	20,112	\$714	100.00%



	DOLLARS	NUMBER	AVERAGE	PERCENTAGE OF
STATUS OF RECIPIENTS	SPENT	OF AWARDS	AWARD	DOLLARS SPENT
DEPENDENT	\$3,614,439	5,671	\$637	25.15%
INDEPENDENT, FAMILY / MARRIED, CHILDREN	\$8,615,847	11,082	\$777	59.96%
SINGLE, INDEPENDENT	\$2,139,565	3,359	\$637	14.89%
TOTAL	\$14,369,851	20,112	\$714	100.00%

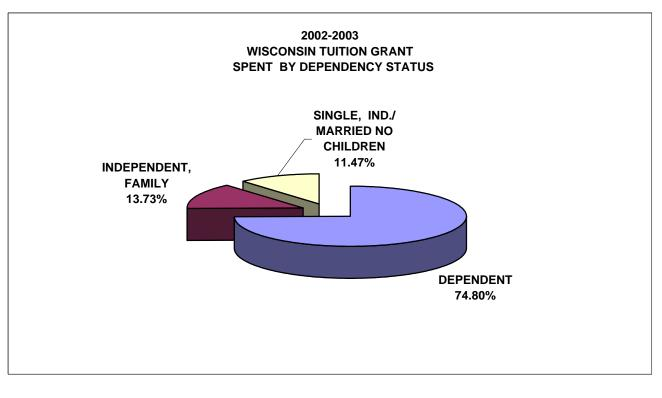
Revised 10/24/03

2002-2003 WISCONSIN TUITION GRANT

	DOLLARS	NUMBER	AVERAGE	PERCENTAGE OF
COLLEGE OR UNIVERSITY	SPENT	OF AWARDS	AWARD	DOLLARS SPENT
ALVERNO COLLEGE	\$1,669,758.00	992	\$1,683	7.44%
BELLIN COLLEGE	\$100,613.00	51	\$1,973	0.45%
BELLIN GREEN BAY	\$71,527.00	34	\$2,104	0.32%
BELOIT COLLEGE	\$265,745.00	123	\$2,161	1.18%
CARDINAL STRITCH UNIVERSITY	\$1,062,137.00	719	\$1,477	4.74%
CARROLL COLLEGE	\$1,751,946.00	908	\$1,929	7.81%
CARTHAGE COLLEGE	\$836,376.00	435	\$1,923	3.73%
CONCORDIA UNIVERSITY	\$1,342,233.00	748	\$1,794	5.98%
EDGEWOOD COLLEGE	\$1,145,128.00	606	\$1,890	5.11%
FOX VALLEY AVIATION	\$18,800.00	9	\$2,089	0.08%
LAKELAND COLLEGE	\$762,010.00	407	\$1,872	3.40%
LAWRENCE UNIVERSITY	\$678,054.00	319	\$2,126	3.02%
MARANATHA COLLEGE	\$239,253.00	154	\$1,554	1.07%
MARIAN COLLEGE	\$1,418,899.00	706	\$2,010	6.33%
MARQUETTE UNIVERSITY	\$3,005,105.00	1,444	\$2,081	13.40%
MILWAUKEE INSTITUTE OF ART & DESIGN	\$539,201.00	268	\$2,012	2.40%
MILWAUKEE SCHOOL OF ENGINEERING	\$1,605,757.00	789	\$2,035	7.16%
MT MARY COLLEGE	\$700,372.00	408	\$1,717	3.12%
NORTHLAND COLLEGE	\$345,115.00	170	\$2,030	1.54%
RIPON COLLEGE	\$919,694.00	419	\$2,195	4.10%
ST NORBERT COLLEGE	\$1,512,991.00	703	\$2,152	6.74%
SILVER LAKE COLLEGE	\$368,468.00	212	\$1,738	1.64%
VITERBO COLLEGE	\$1,487,816.00	773	\$1,925	6.63%
WISCONSIN LUTHERAN COLLEGE	\$584,411	276	\$2,117	2.61%
TOTAL	\$22,431,409	11,673	\$1,922	100.00%

	DOLLARS	NUMBER	AVERAGE	PERCENTAGE OF
YEAR IN SCHOOL	SPENT	OF AWARDS	AWARD	DOLLARS SPENT
FRESHMEN	\$6,813,823	3,602	\$1,892	30.38%
SOPHOMORES	\$5,100,797	2,611	\$1,954	22.74%
JUNIORS	\$5,464,020	2,778	\$1,967	24.36%
SENIORS	\$4,106,514	2,095	\$1,960	18.30%
5TH YEAR STUDENTS	\$946,255	587	\$1,612	4.22%
TOTAL	\$22,431,409	11,673	\$1,922	100.00%

2002-2003 WISCONSIN TUITION GRANT



STATUS OF RECIPIENTS	DOLLARS SPENT	NUMBER OF AWARDS	AVERAGE AWARD	PERCENTAGE OF DOLLARS SPENT
DEPENDENT	\$16,778,599	8,127	\$2,065	74.80%
INDEPENDENT, FAMILY	\$3,078,831	1,804	\$1,707	13.73%
SINGLE, IND./ MARRIED NO CHILDREN	\$2,573,979	1,742	\$1,478	11.47%
TOTAL	\$22,431,409	11,673	\$1,922	100.00%