HIGHER EDUCATIONAL AIDS BOARD BOARD REPORT #03-07 STUDENT AID EXPENDITURES FOR 2001-02

ACADEMIC EXCELLENCE SCHOLARSHIP

Academic Excellence Scholarships are awarded to high school seniors who have the highest cumulative grade point average in each public and private high school throughout the state of Wisconsin. The number of scholarships for which each high school is eligible is based on total student enrollment. In order to receive a scholarship, a student must enroll full-time by September 30 of the year in which the student graduated from high school, at a participating University of Wisconsin, Wisconsin Technical College, or Independent institution in the State of Wisconsin. The scholarship is applied to the student's tuition, in the amount of \$2250 per year, for up to four years. Half of the scholarship is funded by the State, while the other half is matched by the institution.

The total dollars expended for this program increased by over four percent in 2001-02 compared to 2000-01. The number of awards increased from 2,670 in 2000-01 to 2,781 in 2001-02. The average award increased from \$1,084 to \$1,086. The increase of dollars expended and the number of awards was due to an increase in the number of participating schools and an increase in the number of alternates utilizing the scholarship.

In 2001-02 the majority of recipients attended University of Wisconsin schools (82.81 percent).

HANDICAPPED STUDENT GRANT

The Handicapped Student Grant Program was established to provide funding for Wisconsin residents, enrolled at an in-state or eligible out-of-state public or independent institution who show financial need and have a hearing or visual impairment. Students are eligible to receive up to \$1,800 per year for up to five years.

The total dollars expended for this program in 2001-02 increased by 24.6 percent compared to 2000-01. This increase came, in part, as a response HEAB's increased efforts to publicize the program. The number of recipients increased by 14 awards in 2001-02 compared to 2000-01. The average award decreased from \$1,591 to \$1,574. Every student who applied and met eligibility criteria received an award. HEAB plans to continue to make extra efforts this year to further publicize the award in all available venues.

Students attending school within the WTC System used 54.08 percent of the funding, UW System students used 25.22 percent and independent colleges and universities used 17.33 percent.

INDEPENDENT STUDENT GRANT

The Independent Student Grant provided funding to resident undergraduate students who were recipients of Aid to Families with Dependent Children (A.F.D.C.). Awards were based on financial need. Recipients of the grant who no longer reside in Wisconsin or who have not successfully completed requirements for a degree or certificate within five years of receiving this grant are required to repay the grant amount. Beginning with the academic year 1997-98, funding ended under this program per statutory change and no new grants have been made since that time. Of the students who received funding under this program, the majority (over 78 percent) are either forgiven or paid in full.

INDIAN STUDENT ASSISTANCE GRANT

Awards under this program are made to Wisconsin residents who are at least twenty five percent Native American and are undergraduate or graduate students enrolled at least half time in degree or certificate programs at University of Wisconsin, Wisconsin Technical College, Independent Colleges and Universities or Proprietary Institutions throughout Wisconsin. Awards are based on financial need with a limit of ten semesters of eligibility. HEAB has an informal matching arrangement with grant funds awarded by the Federal Bureau of Indian Affairs and Wisconsin Tribal governments.

The total dollars expended in 2001-02 decreased from 2000-01 by 4.6 percent. The number of recipients decreased by 2.2 percent. The average award decreased from \$938 in 2000-01 to \$915 in 2001-02. The decreases were due to a carryover from 1999-00 into the 2000-01 academic year. The carryover was due to the late passage of the of the 1999-01 Budget Bill.

The 2000-01 academic year was the sixth year that the maximum grant a student could receive under this program was \$1,100. Prior to 1995-96 the maximum grant was \$2,200. In 1999-00, the funding source for this program was changed from General Program Revenue (GPR) to gaming revenues.

MINORITY UNDERGRADUATE RETENTION GRANT

Awards under this program are made to resident minority undergraduates, excluding first year students, enrolled at least half-time at Independent or Wisconsin Technical College institutions. According to the statutes, a minority student is defined as a student who is either a Black American, American Indian, Hispanic, or Southeast Asian admitted to the U. S. after December 31, 1975. Awards are based on financial need with a maximum grant of \$2,500 per year for up

to eight semesters or twelve quarters. The University of Wisconsin System Administration has a similar program, the Lawton Grant, for students attending those institutions.

The total dollars expended by students from both systems in 2001-02 increased by almost five percent compared to 2000-01. The number of recipients increased by just over one percent. The average award (for both sectors) increased from \$1,122 in 2000-01 to \$1,158 in 2001-02. The reason for the increases was an increase in funding in 2001-02 over 2000-01. This allowed for larger grants to eligible students.

The majority of recipients for the Minority Undergraduate Retention Grant continue to be African American.

MINORITY TEACHER LOAN

The Minority Teacher Loan Program provides loans at five percent interest of up to \$2,500 per year to a maximum of \$5,000 to resident, minority, undergraduate students who are enrolled at least half-time in programs leading to teacher licensure at an Independent or University of Wisconsin Institution. The student who participates in this program must agree to teach in a school district located in the state in which minority students constitute at least twenty nine percent of total enrollment or in a school district participating in the interdistrict pupil transfer (Chapter 220) program. If the student does not teach in an eligible district, the loan must be repaid.

In 2001-02, the total dollars expended decreased by one half percent. The number of participants in this program decreased by one compared to 2000-01. The average award decreased from \$2,222 in 2000-01 to \$2,190.

In 1999-00, due to administrative rule changes, this program became available to students attending school at least half-time rather than at least full-time and students are no longer required to show financial need in order to be considered for this program.

Under the forgiveness component of this program, out of 818 borrowers, over 37 percent are either forgiven or paid in full. An additional 47 percent are either in forgiveness or repayment. Over 6 percent are still enrolled at least half-time in school.

NURSING STUDENT STIPEND LOAN

The Nursing Student Stipend Loan was established to fund full-time, undergraduate, Wisconsin resident, nursing students with financial need. Beginning with the 1995-96 academic year a provision was added to the 1995 Act 27 which prohibits any new students from participating in this forgivable loan program. Of the students who received funding under this program, the majority (over 82 percent) are currently in forgiveness status, forgiven in full or paid in full.

PAUL DOUGLAS SCHOLARSHIP

The Paul Douglas Scholarship was developed to provide funding for students who graduated in the top ten percent of their high school class and are in training to become teachers. This forgivable loan program (although referred to as a scholarship) funded by the federal government and administered by HEAB was repealed in 1995-96. Of the 213 students who received funding under this program, more than 86% have been forgiven, are in forgiveness status or have paid in full.

TALENT INCENTIVE PROGRAM GRANT

The Talent Incentive Program (TIP) Grant provides grant assistance to the most financially needy and educationally disadvantaged Wisconsin resident students attending colleges and universities in the State of Wisconsin. First-time freshmen students are nominated for the TIP Grant by the school financial aid offices or by counselors of the Wisconsin Educational Opportunities Program (WEOP). To continue to receive the TIP Grant, students must be enrolled consecutive terms and continue to show financial need. Eligibility cannot exceed ten semesters.

Both the State of Wisconsin and the Federal Government provide funding for the TIP Grant. \$5,468,556 was expended in 2001-02, of which \$1,146,321 was federal funds. The number of awards in 2001-02 increased by over four percent compared to 2000-01. The average award decreased from \$1,324 in 2000-01 to \$1,268 in 2001-02. The decrease in the amount awarded was due to a carryover from 1999-00 into the 2000-01 academic year. The carryover was due to the late passage of the 1999-01 Budget Bill. Dependent students (almost 67 percent) utilized the majority of the funds.

TEACHER EDUCATION LOAN PROGRAM

The Teacher Education Loan Program provides loans to Wisconsin residents enrolled in the teacher education programs at the Milwaukee Teacher Education Center (MTEC). The student who receives this loan must agree to teach in the Wisconsin school district operating under Chapter 119 of the Wisconsin State Statutes, First Class City School System (currently only the Milwaukee Public Schools). For each year the student teaches in the eligible school district, 50% of the loan is forgiven. If the student does not teach in the eligible district, the loan must be repaid at an interest rate of 5%.

The total dollars expended in 2001-02 decreased by four percent from 2000-01. The total number of awards increased by almost nine percent. The average award decreased from \$2,500 in 2000-01 to \$1,765 in 2001-02.

At the end of the 2001-02 academic year, 94 recipients were forgiven-in-full, 329 were in forgiveness and 12 recipients were in repayment.

TEACHER OF THE VISUALLY IMPAIRED LOAN PROGRAM

The Teacher of the Visually Impaired Loan Program provides loans to Wisconsin residents who are enrolled at least part-time at an in-state or eligible out-of-state institution in a program that prepares them to be licensed as teachers of the visually impaired or as orientation or mobility instructors. The maximum award per year is \$10,000 with an overall maximum of \$40,000. The student who participates in this program must agree to be a licensed teacher or an orientation or mobility instructor in a Wisconsin School district, the Wisconsin Center for the Blind and Visually Impaired or a cooperative educational service agency. For each of the first two years the student teaches and meets the eligibility criteria, 25 percent of the loan is forgiven. For the third year, 50 percent is forgiven. If the student does not teach and meet the eligibility criteria, the loan must be repaid at an interest rate of 5 percent. This program was established in May of 2000. The first awards were made in the 2000-01 academic year.

In its second year of existence, the program made seven awards totaling \$55,066. This is an increase from four awards for \$16,875 in 2000-01. The average award was \$7,867. Four awards were made to students at an in-state school and three were made to an out-of-state school.

WISCONSIN HIGHER EDUCATION GRANT

The Wisconsin Higher Education Grant Program provides grant assistance to undergraduate, Wisconsin residents enrolled at least half time in degree or certificate programs at University of Wisconsin, Wisconsin Technical College institutions and Wisconsin Tribal College institutions. Awards are based on financial need. Eligibility cannot exceed ten semesters.

Please note: the decreases in spending for the WHEG program in 2001-02 were based on the following factors: the funding levels for 2000-01 were increased due to a carryover from the previous year. The carryover was due to the late passage of the 1999-01 Budget Bill.

The total dollars expended for the WHEG - UW System decreased by just over six percent compared to 2000-01. The average award for a student attending a University of Wisconsin in 2000-01 was \$1,151. In 2001-02 the average award decreased to \$1,012. The number of recipients increased from 17,943 in 2000-01 to 19,149 in 2001-02. The decreases in spending for the WHEG-UW System program in 2001-02 were based on the following factors: the funding levels for 2000-01 were increased due to a carryover from 1999-00. The carryover was due to the late passage of the 1999-01 Budget Bill. 2000-01 was also the first year of a joint formula combining independent and dependent students.

The total dollars expended for the WHEG - WTC System increased by just over 14 percent compared to 2000-01. The average 2000-01 award for a student attending a Wisconsin Technical College was \$739. In 2001-02 the average award decreased to \$699. The number of recipients increased from 18,892 in 2000-01 to 20,246 in 2001-02. The increase in spending for the 2001-02 was due to a dramatic increase in the number of applicants for the WHEG-WTC. This increase in applicants was due to the downturn in the economy. Funds in the amount of \$565,000 were carried back from 2002-03 to cover the increase in applicants in 2001-02.

The total dollars expended for the WHEG - Wisconsin Tribal Colleges decreased by just over nine percent compared to 2000-01. The average award for a student attending a tribal college was \$1,379 in 2001-02 compared to \$1,305 in 2000-01. The number or recipients decreased from 337 in 2000-01 to 290 in 2001-02. 2001-02 was the third year of existence for this grant program. It is funded by tribal gaming revenues. The decrease in WHEG-Tribal spending for 2001-02 was because in 2000-01 a carryover from 1999-00 was being spent. The carryover was due to the late passage of the 1999-01 Budget Bill.

In 2001-02 the total funds expended under the WHEG program (by the three systems) was \$33,937,780. In 2000-01 the total expended under the WHEG program was \$35,060,586.

Dependent students attending a University of Wisconsin institution in 2001-02 received the majority of the funds available, 54.97%. This compares to over 55 percent in 2000-01. Their average award was \$979 compared to the \$1,095 average award received by independent students with families and the \$1,014 average award received by single, independent students.

Independent students with families attending a Wisconsin Technical College in 2001-02 received the majority of the funds available, over 55 percent. This is the same percentage as in 2000-01. Their average award was \$757 compared to the \$683 average award received by single independent students and the \$864 average award received by dependent students.

Independent students with families attending tribal colleges in 2001-02 received the biggest share of the funds available (over 82 percent). This compares to over 76 percent in 2000-01. Their average award was \$1,452 compared to the \$1,103 average award received by single independent students with families and the \$1,142 average award received by dependent students.

WISCONSIN TUITION GRANT

The Wisconsin Tuition Grant Program provides grant assistance to undergraduate, Wisconsin residents enrolled at least half time in degree or certificate programs at non-profit Independent Colleges or Universities throughout Wisconsin. Awards are based on financial need and partially based on the portion of tuition in excess of UW - Madison tuition. Grants range from \$250 to \$2,350 for the current academic year. Eligibility cannot exceed ten semesters.

Total funds spent under the Wisconsin Tuition Grant Program decreased by nine percent from 2000-01 to 2001-02. The number of recipients decreased from 12,343 in 2000-01 to 11,089 in 2001-02. The average award increased from\$1,883 in 2000-01 to \$1,907 in 2001-02. The decreases in spending for the WTG program were based on the following factors: the funding levels for 2000-01 were increased due to a carryover from 1999-00. The carryover was due to the late passage of the 1999-01 Budget Bill.

Dependent students received the majority of the funds available in 2001-02 (just over 75 percent) while their average award was \$2,077 compared to the \$1,630 average award for single independent students and the \$1,404 average award for independent students with families.

2001-2002PROGRAMS ADMINISTERED BY THE

HIGHER EDUCATIONAL AIDS BOARD*

TOTAL BY PROGRAM

PROGRAM ACADEMIC EXCELLENCE SCHOLARSHIP	DOLLARS APPROPRIATED \$2,917,000	SUM SUFFICIENT \$106,000	FUNDS CARRIED BACK FROM 02-03 \$0	FUNDS AVAILABLE \$3,023,000	VOUCHERED \$3,029,919	REFUNDED 8,606	NET SPENT \$3,021,312
HANDICAPPED STUDENT GRANT	\$123,800	\$0	\$0	\$123,800	\$113,949	6,900	\$107,049
INDIAN STUDENT ASSISTANCE GRANT	\$779,800	\$0	\$0	\$779,800	\$803,959	55,384	\$748,575
MINORITY UNDERGRADUATE RETENTION GRANT	\$362,150	\$0	\$0	\$362,150	\$362,826	4,080	\$358,746
INDEPENDENT COLLEGES/UNIVERSITIES AND TRIBAL COLLEGES MINORITY UNDERGRADUATE RETENTION GRANT - WTC SYSTEM	\$362,150	\$0	\$0	\$362,150	\$374,775	12,979	\$361,796
MINORITY TEACHER LOAN	\$250,800	\$0	\$0	\$250,800	\$244,057	5,395	\$238,662
TALENT INCENTIVE PROGRAM GRANT	\$5,650,121	\$0	\$0	\$5,650,121	\$5,764,787	296,231	\$5,468,556
TEACHER EDUCATION LOAN	\$250,000	\$0	\$0	\$250,000	\$250,000	10,000	\$240,000
TEACHER OF THE VISUALLY IMPAIRED	\$100,000	\$0	\$0	\$100,000	\$55,066	0	\$55,066
WISCONSIN HIGHER EDUCATION GRANT - TRIBAL COLLEGES	\$400,000	\$0	\$0	\$400,000	\$493,433	93,657	\$399,776
WISCONSIN HIGHER EDUCATION GRANT- UW SYSTEM	\$19,750,800	\$0	\$0	\$19,750,800	\$20,197,382	817,241	\$19,380,141
WISCONSIN HIGHER EDUCATION GRANT - WTC SYSTEM	\$13,631,000	\$0	\$565,000	\$14,196,000	\$15,575,589	1,417,726	\$14,157,863
WISCONSIN TUITION GRANT	\$21,564,600	\$0	\$0	\$21,564,600	\$22,193,561	1,051,713	\$21,141,848
TOTALS	\$66,142,221	\$106,000	\$565,000	\$66,813,221	\$69,459,303	3,779,913	\$65,679,390

^{*}With the exception of Dental Capitation, MCOW Capitation, MN-WI Reciprocity, ISG (Independent Student Grant), NSSL (Nursing Student Stipend Loan), Paul Douglas Scholarship and Wisconsin Health Education Assistance Loan.

2001-2002PROGRAMS ADMINISTERED BY THE

HIGHER EDUCATIONAL AIDS BOARD*

TOTAL BY PROGRAM

PROGRAM ACADEMIC EXCELLENCE SCHOLARSHIP	DOLLARS SPENT \$3,021,312	NUMBER OF AWARDS 2,781	AVERAGE AWARD \$1,086
HANDICAPPED STUDENT GRANT	\$107,049	68	\$1,574
INDIAN STUDENT ASSISTANCE GRANT	\$748,575	818	\$915
MINORITY UNDERGRADUATE RETENTION GRANT	\$358,746	274	\$1,309
INDEPENDENT COLLEGES/UNIVERSITIES AND TRIBAL COLLEGES MINORITY UNDERGRADUATE RETENTION GRANT - WTC SYSTEM	\$361,796	348	\$1,040
MINORITY TEACHER LOAN	\$238,662	109	\$2,190
TALENT INCENTIVE PROGRAM GRANT	\$5,468,556	4,313	\$1,268
TEACHER EDUCATION LOAN	\$240,000	136	\$1,765
TEACHER OF THE VISUALLY IMPAIRED	\$55,066	7	\$7,867
WISCONSIN HIGHER EDUCATION GRANT - TRIBAL COLLEGES	\$399,776	290	\$1,379
WISCONSIN HIGHER EDUCATION GRANT- UW SYSTEM	\$19,380,141	19,149	\$1,012
WISCONSIN HIGHER EDUCATION GRANT - WTC SYSTEM	\$14,157,863	20,246	\$699
WISCONSIN TUITION GRANT	\$21,141,847	11,089	\$1,907
TOTALS	\$65,679,389	59,628	\$1,101

^{*}With the exception of Dental Capitation, MCOW Capitation, MN-WI Reciprocity, ISG (Independent Student Grant), NSSL (Nursing Student Stipend Loan), Paul Douglas Scholarship and Wisconsin Health Education Assistance Loan.

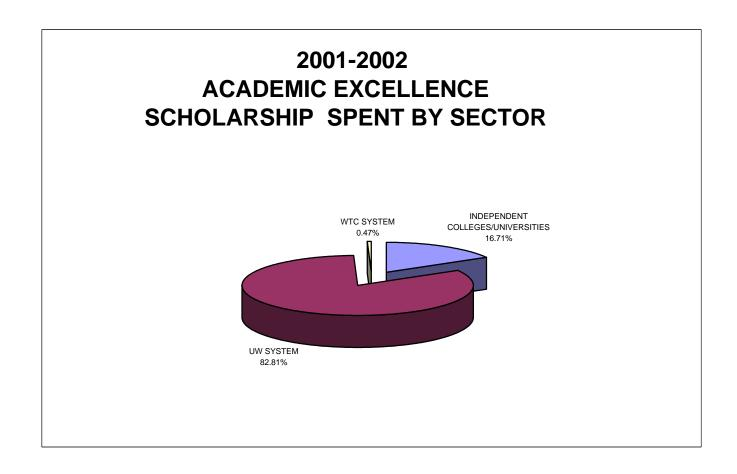
2001-2002 ACADEMIC EXCELLENCE SCHOLARSHIP

	DOLLARS	NUMBER OF	AVERAGE	PERCENTAGE OF
COLLEGES OR UNIVERSITIES	SPENT	SCHOLARS	AWARD	TOTAL DOLLARS SPENT
ALVERNO COLLEGE	\$5,063	5	\$1,013	0.17%
BELLIN COLLEGE OF NURSING	\$1,125	1	\$1,125	0.04%
BELOIT COLLEGE	\$12,375	11	\$1,125	0.41%
CARDINAL STRITCH UNIVERSITY	\$4,500	4	\$1,125	0.15%
CARROLL COLLEGE	\$36,562	33	\$1,108	1.21%
CARTHAGE COLLEGE	\$14,062	13	\$1,082	0.47%
CHIPPEWA VALLEY TECHNICAL COLLEGE	\$1,202	2	\$601	0.04%
CONCORDIA UNIVERSITY	\$10,125	9	\$1,125	0.34%
EDGEWOOD COLLEGE	\$5,625	5	\$1,125	0.19%
FOX VALLEY TECHNICAL COLLEGE	\$1,125	1	\$1,125	0.04%
INDIANHEAD TECHNICAL COLLEGE	\$2,176	3	\$725	0.07%
LAKELAND COLLEGE	\$5,063	5	\$1,013	0.17%
LAWRENCE UNIVERSITY	\$47,625	43	\$1,108	1.58%
MADISON AREA TECHNICAL COLLEGE	\$563	1	\$563	0.02%
MARANATHA COLLEGE	\$9,562	9	\$1,062	0.32%
MARIAN COLLEGE	\$4,500	4	\$1,125	0.15%
MARQUETTE UNIVERSITY	\$149,630	138	\$1,084	4.95%
MILWAUKEE AREA TECHNICAL COLLEGE	\$4,709	6	\$1,125	0.16%
MILWAUKEE INSTITUTE OF ART AND DESIGN	\$1,125	1	\$1,125	0.04%
MILWAUKEE SCHOOL OF ENGINEERING	\$50,625	46	\$1,101	1.68%
MOUNT MARY COLLEGE	\$3,375	3	\$1,125	0.11%
MOUNT SENARIO COLLEGE	\$1,125	1	\$1,125	0.04%
NORTHCENTRAL TECHNICAL COLLEGE	\$1,125	1	\$1,125	0.04%
NORTHEAST TECHNICAL COLLEGE	\$1,050	1	\$1,050	0.03%
NORTHLAND COLLEGE	\$3,938	4	\$985	0.13%
RIPON COLLEGE	\$25,875	23	\$1,125	0.86%
ST NORBERT COLLEGE	\$76,501	70	\$1,093	2.53%
UW COLLEGES	\$19,688	21	\$938	0.65%
UW EAU CLAIRE	\$152,437	140	\$1,089	5.05%
UW GREEN BAY	\$62,438	57	\$1,095	2.07%
UW LA CROSSE	\$148,217	136	\$1,090	4.91%
UW MADISON	\$1,572,542	1,440	\$1,092	52.05%
UW MILWAUKEE	\$106,874	100	\$1,069	3.54%
UW OSHKOSH	\$63,563	57	\$1,115	2.10%
UW PARKSIDE	\$16,875	15	\$1,125	0.56%
UW PLATTEVILLE	\$86,625	81	\$1,069	2.87%
UW RIVER FALLS	\$49,500	46	\$1,076	1.64%
UW STEVENS POINT	\$109,687	103	\$1,065	3.63%
UW STOUT	\$40,500	38	\$1,066	1.34%
UW SUPERIOR	\$13,500	12	\$1,125	0.45%
UW WHITEWATER	\$59,625	55	\$1,084	1.97%
VITERBO COLLEGE	\$10,125	9	\$1,064 \$1,125	0.34%
WAUKESHA COUNTY TECHNICAL COLLEGE	\$10,125 \$441	1	\$1,125 \$441	0.01%
WESTERN WISCONSIN TECHNICAL COLLEGE	\$1,905	2	\$953	0.01%
WISCONSIN LUTHERAN COLLEGE		2 25		0.88%
I .	\$26,439		\$1,058 \$1,086	
TOTAL	\$3,021,312	2,781	\$1,086	100.00%

2001-2002 ACADEMIC EXCELLENCE SCHOLARSHIP

		INDEPENDENT		PERCENTAGE OF
YEAR IN SCHOOL	UW SYSTEM	COLLEGES/UNIVERSITIES	WTC SYSTEM	TOTAL DOLLARS SPENT
FRESHMEN	630	136	11	27.94%
SOPHOMORES	572	133	3	25.46%
JUNIORS	528	106	2	22.87%
SENIORS	571	87	2	23.73%
TOTAL	2,301	462	18	100.00%

	DOLLARS	NUMBER OF	AVERAGE	PERCENTAGE OF
SECTOR	SPENT	AWARDS	AWARD	TOTAL DOLLARS SPENT
INDEPENDENT COLLEGES/UNIVERSITIES	\$504,946	462	\$1,093	16.71%
UW SYSTEM	\$2,502,075	2,301	\$1,087	82.81%
WTC SYSTEM	\$14,296	18	\$794	0.47%
WISCONSIN TRIBAL COLLEGES	\$0	0	\$0	0.00%
TOTAL	\$3,021,316	2,781	\$1,086	100.00%



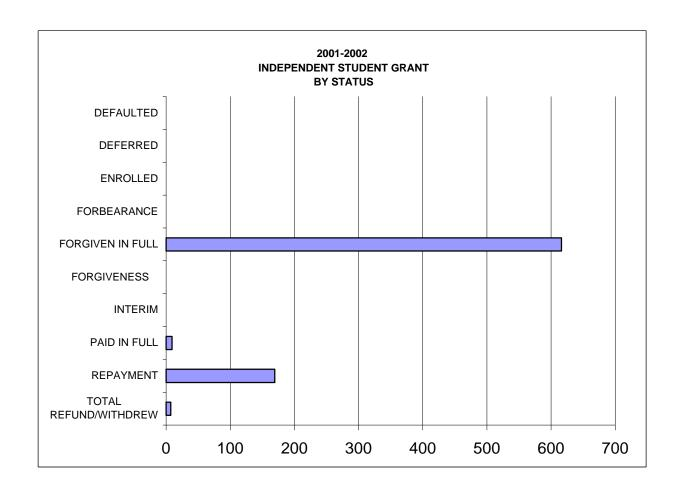
2001-2002 HANDICAPPED STUDENT GRANT

	DOLLARS	NUMBER	AVERAGE	PERCENTAGE
COLLEGE OR UNIVERSITY	SPENT	OF AWARDS	AWARD	OF DOLLARS SPENT
CARROLL COLLEGE	\$1,455	1	\$1,455	1.36%
CARTHAGE COLLEGE	\$1,800	1	\$1,800	1.68%
CHIPPEWA VALLEY TECHNICAL COLLEGE	\$4,385	3	\$1,462	4.10%
FOX VALLEY TECHINICAL COLLEGE	\$5,400	3	\$1,800	5.04%
GALLAUDET UNIVERSITY	\$3,600	2	\$1,800	3.36%
GATEWAY TECHNICAL COLLEGE	\$4,500	3	\$1,500	4.20%
INDIANHEAD TECHNICAL COLLEGE	\$900	1	\$900	0.84%
MADISON AREA TECHNICAL COLLEGE	\$5,400	3	\$1,800	5.04%
MARANATHA BIBLE COLLEGE	\$1,800	1	\$1,800	1.68%
MARIAN COLLEGE	\$1,800	1	\$1,800	1.68%
MILWAUKEE AREA TECHNICAL COLLEGE	\$16,200	9	\$1,800	15.13%
MORAINE PARK TECHNICAL COLLEGE	\$900	1	\$900	0.84%
MT MARY COLLEGE	\$4,500	3	\$1,500	4.20%
NORTHCENTRAL TECHNICAL COLLEGE	\$8,188	7	\$1,170	7.65%
NORTHEAST WISCONSIN TECHNICAL COLLEGE	\$3,921	3	\$1,307	3.66%
SOUTHWEST WISCONSIN TECHNICAL	\$900	1	\$900	0.84%
UW EAU CLAIRE	\$1,800	2	\$900	1.68%
UW GREEN BAY	\$1,800	1	\$1,800	1.68%
UW LA CROSSE	\$5,400	3	\$1,800	5.04%
UW MADISON	\$3,600	2	\$1,800	3.36%
UW MILWAUKEE	\$4,500	3	\$1,500	4.20%
UW STOUT	\$2,700	2	\$1,350	2.52%
UW WHITEWATER	\$7,200	4	\$1,800	6.73%
VITERBO COLLEGE	\$3,600	2	\$1,800	3.36%
WAUKESHA COUNTY TECHNICAL COLLEGE	\$1,800	1	\$1,800	1.68%
WESTERN WISCONSIN TECHNICAL COLLEGE	\$5,400	3	\$1,800	5.04%
WISCONSIN LUTHERAN COLLEGE	\$3,600	2	\$1,800	3.36%
TOTAL	\$107,049	68	\$1,574	100.00%

	DOLLARS	NUMBER	AVERAGE	PERCENTAGE
SECTOR	SPENT	OF AWARDS	AWARD	OF DOLLARS SPENT
INDEPENDENT COLLEGES/UNIVERSITIES	\$18,555	11	\$1,687	17.33%
OTHER	\$3,600	2	\$1,800	3.36%
UW SYSTEM	\$27,000	17	\$1,588	25.22%
WTC SYSTEM	\$57,894	38	\$1,524	54.08%
WISCONSIN TRIBAL COLLEGES	\$0	0	\$0	0.00%
TOTAL	\$107 049	68	\$1 574	100.00%

2001-2002 INDEPENDENT STUDENT GRANT

	NUMBER OF	PERCENTAGE
STATUS OF RECIPIENTS	RECIPIENTS	OF RECIPIENTS
DEFAULTED	0	0.00%
DEFERRED	0	0.00%
ENROLLED	0	0.00%
FORBEARANCE	0	0.00%
FORGIVENESS	0	0.00%
FORGIVEN IN FULL	616	76.90%
INTERIM	0	0.00%
PAID IN FULL	9	1.12%
REPAYMENT	169	21.10%
TOTAL REFUND/WITHDREW	7	0.87%
TOTAL	801	100.00%

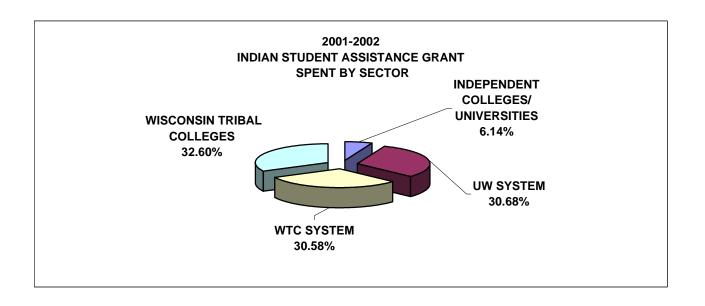


2001-2002 INDIAN STUDENT ASSISTANCE GRANT

	DOLLARS	NUMBER OF	AVERAGE	PERCENTAGE
COLLEGE OR UNIVERSITY	SPENT	AWARDS	AWARD	OF DOLLARS SPENT
ALVERNO COLLEGE	\$5,450	7	\$779	0.73%
BELLIN COLLEGE	\$2,200	2	\$1,100	0.29%
BLACKHAWK TECHNICAL COLLEGE	\$1,100	1	\$1,100	0.15%
CARROLL COLLEGE	\$2,200	2	\$1,100	0.29%
CARTHAGE COLLEGE	\$1,100	1	\$1,100	0.15%
CHIPPEWA VALLEY TECHNICAL COLLEGE	\$3,300	5	\$660	0.44%
COLLEGE OF THE MENOMINEE NATION	\$107,929	114	\$947	14.42%
CONCORDIA UNIVERSITY	\$4,400	6	\$733	0.59%
FOX VALLEY TECHNICAL COLLEGE	\$6,875	9	\$764	0.92%
GATEWAY TECHNICAL COLLEGE	\$2,750	3	\$917	0.37%
INDIANHEAD TECHNICAL COLLEGE	\$37,264	39	\$955	4.98%
LAKELAND COLLEGE	\$550	1	\$550	0.07%
LAKESHORE TECHNICAL COLLEGE	\$1,650	2	\$825	0.22%
LAC COURTE OREILLES	\$136,136	153	\$890	18.19%
MADISON AREA TECHNICAL COLLEGE	\$10,827	13	\$833	1.45%
MARANATHA COLLEGE	\$1,100	1	\$1,100	0.15%
MARIAN COLLEGE	\$1,100	1	\$1,100	0.15%
MARQUETTE UNIVERSITY	\$2,200	2	\$1,100	0.29%
MIDSTATE TECHNICAL COLLEGE	\$3,300	3	\$1,100	0.44%
MILWAUKEE AREA TECHNICAL COLLEGE	\$70,700	85	\$832	9.44%
MORAINE PARK TECHNICAL COLLEGE	\$550	1	\$550	0.07%
MT MARY COLLEGE	\$2,750	3	\$917	0.37%
MT SENARIO COLLEGE	\$4,400	5	\$880	0.59%
NICOLET TECHNICAL COLLEGE	\$29,210	32	\$913	3.90%
NORTHCENTRAL TECHNICAL COLLEGE	\$9,900	12	\$825	1.32%
NORTHEAST WISCONSIN TECHNICAL COLLEGE	\$49,270	55	\$896	6.58%
NORTHLAND COLLEGE	\$7,150	8	\$894	0.96%
ST NORBERT COLLEGE	\$3,300	3	\$1,100	0.44%
SILVER LAKE COLLEGE	\$6,985	8	\$873	0.93%
UW COLLEGES	\$21,229	24	\$885	2.84%
UW EAU CLAIRE	\$7,700	8	\$963	1.03%
UW GREEN BAY	\$28,148	30	\$938	3.76%
UW LA CROSSE	\$16,500	16	\$1,031	2.20%
UW MADISON	\$16,510	17	\$971	2.21%
UW MILWAUKEE	\$45,505	45	\$1,011	6.08%
UW OSHKOSH	\$27,888	28	\$996	3.73%
UW PARKSIDE	\$4,950	5	\$990	0.66%
UW PLATTEVILLE	\$2,200	2	\$1,100	0.29%
UW RIVER FALLS	\$4,237	4	\$1,059	0.57%
UW STEVENS POINT	\$28,600	30	\$953	3.82%
UW STOUT	\$11,000	12	\$917	1.47%
UW SUPERIOR	\$6,378	7	\$911	0.85%
UW WHITEWATER	\$8,784	10	\$878	1.17%
VITERBO UNIVERSITY	\$1,100	1	\$1,100	0.15%
WESTERN WISCONSIN TECHNICAL COLLEGE	\$2,200	2	\$1,100	0.29%
TOTAL	\$748,575	818	\$915	100.00%

2001-2002 INDIAN STUDENT ASSISTANCE GRANT

	DOLLARS	NUMBER OF	AVERAGE	PERCENTAGE
SECTOR	SPENT	AWARDS	AWARD	OF DOLLARS SPENT
INDEPENDENT COLLEGES/UNIVERSITIES	\$45,985	51	\$902	6.14%
UW SYSTEM	\$229,629	238	\$965	30.68%
WTC SYSTEM	\$228,896	262	\$874	30.58%
WISCONSIN TRIBAL COLLEGES	\$244,065	267	\$914	32.60%
TOTAL	\$748,575	818	\$915	100.00%

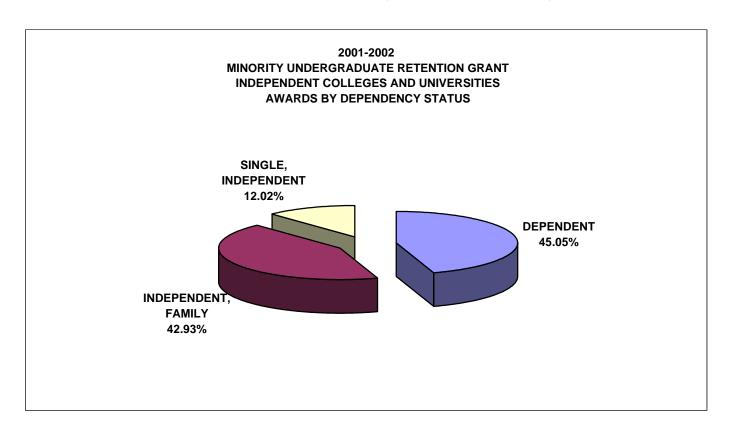


2001-2002 MINORITY UNDERGRADUATE RETENTION GRANT INDEPENDENT COLLEGES/UNIVERSITIES AND TRIBAL COLLEGES

COLLEGE OR UNIVERSITY	DOLLARS SPENT	NUMBER OF AWARDS	AVERAGE AWARD	PERCENTAGE OF DOLLARS SPENT
ALVERNO COLLEGE	\$80,033	57	\$1,404	22.31%
BELLIN COLLEGE	\$1,160	1	\$1,160	0.32%
BELOIT COLLEGE	\$4,200	3	\$1,400	1.17%
CARDINAL STRITCH UNIVERSITY	\$42,750	35	\$1,221	11.92%
CARROLL COLLEGE	\$13,740	9	\$1,527	3.83%
CARTHAGE COLLEGE	\$7,260	7	\$1,037	2.02%
COLLEGE OF THE MENOMINEE NATION	\$12,050	6	\$2,008	3.36%
CONCORDIA UNIVERSITY	\$34,975	15	\$2,332	9.75%
EDGEWOOD COLLEGE	\$5,650	5	\$1,130	1.57%
LAC COURTE OREILLES		5 18		
	\$25,330		\$1,407	7.06%
LAKELAND COLLEGE	\$9,420 \$2,445	4	\$2,355	2.63%
LAWRENCE UNIVERSITY	\$3,115	2	\$1,558	0.87%
MARANATHA COLLEGE	\$2,000	4	\$500	0.56%
MARIAN COLLEGE	\$8,562	17	\$504	2.39%
MARQUETTE UNIVERSITY	\$48,330	23	\$2,101	13.47%
MILWAUKEE INSTITUTE OF ART AND DESIGN	\$9,570	8	\$1,196	2.67%
MILWAUKEE SCHOOL OF ENGINEERING	\$11,680	7	\$1,669	3.26%
MOUNT MARY COLLEGE	\$15,890	19	\$836	4.43%
MOUNT SENARIO COLLEGE	\$4,210	10	\$421	1.17%
NORTHLAND COLLEGE	\$2,250	3	\$750	0.63%
RIPON COLLEGE	\$2,180	2	\$1,090	0.61%
ST NORBERT COLLEGE	\$4,491	6	\$749	1.25%
SILVER LAKE COLLEGE	\$3,260	6	\$543	0.91%
VITERBO COLLEGE	\$4,400	4	\$1,100	1.23%
WISCONSIN LUTHERAN COLLEGE	\$2,240	3	\$747	0.62%
TOTAL	\$358,746	274	\$1,309	100.00%
	DOLLARS	NUMBER	AVERAGE	PERCENTAGE
YEAR IN SCHOOL	SPENT	OF AWARDS	AWARD	OF DOLLARS SPENT
SOPHOMORES	\$125,781	93	\$1,352	35.06%
JUNIORS	\$123,958	92	\$1,347	34.55%
SENIORS	\$90,703	72	\$1,260	25.28%
5TH YEAR STUDENTS	\$18,304	17	\$1,077	5.10%
TOTAL	\$358,746	274	\$1,309	100.00%
	DOLLARS	NUMBER	AVERAGE	PERCENTAGE
STATUS OF RECIPIENTS	SPENT	OF AWARDS	AWARD	OF DOLLARS SPENT
DEPENDENT	\$161,618	120	\$1,347	45.05%
INDEPENDENT, FAMILY	\$154,007	118	\$1,305	42.93%
SINGLE, INDEPENDENT	\$43,121	36	\$1,198	12.02%
TOTAL	\$358,746	274	\$1,309	100.00%
MINORITY UNDERGRADUATE RETENTION GRANT BY GROUP	DOLLARS	NUMBER	AVERAGE	PERCENTAGE
	SPENT	OF AWARDS	AWARD	OF DOLLARS SPENT
AFRICAN-AMERICAN	\$207,472	154	\$1,347	57.83%
AMERICAN INDIAN	\$44,459	32	\$1,389	12.39%
ASIAN-AMERICAN	\$32,985	31	\$1,064	9.19%
HISPANIC	\$73,830	57	\$1,295	20.58%
TOTAL	\$358,746	274	\$1,309	100.00%

2001-2002 MINORITY UNDERGRADUATE RETENTION GRANT INDEPENDENT COLLEGES/UNIVERSITIES AND TRIBAL COLLEGES

	DOLLARS	NUMBER	AVERAGE	PERCENTAGE
	SPENT	OF AWARDS	AWARD	OF DOLLARS SPENT
MINORITY UNDERGRADUATE RETENTION GRANT INDEPEND	ENT BY SECTO	R		
INDEPENDENT COLLEGES AND UNIVERSITIES	\$321,366	250	\$1,285	89.58%
TRIBAL COLLEGES	\$37,380	24	\$1,558	10.42%
TOTAL	\$358,746	274	\$1,309	100.00%



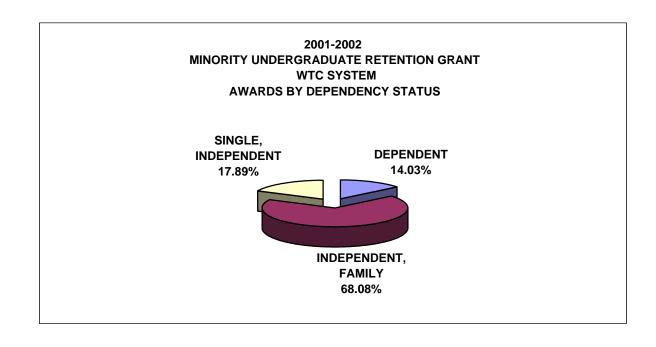
2001-2002
MINORITY UNDERGRADUATE RETENTION GRANT WTC SYSTEM

	DOLLANG	HOMBEN	AVENAGE	LINGENTAGE
COLLEGE OR UNIVERSITY	SPENT	OF AWARDS	AWARD	OF DOLLARS SPENT
BLACKHAWK TECHNICAL COLLEGE	\$7,770	9	\$863	2.15%
CHIPPEWA VALLEY TECHNICAL COLLEGE	\$2,630	4	\$658	0.73%
FOX VALLEY TECHNICAL COLLEGE	\$7,975	15	\$532	2.20%
GATEWAY TECHNICAL COLLEGE	\$6,070	21	\$289	1.68%
INDIANHEAD TECHNICAL COLLEGE	\$3,247	3	\$1,082	0.90%
LAKESHORE TECHNICAL COLLEGE	\$3,950	2	\$1,975	1.09%
MADISON AREA TECHNICAL COLLEGE	\$98,650	50	\$1,973	27.27%
MIDSTATE TECHNICAL COLLEGE	\$2,370	5	\$474	0.66%
MILWAUKEE AREA TECHNICAL COLLEGE	\$209,438	208	\$1,007	57.89%
MORAINE PARK TECHNICAL COLLEGE	\$1,480	2	\$740	0.41%
NICOLET AREA TECHNICAL COLLEGE	\$3,780	3	\$1,260	1.04%
NORTHEAST TECHNICAL COLLEGE	\$6,086	9	\$676	1.68%
NORTHCENTRAL TECHNICAL COLLEGE	\$1,600	2	\$800	0.44%
WAUKESHA COUNTY TECHNICAL COLLEGE	\$4,000	9	\$444	1.11%
WESTERN WISCONSIN TECHNICAL COLLEGE	\$2,750	6	\$458	0.76%
TOTALS	\$361,796	348	\$1,040	100.00%
YEAR IN SCHOOL	DOLLARS SPENT	NUMBER OF AWARDS	AVERAGE AWARD	PERCENTAGE OF DOLLARS SPENT
2ND YEAR	\$278,400	260	\$1,071	76.95%
3RD YEAR	\$61,553	64	\$962	17.01%
4TH YEAR	\$21,843	24	\$910	6.04%
5TH YEAR STUDENTS	\$0	0	\$0	0.00%
TOTAL	\$361,796	348	\$1,040	100.00%
	DOLLARS	NUMBER	AVERAGE	PERCENTAGE
STATUS OF RECIPIENTS	SPENT	OF AWARDS	AWARD	OF DOLLARS SPENT
DEPENDENT	\$50,763	50	\$1,015	14.03%
INDEPENDENT, FAMILY	\$246,302	241	\$1,022	68.08%
SINGLE, INDEPENDENT	\$64,731	57	\$1,136	17.89%
TOTAL	\$361,796	348	\$1,040	100.00%
	DOLLARS	NUMBER	AVERAGE	PERCENTAGE
MINORITY UNDERGRADUATE RETENTION GRANT BY GROUP	SPENT	OF AWARDS	AWARD	OF DOLLARS SPENT
AFRICAN- AMERICAN	\$234,685	218	\$1,077	64.87%
AMERICAN INDIAN	400.010	19	\$1,096	5.75%
	\$20,818	19	Ψ1,030	3.7370
ASIAN-AMERICAN	\$20,818 \$60,683	60	\$1,011	16.77%
ASIAN-AMERICAN HISPANIC				

DOLLARS NUMBER AVERAGE

PERCENTAGE

2001-2002 MINORITY UNDERGRADUATE RETENTION GRANT WTC SYSTEM



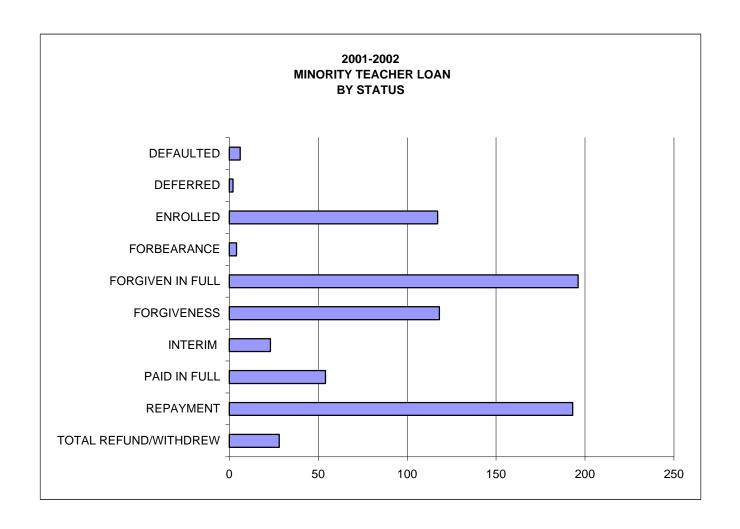
2001-2002 MINORITY TEACHER LOAN

	DOLLARS	NUMBER	AVERAGE	PERCENTAGE OF
COLLEGE OR UNIVERSITY	SPENT	OF AWARDS	AWARD	DOLLARS SPENT
ALVERNO COLLEGE	\$56,250	25	\$2,250	23.57%
CARDINAL STRITCH UNIVERSITY	\$4,250	2	\$2,125	1.78%
MARQUETTE UNIVERSITY	\$12,500	5	\$2,500	5.24%
MOUNT MARY COLLEGE	\$2,500	1	\$2,500	1.05%
UW MADISON	\$16,051	8	\$2,006	6.73%
UW MILWAUKEE	\$117,355	52	\$2,257	49.17%
UW OSHKOSH	\$4,256	3	\$1,419	1.78%
UW WHITEWATER	\$25,500	13	\$1,962	10.68%
TOTAL	\$238,662	109	\$2,190	100.00%

	DOLLARS	NUMBER	AVERAGE	PERCENTAGE OF
SECTOR	SPENT	OF AWARDS	AWARD	DOLLARS SPENT
INDEPENDENT COLLEGES/UNIVERSITIES	\$75,500	33	\$2,288	31.63%
UW SYSTEM	\$163,162	76	\$2,147	68.37%
TOTAL	\$238,662	109	\$2,190	100.00%

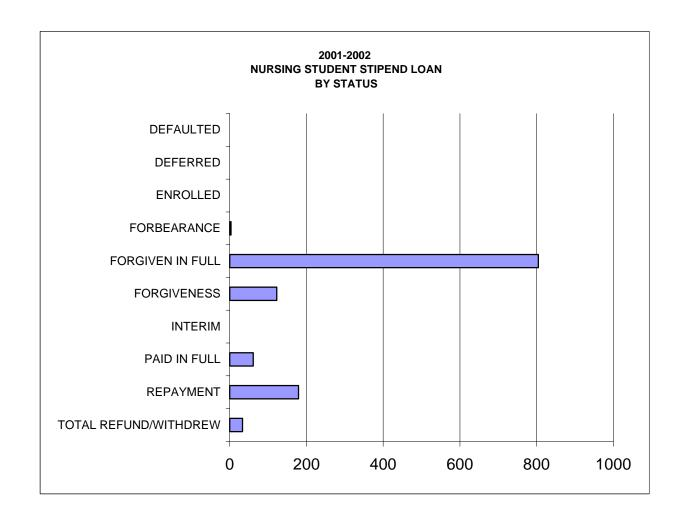
2001-2002 MINORITY TEACHER LOAN

	NUMBER	PERCENTAGE
STATUS OF RECIPIENTS	OF RECIPIENTS	OF RECIPIENTS
DEFAULTED	9	1.10%
DEFERRED	2	0.24%
ENROLLED	51	6.23%
FORBEARANCE	9	1.10%
FORGIVENESS	159	19.44%
FORGIVEN IN FULL	235	28.73%
INTERIM	0	0.00%
PAID IN FULL	71	8.68%
REPAYMENT	227	27.75%
TOTAL REFUND/WITHDREW	55	6.72%
TOTAL	818	100.00%



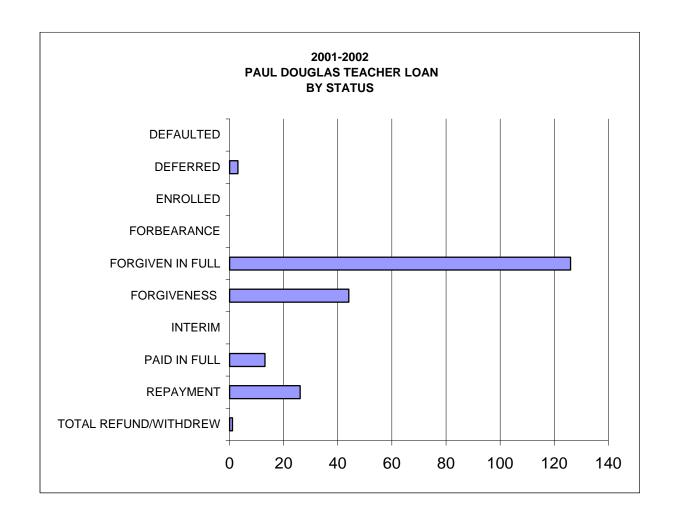
2001-2002 NURSING STUDENT STIPEND LOAN

	NUMBER OF	PERCENTAGE
STATUS OF RECIPIENTS	RECIPIENTS	OF RECIPIENTS
DEFAULTED	0	0.00%
DEFERRED	0	0.00%
ENROLLED	0	0.00%
FORBEARANCE	3	0.25%
FORGIVENESS	122	10.15%
FORGIVEN IN FULL	804	66.89%
INTERIM	0	0.00%
PAID IN FULL	61	5.07%
REPAYMENT	179	14.89%
TOTAL REFUND/WITHDREW	33	2.75%
TOTAL	1202	100.00%



2001-2002 PAUL DOUGLAS TEACHER LOAN

	NUMBER OF	PERCENTAGE
STATUS OF RECIPIENTS	RECIPIENTS	OF RECIPIENTS
DEFAULTED	0	0.00%
DEFERRED	3	1.41%
ENROLLED	0	0.00%
FORBEARANCE	0	0.00%
FORGIVENESS	44	20.66%
FORGIVEN IN FULL	126	59.15%
INTERIM	0	0.00%
PAID IN FULL	13	6.10%
REPAYMENT	26	12.21%
TOTAL REFUND/WITHDREW	1	0.47%
TOTAL	213	100.00%



2001-2002
TALENT INCENTIVE PROGRAM GRANT

COLLEGE OR UNIVERSITY	DOLLARS SPENT	NUMBER OF AWARDS	AVERAGE AWARD	PERCENTAGE OF DOLLARS SPENT
ALVERNO COLLEGE	\$172,216	132	\$1,305	3.15%
BELLIN COLLEGE	\$1,400	1	\$1,400	0.03%
BELLIN/ GREEN BAY	\$1,800	1	\$1,800	0.03%
BELOIT COLLEGE	\$10,285	7	\$1,469	0.19%
BLACKHAWK TECHNICAL COLLEGE	\$14,259	12	\$1,188	0.26%
CARDINAL STRITCH UNIVERSITY	\$26,017	21	\$1,239	0.48%
CARROLL COLLEGE	\$66,900	47	\$1,423	1.22%
CARTHAGE COLLEGE	\$32,700	22	\$1,486	0.60%
CHIPPEWA VALLEY TECHNICAL COLLEGE	\$96,973	81	\$1,197	1.77%
COLLEGE OF MENOMINEE NATION	\$23,800	20	\$1,190	0.44%
CONCORDIA UNIVERSITY	\$20,500	14	\$1,464	0.37%
EDGEWOOD COLLEGE	\$31,613	23	\$1,374	0.58%
FOX VALLEY TECHNICAL COLLEGE	\$21,750	16	\$1,359	0.40%
GATEWAY TECHNICAL COLLEGE	\$64,998	59	\$1,102	1.19%
INDIANHEAD TECHNICAL COLLEGE	\$106,401	89	\$1,196	1.95%
LAKELAND COLLEGE	\$51,884	41	\$1,265	0.95%
LAKESHORE TECHNICAL COLLEGE	\$70,359	56	\$1,256	1.29%
LAWRENCE UNIVERSITY	\$15,666	11	\$1,424	0.29%
LAC COURTE OREILLES	\$104,870	85	\$1,234	1.92%
MADISON AREA TECHNICAL COLLEGE	\$55,998	44	\$1,273	1.02%
MARANATHA COLLEGE	\$11,700	8	\$1,463	0.21%
MARIAN COLLEGE	\$64,708	48	\$1,348	1.18%
MARQUETTE UNIVERSITY	\$286,465	198	\$1,447	5.24%
MIDSTATE TECHNICAL COLLEGE	\$35,864	37	\$969	0.66%
MILWAUKEE AREA TECHNICAL COLLEGE	\$605,503	467	\$1,297	11.07%
MILWAUKEE INSTITUTE OF ART AND DESIGN	\$27,154	19	\$1,429	0.50%
MILWAUKEE SCHOOL OF ENGINEERING	\$39,602	28	\$1,429 \$1,414	0.72%
MORAINE PARK TECHNICAL COLLEGE	\$39,002	38	\$843	0.72%
MT MARY COLLEGE	\$43,136	37	\$1,166	0.79%
MT SENARIO COLLEGE	\$74,600	54	\$1,100	1.36%
NICOLET TECHNICAL COLLEGE	\$74,000 \$73,440	64	\$1,361 \$1,148	1.34%
NORTH CENTRAL TECHNICAL COLLEGE	\$28,045	24	\$1,148 \$1,169	0.51%
NORTHEAST TECHNICAL COLLEGE	\$35,312	31	\$1,109	0.65%
NORTHLAND COLLEGE	\$36,284	26	\$1,396	0.66%
RIPON COLLEGE	\$28,634	20	\$1,432	0.52%
ST NORBERT COLLEGE	\$85,700	58	\$1,432 \$1,478	1.57%
SILVER LAKE COLLEGE	\$36,200	27	\$1,341	0.66%
SOUTHWEST TECHNICAL COLLEGE	\$39,032	34	\$1,148	0.71%
UW COLLEGES	\$147,419			
UW EAU CLAIRE		128	\$1,152 \$1,212	2.70%
	\$299,384	228	\$1,313 \$1,100	5.47%
UW GREEN BAY	\$131,768 \$474,444	110	\$1,198 \$4,435	2.41%
UW LA CROSSE	\$171,441	151	\$1,135 \$4,224	3.14%
UW MADISON	\$362,712	272	\$1,334	6.63%
UW MILWAUKEE	\$509,074	413	\$1,233	9.31%
UW OSHKOSH	\$132,685 \$240,700	109	\$1,217 \$4,202	2.43%
UW PARKSIDE	\$240,762	173	\$1,392	4.40%
UW PLATTEVILLE	\$79,329	64	\$1,240	1.45%
UW RIVER FALLS	\$68,806	54	\$1,274	1.26%
UW STEVENS POINT	\$218,542	176	\$1,242	4.00%
UW STOUT	\$161,103	142	\$1,135	2.95%

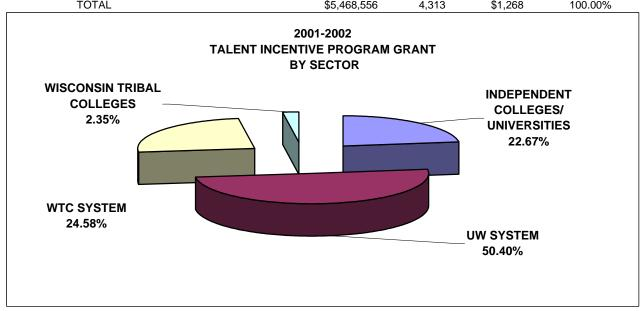
2000-2001 TALENT INCENTIVE PROGRAM GRANT

	DOLLARS	NUMBER	AVERAGE	PERCENTAGE OF
COLLEGE OR UNIVERSITY	SPENT	OF AWARDS	AWARD	DOLLARS SPENT
UW SUPERIOR	\$63,864	46	\$1,388	1.17%
UW WHITEWATER	\$169,258	122	\$1,387	3.10%
VITERBO COLLEGE	\$62,288	48	\$1,298	1.14%
WAUKESHA COUNTY TECHNICAL COLLEGE	\$14,902	16	\$931	0.27%
WESTERN WISCONSIN TECHNICAL COLLEGE	\$49,150	51	\$964	0.90%
WISCONSIN LUTHERAN COLLEGE	\$12,255	10	\$1,226	0.22%
TOTAL	\$5,468,556	4,313	\$1,268	100.00%

	DOLLARS	NUMBER	AVERAGE	PERCENTAGE OF
SECTOR	SPENT	OF AWARDS	AWARD	DOLLARS SPENT
INDEPENDENT COLLEGES/UNIVERSITIES	\$1,239,707	901	\$1,376	22.67%
UW SYSTEM	\$2,756,147	2,188	\$1,260	50.40%
WTC SYSTEM	\$1,344,032	1,119	\$1,201	24.58%
WISCONSIN TRIBAL COLLEGES	\$128,670	105	\$1,225	2.35%
TOTAL	\$5,468,556	4,313	\$1,268	100.00%

	DOLLARS	NUMBER	AVERAGE	PERCENTAGE OF
YEAR IN SCHOOL	SPENT	OF AWARDS	AWARD	DOLLARS SPENT
FRESHMEN	\$2,551,457	2,033	\$1,255	46.66%
SOPHOMORES	\$1,255,195	995	\$1,262	22.95%
JUNIORS	\$853,537	648	\$1,317	15.61%
SENIORS	\$620,155	481	\$1,289	11.34%
5th YEAR	\$188,212	156	\$1,206	3.44%
TOTAL	\$5,468,556	4,313	\$1,268	100.00%

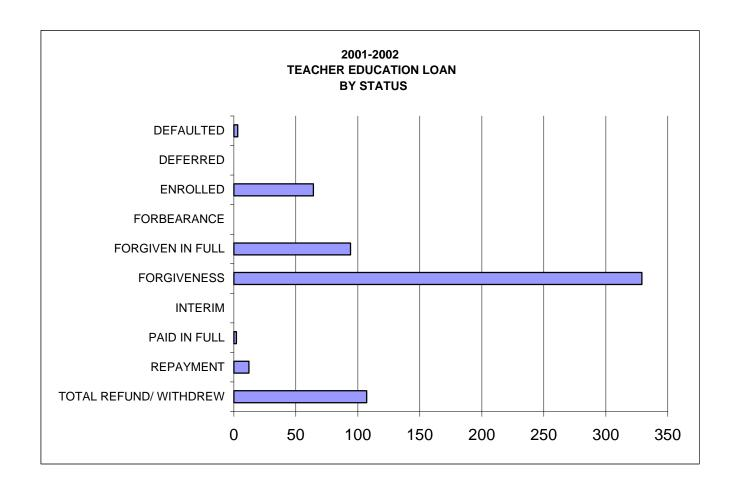
	DOLLARS	NUMBER	AVERAGE	PERCENTAGE OF
STATUS OF RECIPIENTS	SPENT	OF AWARDS	AWARD	DOLLARS SPENT
DEPENDENT	\$3,642,187	2,823	\$1,290	66.60%
INDEPENDENT, FAMILY	1,396,434	1,142	\$1,223	25.54%
SINGLE, INDEPENDENT	\$429,935	348	\$1,235	7.86%
TOTAL	\$5,468,556	4,313	\$1,268	100.00%



2001-2002 TEACHER EDUCATION LOAN

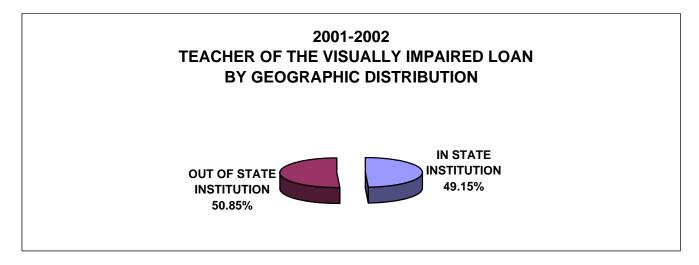
	DOLLARS	NUMBER	AVERAGE	PERCENTAGE OF
COLLEGE OR UNIVERSITY	SPENT	OF AWARDS	AWARD	DOLLARS SPENT
MILWAUKEE TEACHER EDUCATION CENTER	\$240,000	136	\$1,765	100%

STATUS OF RECIPIENTS STATUS	NUMBER OF RECIPIENTS	PERCENTAGE OF OF RECIPIENTS
DEFAULTED	3	0.49%
DEFERRED	0	0.00%
ENROLLED	64	10.47%
FORBEARANCE	0	0.00%
FORGIVENESS	329	53.85%
FORGIVEN IN FULL	94	15.38%
INTERIM	0	0.00%
PAID IN FULL	2	0.33%
REPAYMENT	12	1.96%
TOTAL REFUND/ WITHDREW	107	17.51%
TOTAL	611	100.00%



2001-2002 TEACHER OF THE VISUALLY IMPAIRED LOAN*

	DOLLARS	NUMBER	AVERAGE	PERCENTAGE OF
COLLEGE OR UNIVERSITY	SPENT	OF AWARDS	AWARD	DOLLARS SPENT
NORTHERN ILLINOIS UNIVERSITY	\$28,000.00	3	\$9,333	50.85%
SILVER LAKE COLLEGE	\$27,066.00	4	\$6,767	49.15%
TOTAL	\$55,066.00	7	\$7,867	100.00%
	DOLLARS	NUMBER	AVERAGE	PERCENTAGE OF
STATUS OF RECIPIENTS	SPENT	OF AWARDS	AWARD	DOLLARS SPENT
ENROLLED	\$55,066.00	7	\$7,867	100.00%
TOTAL	\$55,066.00	7	\$7,867	100.00%
	DOLLARS	NUMBER	AVERAGE	PERCENTAGE OF
DEPENDENCY STATUS	SPENT	OF AWARDS	AWARD	DOLLARS SPENT
DEPENDENT	\$10,000.00	1	\$10,000	18.16%
INDEPENDENT	\$45,066.00	6	\$7,511	81.84%
TOTALS	\$55,066.00	7	\$7,867	100.00%
	DOLLARS	NUMBER	AVERAGE	PERCENTAGE OF
GRADUATE/UNDERGRADUATE STUDENT	SPENT	OF AWARDS	AWARD	DOLLARS SPENT
GRADUATE STUDENT	\$45,066.00	6	\$7,511	81.84%
UNDERGRADUATE	\$10,000.00	1	\$10,000	18.16%
TOTALS	\$55,066.00	7	\$7,867	100.00%
	DOLLARS	NUMBER	AVERAGE	PERCENTAGE OF
GEOGRAPHIC DISTRIBUTION	SPENT	OF AWARDS	AWARD	DOLLARS SPENT
IN STATE INSTITUTION	\$27,066.00	4	\$6,767	49.15%
OUT OF STATE INSTITUTION	\$28,000.00	3	\$9,333	50.85%
TOTALS	\$55,066.00	7	\$7,867	100.00%

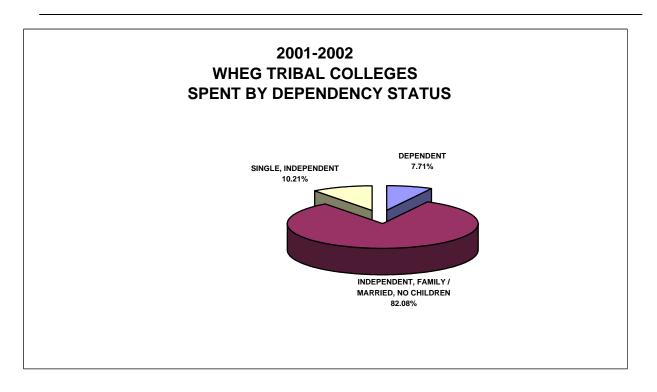


^{* 2000-01} was the first year of the Teacher of The Visually Impaired Loan.

2001-2002 WHEG TRIBAL COLLEGES*

	DOLLARS	NUMBER OF	AVERAGE	PERCENTAGE
WISCONSIN TRIBAL COLLEGES	SPENT	AWARDS	AWARD	OF DOLLARS SPENT
COLLEGE OF THE MENOMINEE NATION	\$192,346	135	\$1,425	48.11%
LAC COURTE OREILLES OJIBWA	\$207,430	155	\$1,338	51.89%
TOTAL	\$399,776	290	\$1,379	100.00%

	DOLLARS	NUMBER OF	AVERAGE	PERCENTAGE
YEAR IN SCHOOL	SPENT	AWARDS	AWARD	OF DOLLARS SPENT
FRESHMEN	\$232,097	170	\$1,365	58.06%
SOPHOMORES	\$146,186	104	\$1,406	36.57%
JUNIORS	\$19,693	15	\$1,313	4.93%
SENIORS	\$1,800	1	\$1,800	0.45%
TOTAL	\$399,776	290	\$1,379	100.00%



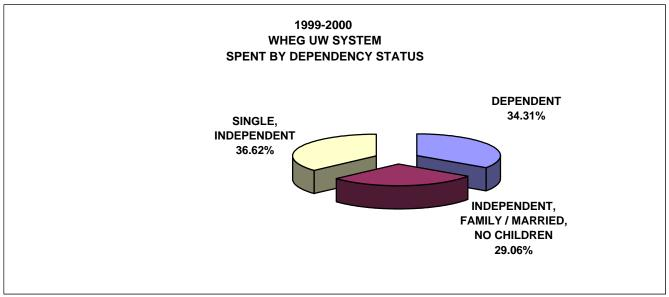
	DOLLARS	NUMBER OF	AVERAGE	PERCENTAGE
STATUS OF RECIPIENTS	SPENT	AWARDS	AWARD	OF DOLLARS SPENT
DEPENDENT	\$30,831	27	\$1,142	7.71%
INDEPENDENT, FAMILY / MARRIED, NO CHILDREN	\$328,119	226	\$1,452	82.08%
SINGLE, INDEPENDENT	\$40,826	37	\$1,103	10.21%
TOTAL	\$399,776	290	\$1,379	100.00%

^{* 1999-2000} was first year of Wisconsin Tribal WHEG.

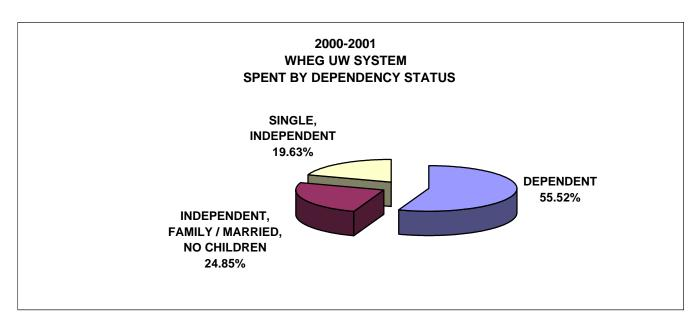
2001-2002 WHEG UNIVERSITY OF WISCONSIN SYSTEM

	DOLLARS	NUMBER OF	AVERAGE	PERCENTAGE
UNIVERSITY	SPENT	AWARDS	AWARD	OF DOLLARS SPENT
UW COLLEGES	\$2,151,612	2,145	\$1,003	11.10%
UW EAU CLAIRE	\$1,356,629	1,359	\$998	7.00%
UW GREEN BAY	\$810,288	839	\$966	4.18%
UW LA CROSSE	\$1,097,466	1,141	\$962	5.66%
UW MADISON	\$2,176,140	2,150	\$1,012	11.23%
UW MILWAUKEE	\$3,324,526	3,245	\$1,025	17.15%
UW OSHKOSH	\$1,385,670	1,383	\$1,002	7.15%
UW PARKSIDE	\$920,660	845	\$1,090	4.75%
UW PLATTEVILLE	\$964,385	979	\$985	4.98%
UW RIVER FALLS	\$583,939	563	\$1,037	3.01%
UW STEVENS POINT	\$1,539,355	1,506	\$1,022	7.94%
UW STOUT	\$1,262,597	1,212	\$1,042	6.51%
UW SUPERIOR	\$414,773	420	\$988	2.14%
UW WHITEWATER	\$1,392,103	1,362	\$1,022	7.18%
TOTAL	\$19,380,141	19,149	\$1,012	100%

	DOLLARS	NUMBER OF	AVERAGE	PERCENTAGE
YEAR IN SCHOOL	SPENT	AWARDS	AWARD	OF DOLLARS SPENT
FRESHMEN	\$5,806,776	5,840	\$994	29.96%
SOPHOMORES	\$4,211,923	4,120	\$1,022	21.73%
JUNIORS	\$3,992,905	3,821	\$1,045	20.60%
SENIORS	\$3,387,678	3,290	\$1,030	17.48%
5TH YEAR STUDENTS	\$1,980,859	2,078	\$953	10.22%
TOTAL	\$19,380,141	19,149	\$1,012	100.00%

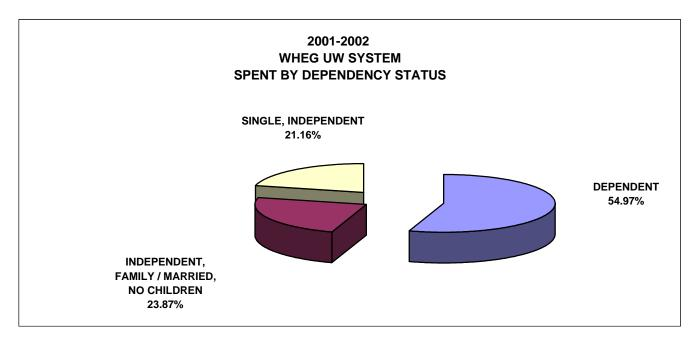


	DOLLARS	NUMBER OF	AVERAGE	PERCENTAGE
STATUS OF RECIPIENTS	SPENT	AWARDS	AWARD	OF DOLLARS SPENT
DEPENDENT	\$5,783,329	5,833	\$991	34.31%
INDEPENDENT, FAMILY / MARRIED, NO CHILDREN	\$4,898,401	4,698	\$1,043	29.06%
SINGLE, INDEPENDENT	\$6,172,342	6,138	\$1,006	36.62%
TOTAL	\$16,854,072	16,669	\$1,011	100.00%



	DOLLARS	NUMBER OF	AVERAGE	PERCENTAGE
STATUS OF RECIPIENTS	SPENT	AWARDS	AWARD	OF DOLLARS SPENT
DEPENDENT	\$11,470,612	10,042	\$1,142	55.52%
INDEPENDENT, FAMILY / MARRIED, NO CHILDREN	\$5,134,201	4,291	\$1,197	24.85%
SINGLE, INDEPENDENT	\$4,055,154	3,610	\$1,123	19.63%
TOTAL	\$20.659.967	17.943	\$1.151	100.00%

Note: 1999-00 and 2000-01 data was included for comparison purposes since 2000-01 was the first year of using a single formula for UW WHEG.



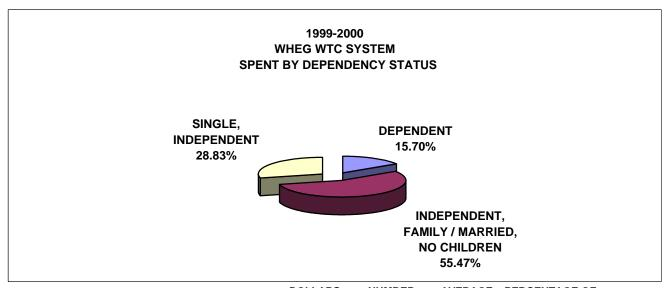
	DOLLARS	NUMBER OF	AVERAGE	PERCENTAGE
STATUS OF RECIPIENTS	SPENT	AWARDS	AWARD	OF DOLLARS SPENT
DEPENDENT	\$10,653,610	10,881	\$979	54.97%
INDEPENDENT, FAMILY / MARRIED, NO CHILDREN	\$4,626,259	4,225	\$1,095	23.87%
SINGLE, INDEPENDENT	\$4,100,272	4,043	\$1,014	21.16%
TOTAL	\$19,380,141	19,149	\$1,012	100.00%

Note: 2000-01 was the first year of using a single formula for UW WHEG.

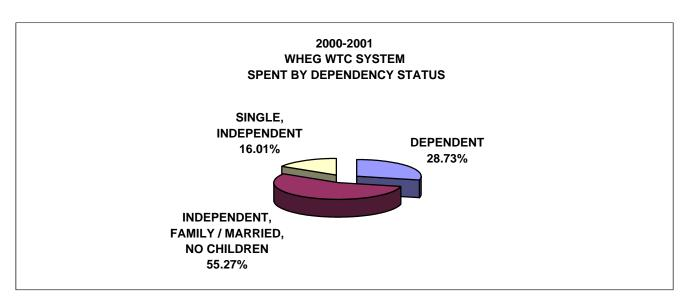
2001-2002 WHEG WISCONSIN TECHNICAL COLLEGE SYSTEM

COLLEGE	DOLLARS SPENT	NUMBER OF AWARDS	AVERAGE AWARD	PERCENTAGE OF DOLLARS SPENT
	_			
BLACKHAWK TECHNICAL COLLEGE	\$553,293	773	\$716	3.91%
CHIPPEWA VALLEY TECHNICAL COLLEGE	\$1,008,121	1,472	\$685	7.12%
FOX VALLEY TECHNICAL COLLEGE	\$713,386	1,121	\$636	5.04%
GATEWAY TECHNICAL COLLEGE	\$911,461	1,279	\$713	6.44%
INDIANHEAD TECHNICAL COLLEGE	\$834,314	1,155	\$722	5.89%
LAKESHORE TECHNICAL COLLEGE	\$356,839	539	\$662	2.52%
MADISON AREA TECHNICAL COLLEGE	\$1,308,774	1,899	\$689	9.24%
MIDSTATE TECHNICAL COLLEGE	\$608,023	888	\$685	4.29%
MILWAUKEE AREA TECHNICAL COLLEGE	\$3,761,860	5,287	\$712	26.57%
MORAINE PARK TECHNICAL COLLEGE	\$401,986	597	\$673	2.84%
NICOLET TECHNICAL COLLEGE	\$393,594	555	\$709	2.78%
NORTHCENTRAL TECHNICAL COLLEGE	\$569,530	814	\$700	4.02%
NORTHEAST WISCONSIN TECHNICAL	\$811,733	1,153	\$704	5.73%
SOUTHWEST TECHNICAL COLLEGE	\$499,087	684	\$730	3.53%
WAUKESHA COUNTY TECHNICAL COLLEGE	\$380,348	553	\$688	2.69%
WESTERN WISCONSIN TECHNICAL COLLEGE	\$1,045,515	1,477	\$708	7.38%
TOTAL	\$14,157,863	20,246	\$699	100.00%

	DOLLARS	NUMBER	AVERAGE	PERCENTAGE OF
YEAR IN SCHOOL	SPENT	OF AWARDS	AWARD	DOLLARS SPENT
FRESHMEN	\$9,225,666	13,310	\$693	65.16%
SOPHOMORES	\$3,774,522	5,226	\$722	26.66%
JUNIORS	\$840,312	1,202	\$699	5.94%
SENIORS	\$257,628	407	\$633	1.82%
5TH YEAR STUDENTS	\$59,735	101	\$591	0.42%
TOTAL	\$14,157,863	20,246	\$699	100.00%

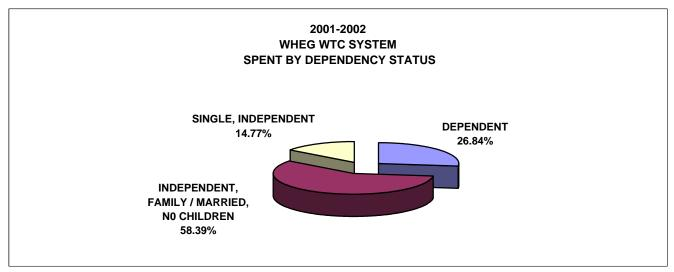


	DOLLARS	NUMBER	AVERAGE	PERCENTAGE OF
STATUS OF RECIPIENTS	SPENT	OF AWARDS	AWARD	DOLLARS SPENT
DEPENDENT	\$1,782,947	2,064	\$864	15.70%
INDEPENDENT, FAMILY / MARRIED, NO CHILDREN	\$6,298,363	8,316	\$757	55.47%
SINGLE, INDEPENDENT	\$3,273,320	4,793	\$683	28.83%
TOTAL	\$11,354,630	15,173	\$748	100.00%



	DOLLARS	NUMBER	AVERAGE	PERCENTAGE OF
STATUS OF RECIPIENTS	SPENT	OF AWARDS	AWARD	DOLLARS SPENT
DEPENDENT	\$4,010,399	5,935	\$676	28.73%
INDEPENDENT, FAMILY / MARRIED, NO CHILDREN	\$7,715,479	9,741	\$792	55.27%
SINGLE, INDEPENDENT	\$2,234,899	3,216	\$695	16.01%
TOTAL	\$13,960,777	18,892	\$739	100.00%

Note: 1999-00 AND 2000-01 data was included for comparison purposes since 2000-01 was the first year of using a single formula for WTC System WHEG.



	DOLLARS	NUMBER	AVERAGE	PERCENTAGE OF
STATUS OF RECIPIENTS	SPENT	OF AWARDS	AWARD	DOLLARS SPENT
DEPENDENT	\$3,799,930	5,969	\$637	26.84%
INDEPENDENT, FAMILY / MARRIED, NO CHILDREN	\$8,267,142	10,880	\$760	58.39%
SINGLE, INDEPENDENT	\$2,090,791	3,397	\$615	14.77%
TOTAL	\$14,157,863	20,246	\$699	100.00%

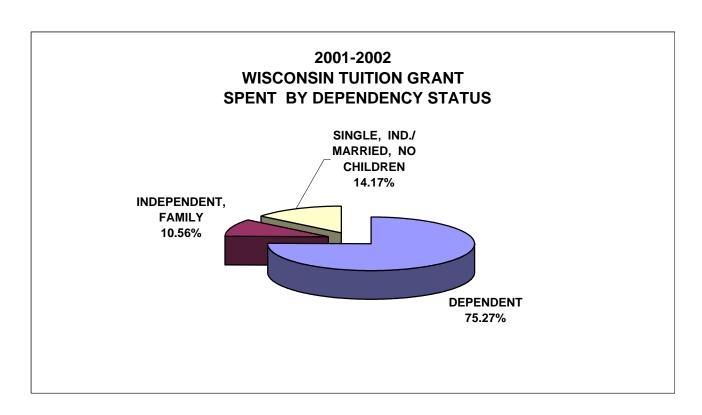
Note: 2000-01 was the first year using a single formula for WTC System WHEG.

2001-2002 WISCONSIN TUITION GRANT

	DOLLARS	NUMBER	AVERAGE	PERCENTAGE OF
COLLEGE OR UNIVERSITY	SPENT	OF AWARDS	AWARD	DOLLARS SPENT
ALVERNO COLLEGE	\$1,527,152.50	924	\$1,653	7.22%
BELLIN COLLEGE	\$70,313.00	41	\$1,715	0.33%
BELLIN GREEN BAY	\$38,314.68	19	\$2,017	0.18%
BELOIT COLLEGE	\$276,140.00	125	\$2,209	1.31%
CARDINAL STRITCH UNIVERSITY	\$921,711.00	633	\$1,456	4.36%
CARROLL COLLEGE	\$1,649,006.00	845	\$1,951	7.80%
CARTHAGE COLLEGE	\$852,208.00	441	\$1,932	4.03%
CONCORDIA UNIVERSITY	\$1,106,272.68	634	\$1,745	5.23%
EDGEWOOD COLLEGE	\$1,032,801.00	526	\$1,964	4.89%
FOX VALLEY AVIATION	\$13,657.00	7	\$1,951	0.06%
LAKELAND COLLEGE	\$899,506.00	596	\$1,509	4.25%
LAWRENCE UNIVERSITY	\$671,549.00	301	\$2,231	3.18%
MARANATHA COLLEGE	\$247,707.00	155	\$1,598	1.17%
MARIAN COLLEGE	\$1,112,618.00	561	\$1,983	5.26%
MARQUETTE UNIVERSITY	\$2,776,205.00	1,324	\$2,097	13.13%
MILWAUKEE INSTITUTE OF ART & DESIGN	\$549,440.00	271	\$2,027	2.60%
MILWAUKEE SCHOOL OF ENGINEERING	\$1,465,351.00	706	\$2,076	6.93%
MT MARY COLLEGE	\$551,327.00	312	\$1,767	2.61%
MT SENARIO COLLEGE	\$395,566.77	221	\$1,790	1.87%
NORTHLAND COLLEGE	\$353,609.00	175	\$2,021	1.67%
RIPON COLLEGE	\$819,655.85	371	\$2,209	3.88%
ST NORBERT COLLEGE	\$1,528,996.00	708	\$2,160	7.23%
SILVER LAKE COLLEGE	\$350,170.00	199	\$1,760	1.66%
VITERBO COLLEGE	\$1,389,753.00	728	\$1,909	6.57%
WISCONSIN LUTHERAN COLLEGE	\$542,818	266	\$2,041	2.57%
TOTAL	\$21,141,847	11,089	\$1,907	100.00%

	DOLLARS	NUMBER	AVERAGE	PERCENTAGE OF
YEAR IN SCHOOL	SPENT	OF AWARDS	AWARD	DOLLARS SPENT
FRESHMEN	\$6,214,243	3,361	\$1,849	29.39%
SOPHOMORES	\$5,284,768	2,691	\$1,964	25.00%
JUNIORS	\$5,218,859	2,676	\$1,950	24.68%
SENIORS	\$3,615,435	1,873	\$1,930	17.10%
5TH YEAR STUDENTS	\$808,542	488	\$1,657	3.82%
TOTAL	\$21 141 847	11 089	\$1 907	100.00%

2001-2002 WISCONSIN TUITION GRANT



	DOLLARS	NUMBER	AVERAGE	PERCENTAGE OF
STATUS OF RECIPIENTS	SPENT	OF AWARDS	AWARD	DOLLARS SPENT
DEPENDENT	\$15,913,216	7,661	\$2,077	75.27%
INDEPENDENT, FAMILY	\$2,232,828	1,590	\$1,404	10.56%
SINGLE, IND./ MARRIED, NO CHILDREN	\$2,995,803	1,838	\$1,630	14.17%
TOTAL	\$21,141,847	11,089	\$1,907	100.00%